

PARK DISTRICT OF OAK PARK

Regular Park Board Meeting Hedges Administrative Center 218 Madison St., Oak Park, Illinois 60302 Thursday, July 16, 2020, 7:30pm

Due to the physical distancing standards required under Governor Pritzker's order and guidance, seating in the Board Room will be very limited for this meeting. You are encouraged to listen to the meeting by calling 425-436-6346; access code is 135606.

Masks must be worn at all times during the meeting and when inside the Administration Building.

AGENDA

- I. Call to Order/Roll Call
- II. Approval of Agenda
- III. Visitor/Public Comment

Each person is limited to three minutes. The Board may set a limit on the total amount of time allocated to public comments.

- IV. Consent Agenda
 - A. Approval of Cash and Investment Summary*
 - **B.** Approval of Warrants and Bills*
 - C. Approval of Minutes*
 - **D.** Approval of updated MOU with Community Mental Health Board of Oak Park Township*
- V. Staff Reports
 - A. Executive Director's Report*
 - **B.** Updates and Information*
 - C. Revenue/Expense Status Reports*
- VI. Old Business
 - **A.** Recreation and Facility Program Committee None
 - **B.** Parks and Planning Committee Commissioner Wick
 - 1. CIP Update/Park Projects for 2021-2025*
 - C. Administration and Finance Committee Commissioner Porreca
 - 1. 2020-2022 Youth Interventionist Agreement*
- VII. New Business
 - 1. Quarterly Performance Measures Review**
 - 2. Resolution 2020-7-01, Park and Recreation Professionals Day*

VIII. Commissioners' Comments

Commissioner Wollmuth Commissioner Porreca Commissioner Worley-Hood Commissioner Wick President Lentz

IX. Closed Session

X. Adjourn Meeting

The Park District of Oak Park welcomes the opportunity to assist residents and visitors with disabilities. If you need special accommodations for this meeting, please call (708) 725-2000 or via email at Karen.Gruszka@pdop.org.

^{*}Indicates information attached

^{**}Indicates information/or additional information to be provided at or prior to the meeting



Agenda Comments

Thursday, July 16, 2020

I. Roll Call

II. Approval of Agenda (Voice Vote)

No additions to the Agenda are anticipated at this time.

III. Visitor/Public Comment

IV. Consent Agenda (Roll Call Vote) – Commissioner Porreca

Commissioner Porreca – Motion of the Board for approval of the Consent Agenda, which includes the Cash and Investment Summary and Warrants and Bills for the month of June 2020; approval of minutes from the Committee of the Whole Meeting, June 4, 2020, and the Regular Board Meeting, June 18, 2020, and approval of updated MOU with Community Mental Health Board of Oak Park Township.

V. Staff Reports

- A. Executive Director's Report*
- **B.** Updates and Information*
- C. Revenue/Expense Status Report*

VI. Old Business

A. Recreation and Facility Program Committee: None

B. Parks and Planning/Facility Maintenance Committee: Commissioner Wick

1. CIP 2021-2025*

(Roll Call Vote)

<u>Commissioner Wick:</u> I move that the Park Board Commissioners approve the 2021-2025 Capital Improvements Plan.

C. Administration and Finance Committee: Commissioner Porreca

1. 2020-2022 Youth Interventionist Agreement*

(Roll Call Vote)

<u>Commissioner Porreca</u>: I move that the Park Board of Commissioners approve the 2020-2022 Youth Interventionist Agreement.

VII. New Business

- 1. Quarterly Measurement Report**
- Resolution 2020-07-01, Park and Recreation Professionals Day* (Roll Call Vote)

<u>Commissioner Worley-Hood</u>: I move that the Park Board of Commissioners approve Resolution 2020-07-01 for Park and Recreation Professionals Day.

VIII. Commissioners' Comments

Commissioner Wollmuth
Commissioner Porreca
Commissioner Worley-Hood
Commissioner Wick
President Lentz

IX. Closed Session

X. Adjourn Meeting



CASH AND INVESTMENT SUMMARY- June 2020

- -	Byline	IPDLAF	CD's	PMA - iPRIME	IMET	Jun-20 TOTAL	May-20 TOTAL
General Fund							
10 - Corporate	5,502,074	9,020	(1,056,300)	7,609,269	(10,600,717)	1,463,346	1,756,184
Special Revenue Funds							
15 - IMRF	(1,159,049)	1,603	-	-	1,539,084	381,638	400,041
16 - Liability	(870,799)	8,965	-	-	1,291,622	429,788	449,493
17 - Audit	(71,965)	237	-	-	82,455	10,728	12,728
20 - Recreation	187,155	4,979	800,000	(67,481)	5,003,684	5,928,337	6,341,358
21 - Museum	(235,476)	1,220	-	133,871	282,689	182,304	182,995
22 - Special Recreation	(1,777,461)	17,121	-	-	2,020,374	260,035	260,035
25 - Special Facilities	(383,570)	3,288	-	1,040,000	593,203	1,252,920	1,293,977
85 - Cheney Mansion	200,643	462	-	-	52,326	253,432	258,578
Capital Funds							
70 - Capital Projects	(824,660)	78,051	500,000	(305,000)	2,336,613	1,785,004	2,084,763
70 - 2011 Bond	-	-	-	-	-	-	-
70 - 2012 Bond	-	-	-	-	-	-	-
70 - 2013 Bond	-	-	-	-	-	-	-
Total Cash Available to District	566,893	124,945	243,700	8,410,659	2,601,335	11,947,532	13,040,151
Distribution %:	4.74%	1.05%	2.04%	70.40%	21.77%	100.00%	100.00%
Other Funds							
50 - Health Insurance Fund	332,481	345	-	-	350,799	683,626	675,604
x - Memorial Trust	17,408	-	-	-	118,301	135,708	135,670
xx - Working Cash	207,870	-	-	-	-	207,870	207,870
Total Cash Across All Funds	1,124,652	125,290	243,700	8,410,659	3,070,435	12,974,736	14,059,295

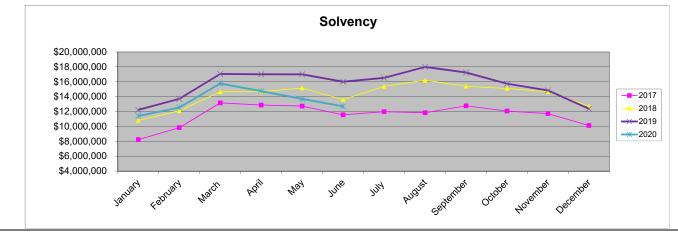


Park District of Oak Park Cash Status Report As of June 30, 2020

Byline Bank	0.15%	\$ 958,316
iPrime Liquid Money Market	1.77%	\$ 8,410,659
Illinois Metropolitan Investment Fund	1.39%	\$ 2,952,840 *
Illinois Park District Liquid Asset Fund Account	0.73%	\$ 125,289
		\$ 12,447,104
Operating Investment Accounts		
SonaBank	2.49% due 07/13/20	\$ 243,700
	Working Solvency	\$ 12,690,804
	2019 Solvency	\$ 16,008,032
2013 Bond Accounts		
Illinois Metropolitan Investment Fund 2013 Bond	0.96%	\$ 59,908 **
	2013 Bond Solvency	\$ 59,908

^{*}Includes \$116,909.68 of non-spendable funds, 9/30/14 Value \$263,521.79 **Includes \$59,908.34 of non-spendable funds, 9/30/14 Value \$135,037.16

Total Solver	псу								
		2017		2018		2019		2020	
January	\$	8,222,701	January	\$ 10,807,839	January	\$ 12,224,500	January	\$ 11,399,872	
February	\$	9,835,012	February	\$ 12,096,547	February	\$ 13,705,194	February	\$ 12,533,042	
March	\$	13,158,403	March	\$ 14,639,398	March	\$ 17,043,761	March	\$ 15,767,357	*amended
April	\$	12,871,778	April	\$ 14,673,906	April	\$ 17,003,585	April	\$ 14,739,680	
May	\$	12,722,619	May	\$ 15,142,968	May	\$ 16,993,252	May	\$ 13,693,866	
June	\$	11,558,746	June	\$ 13,586,366	June	\$ 16,008,032	June	\$ 12,690,804	
July	\$	11,974,154	July	\$ 15,372,712	July	\$ 16,522,568	July		
August	\$	11,839,784	August	\$ 16,194,723	August	\$ 17,991,724	August		
September	\$	12,775,498	September	\$ 15,392,249	September	\$ 17,245,774	September		
October	\$	12,059,760	October	\$ 15,094,766	October	\$ 15,741,907	October		
November	\$	11,719,974	November	\$ 14,662,671	November	\$ 14,835,809	November		
December	\$	10,116,988	December	\$ 12,708,567	December	\$ 12,371,649	December		



Park District of Oak Park Voucher List for the Month of June Presented to the Board of Commissioners At their Meeting on July 16, 2020

FY 2020 AP ACCOUNT DISTRIBUTION BY ACCOUNT OPEN & PAID VOUCHERS CHECK DATES 06/01/2020 TO 06/30/2020 PAY DATES 06/01/2020 TO 06/30/2020

BOTH ACCRUA	CHECK DATES 06/01/2020 TO 06/30/2020 ALS AND NON ACCRUALS	PAY DATES	06/01/2020 7		0 TO 2147483647
VOUCHER	LESTINE NON MECKETIES	PO	CHECK	PAY DATE/	0 10 2117 103017
NUMBER	VENDOR	<u>NUMBER</u>	NUMBER	CHECK DATE	<u>AMOUNT</u>
10 CORPORAT	ΓE FUND				
10-00-14-00040	ACCOUNTS RECEIVABLE				
39239	HUNTINGBK HUNTINGTON BANK		508854	06/23/2020	24.99
					24.99
10-00-21-20109	IMRF WITHHOLDING				
39048	IMRF ILL MUNICIPAL RETIREMENT FUND		26941	06/12/2020	49,061.32
					49,061.32
	HEALTH INSURANCE SECTION 125				
39232	PDRMA PDRMA		26988	06/19/2020	11,396.18
					11,396.18
	UNION DUES				
39262	SEIU SEIU LOCAL 73		24569	06/26/2020	396.56
					396.56
10-00-21-20117	AFLAC SECTION 125				
39082	AFLAC AFLAC ATTN: REMITTANCE PROCES		26908	06/12/2020	252.66
39082	AFLAC AFLAC ATTN: REMITTANCE PROCES		26908	06/12/2020	252.66
39082	AFLAC AFLAC ATTN: REMITTANCE PROCES	SI	26908	06/12/2020	252.66
					757.98
10-00-21-20118					
39082	AFLAC AFLAC ATTN: REMITTANCE PROCES		26908	06/12/2020	79.78
39082	AFLAC AFLAC ATTN: REMITTANCE PROCES		26908	06/12/2020	79.78
39082	AFLAC AFLAC ATTN: REMITTANCE PROCES	SI	26908	06/12/2020	79.78
					239.34
10-00-21-20119					
39261	NCPERS NCPERS GROUP LIFE INSURANCE		24561	06/26/2020	28.00
					28.00
	ICMA WITHHELD				
39084	ICMA ICMA RETIREMENT TRUST		26939	06/12/2020	1,207.92
39260	ICMA ICMA RETIREMENT TRUST		24559	06/26/2020	1,200.12
					2,408.04
	ICMA ROTH IRA WITHHELD				
	ICMA ICMA RETIREMENT TRUST		26939	06/12/2020	183.31
39260	ICMA ICMA RETIREMENT TRUST		24559	06/26/2020	183.31
					366.62
	BRIGHT START PROGRAM				
39083	BRIGHT START COLLEGE SAVIN		26911	06/12/2020	100.00
39259	BRIGHTSTA BRIGHT START COLLEGE SAVIN	l G	24552	06/26/2020	100.00
					200.00
	LEGAL COUNSEL		•	0.5/0.7/0.00	• 0.50.00
39001	ELROD ELROD FRIEDMAN LLP		26890	06/05/2020	3,060.00
39002	ELROD ELROD FRIEDMAN LLP		26890	06/05/2020	1,939.50
10.00 50.000	OFFICE FOLUM (EVE SERVICE				4,999.50
	OFFICE EQUIPMENT SERVICE	.	£000 5 5	0.6/22/2020	220.60
39163	PITNEY PITNEY BOWES GLOBAL FINANCIAL	Li	508872	06/23/2020	238.68
10.00	COLON TELES (IT) SERVICE				238.68
	COMPUTER (IT) SERVICE	20200122	26006	0.6/0.5/2020	0.020.00
38988	NOVEN NOVENTECH, INC	20200423	26896	06/05/2020	8,930.00

phughes ap122r04 07/07/2020 9:41:46AM

Page 1 of 12

FY 2020 AP ACCOUNT DISTRIBUTION BY ACCOUNT OPEN & PAID VOUCHERS CHECK DATES 06/01/2020 TO 06/30/2020 PAY DATES 06/01/2020 TO 06/30/2020

Bollineener	ALS AND NON ACCRUALS			CHECK RUN	0 TO 21474836
VOUCHER <u>NUMBER</u>	VENDOR	PO <u>NUMBER</u>	CHECK <u>NUMBER</u>	PAY DATE/ CHECK DATE	<u>AMOUNT</u>
10-00-52-00204	COMPUTER (IT) SERVICE				
39014	AMILIA AMILIA		26885	06/05/2020	6,097.19
39064	NOVEN NOVENTECH, INC		26960	06/12/2020	3,162.50
39097	ADOBE ADOBE SYSTEMS, INC		508836	06/23/2020	461.05
39106	AMERIEAG AMERICAN EAGLE.COM		508839	06/23/2020	500.00
39115	ARCHIVE ARCHIVE SOCIAL, INC.		508841	06/23/2020	199.00
39116	BASECAMP BASECAMP-37 SIGNALS LTD		508842	06/23/2020	29.00
39144	IDASH IDASHBOARDS IVIZ GROUP		508855	06/23/2020	3,823.15
39160	ONSTRAT ON STRATEGY		508869	06/23/2020	300.00
39211	VERI VERIZON WIRELESS		508894	06/23/2020	648.29
39221	AMERIEAG AMERICAN EAGLE.COM	20200436	26976	06/19/2020	1,350.00
39254	NOVEN NOVENTECH, INC	20200430	24565	06/26/2020	991.12
39234	NOVEN NOVENTECH, INC		24303	00/20/2020	26,491.30
0-00-52-00208	COPYING AND PRINTING- INTERNAL				20,491.30
39247	DELAGE DE LAGE LANDEN PUBLIC FINANCI	3	24553	06/26/2020	3,763.45
					3,763.45
0-00-52-00210	POSTAGE AND DELIVERY				
39042	ELDENM MICHAEL ELDEN		26933	06/12/2020	18.20
39070	PIT PURCHASE POWER PITNEY BOWES		26965	06/12/2020	666.87
39210	USPS USPS-POSTMASTER		508893	06/23/2020	65.90
					750.97
0-00-52-00299	CONTRACTUAL SERVICES - OTHER				
39043	FLEX FLEXIBLE BENEFIT SERVICE CORP.		26935	06/12/2020	145.00
39069	PAYCOM PAYCOM PAYROLL, LLC		26963	06/12/2020	2,946.97
39076	TIAABANK TIAABANK		26971	06/12/2020	1,555.09
39233	PICKENS PICKENS-KANE BUSINESS SERVICE	5	26989	06/19/2020	85.00
39255	PAYCOM PAYCOM PAYROLL, LLC		24566	06/26/2020	1,715.79
39264	GOVTEMPS GOVTEMPS USA, LLC		24557	06/26/2020	2,121.00
39265	GOVTEMPS GOVTEMPS USA, LLC		24557	06/26/2020	1,680.00
	,				10,248.85
0-00-52-00650	BANK SERVICE CHARGE				,
39143	HUNTINGBK HUNTINGTON BANK		508854	06/23/2020	25.00
39165	PLUNG PLUG N PAY		508874	06/23/2020	15.00
39166	PLUNG PLUG N PAY		508874	06/23/2020	15.00
					55.00
	OFFICE EXPENSE				
39137	GARVEY'S GARVEY'S OFFICE PRODUCTS		508851	06/23/2020	69.77
10 00 53 00300	SUPPLIES - OTHER				69.77
39138	GARVEY'S GARVEY'S OFFICE PRODUCTS		508851	06/23/2020	90.01
39136	GARVET'S GARVET'S OFFICET RODUCTS		300031	00/23/2020	90.01
0-00-56-00605	CONFERENCE AND TRAINING				90.01
39105	AMERAIR AMERICAN AIRLINES			06/23/2020	-519.39
-					-519.39
10-00-56-00620	ADMINISTRATIVE EXPENSE				
20210	ZOOM ZOOM VIDEO COMMUNICATIONS INC		508896	06/23/2020	74.95
39218	ZOOM ZOOM VIDEO COMMONICATIONS INC	•	300070	00/25/2020	74.95

phughes ap122r04

07/07/2020 9:41:46AM

FY 2020 AP ACCOUNT DISTRIBUTION BY ACCOUNT OPEN & PAID VOUCHERS CHECK DATES 06/01/2020 TO 06/30/2020 PAY DATES 06/01/2020 TO 06/30/2020

DOTU ACCDI	CHECK DATES 06/01/2020 TO 06/30/2020	PAY DATES	S 06/01/2020 T		0 TO 2147492645
	JALS AND NON ACCRUALS				0 TO 2147483647
VOUCHER <u>NUMBER</u>	<u>VENDOR</u>	PO <u>NUMBER</u>	CHECK NUMBER	PAY DATE/ CHECK DATE	<u>AMOUNT</u>
10-00-56-0065	55 RECRUITMENT				
39146	INDEED INDEED.COM		508856	06/23/2020	40.91
10.00.50.000	O TELECOLO CINICATIONS				40.91
39214	O TELECOMMUNICATIONS VERI VERIZON WIRELESS		508894	06/23/2020	2,352.28
39214	VERI VERIZON WIRELESS		300094	00/23/2020	2,352.28
10-35-52-0026	0 PROPERTY REPAIR				2,332.28
38993	YMI THE YMI GROUP, INC.		26904	06/05/2020	460.00
39080	YMI THE YMI GROUP, INC.		26974	06/12/2020	747.50
39081	YMI THE YMI GROUP, INC.		26974	06/12/2020	287.50
37001	THE THE TWI GROOT, INC.		20771		1,495.00
10-35-52-0029	9 CONTRACTUAL SERVICES - OTHER				1,493.00
39114	RENTOKIL ANDERSON PEST SOLUTIONS		508840	06/23/2020	128.00
39216	RENTOKIL ANDERSON PEST SOLUTIONS		508840	06/23/2020	128.00
37210	RENTORIE ANDERSON LEST SOLOTIONS		300040	00/23/2020	256.00
10-35-53-0033	0 ANIMAL CARE				230.00
39101	AMAZ AMAZON.COM		508838	06/23/2020	-69.64
39192	FEED THE FEED STORE		508890	06/23/2020	89.94
					20.30
10-35-53-0034	0 SUPPLIES-HORTICULTURAL CONTROL				
39121	CARHOR CARLIN HORTICULTURAL		508845	06/23/2020	1,479.82
39150	KOPPERT KOPPERT BIOLOGICAL SYSTEMS, I	1	508859	06/23/2020	256.29
					1,736.11
10-35-53-1110	0 GIFT SHOP				
39117	BFG BFG SUPPLY CO., LLC			06/23/2020	-106.92
					-106.92
10-35-58-0081	0 NATURAL GAS				
38987	CNE CONSTELLATION NEWENERGY - GAS D		26886	06/05/2020	1,052.36
39226	CNE CONSTELLATION NEWENERGY - GAS D	Γ	26982	06/19/2020	1,190.56
39226	CNE CONSTELLATION NEWENERGY - GAS D	Γ	26982	06/19/2020	708.74
39251	NICOR NICOR GAS		24562	06/26/2020	695.42
					3,647.08
	0 PROPERTY REPAIR				
38991	STEFL TIM STEFL INC.		26901	06/05/2020	1,250.00
38994	YMI THE YMI GROUP, INC.		26904	06/05/2020	2,597.05
38996	YMI THE YMI GROUP, INC.		26904	06/05/2020	1,346.47
39000	JOHNSONFL JOHNSON FLOOR COMPANY, IN	C	26894	06/05/2020	6,873.00
39005	ALADEC ALARM DETECTION SYSTEMS, INC		26884	06/05/2020	1,258.75
39020	ANDERELEV ANDERSON ELEVATOR CO.		26910	06/12/2020	165.00
39022	CHICFLY CHICAGO FLYHOUSE, INC.		26913	06/12/2020	4,000.00
39098	ALADEC ALARM DETECTION SYSTEMS, INC		508837	06/23/2020	180.00
39099	ALADEC ALARM DETECTION SYSTEMS, INC		508837	06/23/2020	180.00
39257	SYSCAB SYSTEMS & CABLING SOLUTIONS,	Π	24570	06/26/2020	3,610.00
					21,460.27
	0 LANDSCAPING SERVICE				
38997	MIDGROU MIDWEST GROUNDCOVERS LLC		26895	06/05/2020	2,544.58
38998	MIDGROU MIDWEST GROUNDCOVERS LLC		26895	06/05/2020	58.94
39050	INNOLAND INNOVATION LANDSCAPE, INC.		26942	06/12/2020	10,719.70

phughes ap122r04 9:41:46AM Page 3 of 12

FY 2020 AP ACCOUNT DISTRIBUTION BY ACCOUNT OPEN & PAID VOUCHERS

BOTH ACCRU	CHECK DATES 06/01/2020 TO 06/30/2020 ALS AND NON ACCRUALS	PAY DATES	06/01/2020		0 TO 2147483647
VOUCHER	RESTRIB NOT TRECKETIES	PO	CHECK	PAY DATE/	0 10 2117 103017
NUMBER	<u>VENDOR</u>	NUMBER	NUMBER	CHECK DATE	<u>AMOUNT</u>
10-50-52-00270	LANDSCAPING SERVICE				
39096	ACORN ACORN FARMS INC		508835	06/23/2020	2,771.00
39159	OLEARYS O'LEARY'S CONTRACTORS EQUIP	M	508868	06/23/2020	155.00
39228	GRAF GRAF TREE CARE, INC		26984	06/19/2020	5,040.00
2,220	oran Tree orane, ave		_0,0.		21,289.22
10-50-52-00280	SCAVENGER SERVICE				21,207.22
39077	WASTE WASTE MANAGEMENT CO.		26972	06/12/2020	1,263.37
39078	WASTE WASTE MANAGEMENT CO.		26972	06/12/2020	150.27
39136	FLOOD FLOOD BROTHERS DISPOSAL & REC	CY	508850	06/23/2020	84.50
					1,498.14
10-50-52-00286	SPORTS FIELD IMPROVEMENTS				,
39015	ADVANTURF ADVANCED TURF SOLUTIONS		26906	06/12/2020	1,954.00
39139	GRAINGER GRAINGER, INC.			06/23/2020	38.24
39149	JWTURF J.W. TURF INC		508858	06/23/2020	337.16
39169	REIN REINDERS, INC		508876	06/23/2020	202.45
39193	HOME HOME DEPOT		508853	06/23/2020	145.13
39194	HOME HOME DEPOT		508853	06/23/2020	153.57
39223	BALL BALL SEED COMPANY		26978	06/19/2020	3,000.00
					5,830.55
10-50-52-00415	EQUIPMENT - RENTAL				
39147	JACKS JACK'S RENTAL INC.		508857	06/23/2020	76.70
					76.70
10-50-53-00301					
39107	AMAZ AMAZON.COM		508838	06/23/2020	34.29
39256	POIRIER ROBERT POIRIER		24567	06/26/2020	120.00
					154.29
	SUPPLIES-PARKS		• • • • • •	0.5/4.0/0.00	• 0 . 60
39065	NUTOYS NUTOYS LEISURE PRODUCTS		26961	06/12/2020	29.69
39100	LEONARD AM LEONARD		508860	06/23/2020	603.66
39141	HOME HOME DEPOT		508853	06/23/2020 06/23/2020	34.42
39142	HOME HOME DEPOT LOWES LOWES		508853		38.88
39151	LOWES LOWES LOWES LOWES		508861	06/23/2020 06/23/2020	25.30 75.74
39152 39153	LOWES LOWES LOWES LOWES		508861 508861	06/23/2020	75.74 236.94
39173	SCHAU SCHAUER'S HARDWARE		508881	06/23/2020	15.54
39173	SCHAU SCHAUER'S HARDWARE		508881	06/23/2020	41.40
39175	SCHAU SCHAUER'S HARDWARE		508881	06/23/2020	124.44
39179	SHERWIN SHERWIN-WILLIAMS CO.		508883	06/23/2020	128.64
39196	HOME HOME DEPOT		508853	06/23/2020	655.56
39197	HOME HOME DEPOT		508853	06/23/2020	-17.91
39215	STAINS WORLD OF STAINS		508887	06/23/2020	488.76
39223	BALL BALL SEED COMPANY		26978	06/19/2020	1,090.79
39227	FOSSIL FOSSIL INDUSTRIES INC	20200402	26983	06/19/2020	388.00
					3,959.85
10-50-53-00313	SUPPLIES - BUILDING MATERIALS				,
38999	RGSTONE RG STONE COUNTERTOPS, INC.		26899	06/05/2020	2,700.00
39095	ABSUPPLYN AB SUPPLY NET		508834	06/23/2020	295.17
39140	GRAINGER GRAINGER, INC.			06/23/2020	-153.96

phughes ap122r04 07/07/2020

9:41:46AM

Page 4 of 12

FY 2020	AP ACCOUNT DISTRIBUTION BY ACC CHECK DATES 06/01/2020 TO 06/30/2020				
BOTH ACCRUA	ALS AND NON ACCRUALS		00.01.2020 1		0 TO 2147483647
VOUCHER <u>NUMBER</u>	<u>VENDOR</u>	PO <u>NUMBER</u>	CHECK NUMBER	PAY DATE/ CHECK DATE	<u>AMOUNT</u>
10-50-53-00313	SUPPLIES - BUILDING MATERIALS				
39156	MENARDS MENARD'S		508864	06/23/2020	89.99
39164	PELICAN PELICAN WIRELESS		508871	06/23/2020	15.00
39170	RESTROOMD RESTROOM DIRECT		508877	06/23/2020	196.50
39180	SHERWIN SHERWIN-WILLIAMS CO.		508883	06/23/2020	16.68
39181	SHERWIN SHERWIN-WILLIAMS CO.		508883	06/23/2020	22.56
39182	SHERWIN SHERWIN-WILLIAMS CO.		508883	06/23/2020	290.90
39183	SHERWIN SHERWIN-WILLIAMS CO.		508883	06/23/2020	727.25
39184	SHERWIN SHERWIN-WILLIAMS CO.		508883	06/23/2020	60.72
39188	SOUTH SOUTH SIDE CONTROL SUPPLY CO.		508885	06/23/2020	172.00
39201	HOME HOME DEPOT		508853	06/23/2020	36.05
39202	HOME HOME DEPOT		508853	06/23/2020	40.96
39203	HOME HOME DEPOT		508853	06/23/2020	-53.85
39204	HOME HOME DEPOT		508853	06/23/2020	377.93
39234	PPG PPG ARCHITECTURAL FINISHES INC.		26990	06/19/2020	203.96
39244	ACEVEDO NELSON ACEVEDO		24550	06/26/2020	28.14
39250	GRAINGER GRAINGER, INC.		24558	06/26/2020	112.32
	•				5,178.32
10-50-53-00410	EQUIPMENT				
39172	RUSSO RUSSO POWER EQUIPMENT		508880	06/23/2020	25.99
39208	ULINE ULINE INC		508892	06/23/2020	1,614.25
					1,640.24
10-50-58-00800	ELECTRICITY				
39025	COMED COMED		26916	06/12/2020	113.32
39026	COMED COMED		26917	06/12/2020	918.27
39027	COMED COMED		26924	06/12/2020	572.46
39028	COMED COMED		26925	06/12/2020	87.33
39029	COMED COMED		26926	06/12/2020	36.04
39030	COMED COMED		26927	06/12/2020	84.90
39031	COMED COMED		26928	06/12/2020	30.82
39032	COMED COMED		26929	06/12/2020	143.55
39033	COMED COMED		26930	06/12/2020	97.20
39038	COMED COMED		26921	06/12/2020	123.92
39039	COMED COMED		26922	06/12/2020	77.93
39039	COMED COMED		26922	06/12/2020	113.32
39040	COMED COMED		26923	06/12/2020	3,059.89
39046	HUDSON HUDSON ENERGY - IL		26938	06/12/2020	182.53
					5,641.48
	NATURAL GAS				
39052	NICOR NICOR GAS		26948	06/12/2020	77.80
39053	NICOR NICOR GAS		26949	06/12/2020	207.41
39054	NICOR NICOR GAS		26953	06/12/2020	332.15
39055	NICOR NICOR GAS		26954	06/12/2020	57.60
39056	NICOR NICOR GAS		26955	06/12/2020	83.50
39059	NICOR NICOR GAS		26958	06/12/2020	188.01
39060	NICOR NICOR GAS		26959	06/12/2020	219.10
20062	NICOD NICOD CAC		26052	06/12/2020	70.77

phughes ap122r04

39063

39231

NICOR NICOR GAS

NICOR NICOR GAS

07/07/2020

9:41:46AM

26952

26987

06/12/2020

06/19/2020

79.77 469.44

FY 2020 AP ACCOUNT DISTRIBUTION BY ACCOUNT OPEN & PAID VOUCHERS

CHECK DATES 06/01/2020 TO 06/30/2020 PAY DATES 06/01/2020 TO 06/30/2020

	CHECK DATES 06/01/2020 TO 06/30/2020 PA	Y DATES	06/01/2020		
BOTH ACCRU	ALS AND NON ACCRUALS			CHECK RUN	0 TO 214748364
VOUCHER		O	CHECK	PAY DATE/	AMOUNT
<u>NUMBER</u>		<u>IUMBER</u>	<u>NUMBER</u>	CHECK DATE	<u>AMOUNT</u>
	0 NATURAL GAS				
39252	NICOR NICOR GAS		24563	06/26/2020	53.24
					1,768.02
10-50-58-0082	0 TELECOMMUNICATIONS				
39023	COMCAST COMCAST		26914	06/12/2020	238.35
39024	COMCAST COMCAST		26915	06/12/2020	7,956.76
39122	COMCAST COMCAST		508846	06/23/2020	108.35
39123	COMCAST COMCAST		508846	06/23/2020	108.35
39124	COMCAST COMCAST		508846	06/23/2020	143.35
39125	COMCAST COMCAST		508846	06/23/2020	143.35
39126	COMCAST COMCAST		508846	06/23/2020	143.35
					8,841.86
10-50-58-0083			500005	06/22/2020	£ 9/9 /9
39212	VILLWAT VILLAGE OF OAK PARK-WATER WAT		508895	06/23/2020	5,868.68 5,868.68
	FUND 10	TOTAL			203,790.50
16 LIABILITY					203,790.30
	4 EMPLOYEE SCREENINGS				
39006	CONCENTRA CONCENTRA HEALTH SERVICES2	0200420	26887	06/05/2020	50.00
39008	OCCUPHEAL OCCUPATIONAL HEALTH CENTE2		26897	06/05/2020	122.00
39000	OCCUPIEAL OCCUPATIONAL HEALTH CENTES	0200428	20077	00/03/2020	172.00
16-00-53-0035	0 RISK CARE MANAGEMENT				1/2.00
39007	SECONDCH SECOND CHANCE CARDIAC SOLU	0200419	26900	06/05/2020	4,214.75
39102	AMAZ AMAZON.COM	0200117	508838	06/23/2020	14.95
39103	AMAZ AMAZON.COM		508838	06/23/2020	46.54
39108	AMAZ AMAZON.COM		508838	06/23/2020	19.68
39109	AMAZ AMAZON.COM		508838	06/23/2020	239.95
39113	AMAZ AMAZON.COM		508838	06/23/2020	185.10
39118	BULK BULK APOTHECARY		508843	06/23/2020	698.58
39119	BULK BULK APOTHECARY		508843	06/23/2020	756.83
39158	N95MASKCO N95 MASK CO		508867	06/23/2020	998.99
39161	MAILIANMA MAILIANMAOY		508862	06/23/2020	455.49
39162	SUNSTATIO SUNSTATION		508888	06/23/2020	3,672.55
39167	PLUMGROVE PLUM GROVE PRINTERS		508875	06/23/2020	466.91
39168	PLUMGROVE PLUM GROVE PRINTERS		508875	06/23/2020	515.96
39108	ROYAL ROYAL PIPE & SUPPLY CO.		508878	06/23/2020	299.40
39189	RUBBER RUBBER STAMPS UNLIMITED, INC.		508878	06/23/2020	131.98
39189 39245	AT&TAED AT&T MOBILITY		308879 24551	06/26/2020	313.20
39273	AT&TALD AT&T MODILITY		27331	00/20/2020	13,030.86
16-00-56-0066	0 UNEMPLOYMENT EXPENSE				15,050.00
39047	IDES I.D.E.S. ILL DEPT EMPLOYMENT SECURI		26940	06/12/2020	1,560.00
					1,560.00
	FUND 16	TOTAL			14,762.86
17 AUDIT					
17-00-52-0029	9 CONTRACTUAL SERVICES - OTHER				
39051	LAUT LAUTERBACH & AMEN, LLP		26945	06/12/2020	2,000.00
					2,000.00

phughes ap122r04 07/07/2020 9:41:46AM

Page 6 of 12

FY 2020 AP ACCOUNT DISTRIBUTION BY ACCOUNT OPEN & PAID VOUCHERS

CHECK DATES 06/01/2020 TO 06/30/2020	PAV DATES 06/01/2020 TO 06/30/2020
CHECK DATES 00/01/2020 TO 00/30/2020	TAT DATES 00/01/2020 TO 00/30/2020

VOUCHER NUMBER		O UMBER	CHECK NUMBER	PAY DATE/ CHECK DATE	AMOUNT
IVOINIBER			TTOTTELL	<u></u>	
	FUND 17	IOIAL			2,000.00
0 RECREATI					
	REFUNDS DUE				
39009	CULBERT CECILIA CULBERT		26888	06/05/2020	200.00
39010	FAULMAN RACHEL FAULMAN		26891	06/05/2020	515.00
39011	HARRISM MATTHEW HARRIS		26892	06/05/2020	298.00
39012	HIGGSJ JOETTE HIGGS		26893	06/05/2020	74.00
39013	WOLTC CINDY WOLTHUSEN		26903	06/05/2020	40.00
39085	FAMILYLUK LUKE FAMILY		26934	06/12/2020	120.00
39086	KOURVETAR ANDREAS SAVAS KOURVETARIS		26943	06/12/2020	42.00
39087	KUNIGKMAR MARIA KUNIGK		26944	06/12/2020	80.00
39088	LIMAYESEE SEEMA LIMAYE		26946	06/12/2020	117.00
39089	MATSUMOTO KAYO MATSUMOTO		26947	06/12/2020	45.00
39090	SINCLAIRJ JACLYN SINCLAIR		26970	06/12/2020	95.00
39237 39263	BENNETTMA MARY BENNETT GALLI MARIA GALLI		26979 24556	06/19/2020 06/26/2020	150.00 108.00
39203	GALLI MARIA GALLI		24330	00/20/2020	
0.00.56.00605	CONFERENCE AND TRAINING				1,884.00
J-00-36-00603 39093	PARKING PARKING		508870	06/23/2020	6.00
39093	PARKING PARKING		308870	00/23/2020	
0.00.56.00000	NON-RESIDENT FEE EXPENSE				6.00
39266	RIVERPARK RIVER FOREST PARK DISTRICT		24568	06/26/2020	275.00
39200	RIVERIARE RIVERTOREST TARK DISTRICT		24308	00/20/2020	
0 00 50 00020	TELECOMMUNICATIONS				275.00
0-00-38-00820 39021	CALLONE CALLONE		26912	06/12/2020	7,667.39
39021	CALLONE CALLONE		20912	00/12/2020	
0 05 52 00200	Canada and Drinking - Entangel				7,667.39
0-03-32-00209 39225	Copying and Printing - External CLYDE CLYDE PRINTING COMPANY 2	0200087	26981	06/19/2020	596.00
39223	CLYDE CLYDE PRINTING COMPANY 2	0200087	20981	06/19/2020	586.00
0.05.52.00221	Dl				586.00
0-05-52-00221			500001	06/22/2020	10.05
39206	UBERFLIP UBERFLIP		508891 508891	06/23/2020	19.95 19.95
39207 39230	UBERFLIP UBERFLIP MORRIS NANCY J. MORRIS N2 STUDIOS 2	n a nn100	26986	06/23/2020 06/19/2020	4,616.00
39230	WORRIS NANCI J. WORRIS NZ STUDIOS 2	0200188	20980	00/19/2020	
0-05-56-00222	Markating				4,655.90
0-03-30-00222 39071	REACH REACH SPORTS MARKETING GROUP 2	0200427	26966	06/12/2020	747.73
39120	CAPSULE CAPSULCRM.COM ZESTIA	0200427	508844	06/23/2020	54.00
39209	USPS USPS-POSTMASTER		508893	06/23/2020	1.40
37207	CSI S CSI S-I CSI MASI ER		300073	00/23/2020	803.13
0-05-56-00225	Advertising				803.13
39229	GROWING GROWING COMMUNITY MEDIA NF2	0200438	26985	06/19/2020	313.00
39443	GROWING GROWING COMMONITY MEDIA NYZ	0200430	20703	00/19/2020	
0 25 52 12050	EITNIEGG EVED CIGE				313.00
	FITNESS EXERCISE		500020	06/22/2020	(1.7/
39104 39110	AMAZ AMAZON.COM		508838 508838	06/23/2020 06/23/2020	61.76 15.99
39110	AMAZ AMAZON.COM AMAZ AMAZON.COM		508838	06/23/2020	319.96
	AIVIAZ AIVIAZAJN UJIVI		シ ひのひろろ	UU/Z3/ZUZU	519.90

phughes ap122r04

07/07/2020 9:41:46AM

Page 7 of 12

FY 2020 AP ACCOUNT DISTRIBUTION BY ACCOUNT OPEN & PAID VOUCHERS
CHECK DATES 06/01/2020 TO 06/30/2020 PAY DATES 06/01/2020 TO 06/30/2020

	CHECK DATES 06/01/2020 TO 06/30/2020	PAY DATES	06/01/2020		
BOTH ACCRU	ALS AND NON ACCRUALS			CHECK RUN	0 TO 2147483647
VOUCHER <u>NUMBER</u>	VENDOR	PO <u>NUMBER</u>	CHECK <u>NUMBER</u>	PAY DATE/ CHECK DATE	<u>AMOUNT</u>
20-26-52-13860	YOUTH SPORTS DAY CAMPS				
39154	MAIN MAIN EVENT ENTERTAINMENT, LP			06/23/2020	-697.50
39213	VOR VOR CHICAGO BANDITS			06/23/2020	-100.00
					-797.50
	YOUTH SPORTS CLINICS				
39224	BREAKAWAY GREGORY C. KTISTOU	20200437	26980	06/19/2020	700.00
					700.00
) TEEN CLASSES				
39241	PLAYSTAT PLAYSTATION NETWORK		508873	06/23/2020	65.99
					65.99
	OCOMMUNITY DAY CAMPS		5 00040	06/02/2020	552 52
39134	DISCOUNT DISCOUNT SCHOOL SUPPLY		508849	06/23/2020	553.72
39135 39222	DISCOUNT DISCOUNT SCHOOL SUPPLY ATCHLEY ELIZABETH ATCHLEY		508849 26977	06/23/2020 06/19/2020	1,211.53 8.76
39222	AICHLET ELIZABETH AICHLET		20977	00/19/2020	
20 62 52 12720) PLAYSCHOOL				1,774.01
39246	BRADD ERIN BRADD		24554	06/26/2020	7.00
39240	DRADD ERIN BRADD		24334	00/20/2020	7.00
20-63-53-12740	EARLY CHILDHOOD CLASSES				7.00
39191	TEACHERS TEACHERSPAYTEACHERS.COM		508889	06/23/2020	2.50
37171	TEMENERO TEMENEROM TEMENEROM		20000		2.50
	FUND	20 TOTAL			18,340.13
21 MILIOPIDA	TOND	20 101712			10,540.15
21 MUSEUM) ELECTRICITY				
) ELECTRICITY		26022	06/12/2020	22.01
39039	COMED COMED		26922	06/12/2020	23.01
21 00 59 00910) NATURAL GAS				23.01
39061	NICOR NICOR GAS		26950	06/12/2020	575.31
39001	NICOR NICOR GAS		20930	00/12/2020	575.31
21-00-58-00840	PH SECURITY MONITORING				3/3.31
39235	SMG SMG SECURITY SYSTEMS, INC.		26991	06/19/2020	92.70
3,233	sivie sivie special i s i s i s i s, i ve.		20001		92.70
	FUND	21 TOTAL		_	691.02
AF ODECLAL E		21 10111			091.02
25 SPECIAL F					
	DUES AND SUBSCRIPTIONS 700M, 700M, VIDEO COMMUNICATIONS IN		£0000C	06/22/2020	7.40
39217	ZOOM ZOOM VIDEO COMMUNICATIONS INC	. .	508896	06/23/2020	7.49
25 10 52 00219	CLIADD EQUIDMENT AND CUIDDINES				7.49
39240	3 GUARD EQUIPMENT AND SUPPLIES SCHLHE SCHOOL HEALTH CORPORATION		508882	06/23/2020	730.64
37240	SCHERE SCHOOL REALTH CORTORATION		300002	00/23/2020	730.64
25-20-53-11990) RINK CAMP				/30.04
39132	DISCOUNT DISCOUNT SCHOOL SUPPLY		508849	06/23/2020	61.53
39132	DISCOUNT DISCOUNT SCHOOL SUPPLY		508849	06/23/2020	134.51
					196.04
25-24-53-11280	GYMNASTICS CAMPS				270.01
39130	DISCOUNT DISCOUNT SCHOOL SUPPLY		508849	06/23/2020	123.06

phughes ap122r04 07/07/2020

9:41:46AM

Page 8 of 12

FY 2020 AP ACCOUNT DISTRIBUTION BY ACCOUNT OPEN & PAID VOUCHERS

BOTH ACCRUA	CHECK DATES 06/01/2020 TO 06/30/2020 ALS AND NON ACCRUALS	PAY DATES	06/01/2020		0 TO 2147483647
VOUCHER <u>NUMBER</u>	VENDOR	PO <u>NUMBER</u>	CHECK NUMBER	PAY DATE/ CHECK DATE	<u>AMOUNT</u>
25-24-53-11280	GYMNASTICS CAMPS				
39131	DISCOUNT DISCOUNT SCHOOL SUPPLY		508849	06/23/2020	269.22
					392.28
	GYM FUND RAISING IMPROVEMENTS				
39129	CUSTOMPRO CUSTOM PROMOS		508848	06/23/2020	741.10
					741.10
	PROPERTY REPAIR - POOL				
39004	TRANE TRANE PARTS CENTER	20200044	26902	06/05/2020	2,971.75
					2,971.75
	PROPERTY REPAIR - RINK			0.5/4.0/0.00	
39045	HOH H-O-H CHEMICALS, INC.	20200041	26937	06/12/2020	275.00
25 50 52 00201	CONTRACTIVAL CERVICES OFFICE PROVI				275.00
	CONTRACTUAL SERVICES- OTHER - RINK		26007	06/12/2020	102.00
39016	AEREX AEREX PEST CONTROL INC.		26907	06/12/2020	103.00
39017 39157	AEREX AEREX PEST CONTROL INC.	C.	26907	06/12/2020	103.00
39137	MOOD MOOD MEDIA NO AMERICA HOLDIN	G:	508866	06/23/2020	26.95
25 50 52 00416	DOOL FOLIDMENT DENTAL				232.95
39067	POOL EQUIPMENT RENTAL OLEARYS O'LEARY'S CONTRACTORS EQUIP	M20200424	26962	06/12/2020	1,160.00
39068	OLEARYS O'LEARY'S CONTRACTORS EQUIP		26962	06/12/2020	95.00
39145	MIBOXMOV MI BOX MOVING & MOBILE ST		508865	06/23/2020	109.00
39148	JACKS JACK'S RENTAL INC.	O1	508857	06/23/2020	94.71
37140	THERE THERE INC.		300037	00/23/2020	1,458.71
25-50-53-00314	SUPPLIES- BUILDING MATERIALS - POOL				1,430.71
39073	RECRSUPP RECREATION SUPPLY COMPANY	20200431	26968	06/12/2020	434.78
39094	ABAT ABATRON		508833	06/23/2020	439.47
39176	SCHAU SCHAUER'S HARDWARE		508881	06/23/2020	22.82
39185	SHERWIN SHERWIN-WILLIAMS CO.		508883	06/23/2020	108.37
39186	SHERWIN SHERWIN-WILLIAMS CO.		508883	06/23/2020	169.19
39198	HOME HOME DEPOT		508853	06/23/2020	108.78
39205	HOME HOME DEPOT		508853	06/23/2020	81.78
					1,365.19
	SUPPLIES - CLEANING&HOUSEHOLD - RIN				
39074	SEAWAY SEAWAY SUPPLY COMPANY	20200432	26969	06/12/2020	359.00
39075	SEAWAY SEAWAY SUPPLY COMPANY	20200435	26969	06/12/2020	155.10
					514.10
	SUPPLIES - BUILDING MATERIALS - RIN	20200422	26026	0.6/1.0/0.000	100 50
39044	GRAINGER GRAINGER, INC.	20200433	26936	06/12/2020	192.72
39111	AMAZ AMAZON.COM		508838	06/23/2020	279.98
39155 39177	MCMASTER MCMASTER-CARR SUPPLY CO. SCHAU SCHAUER'S HARDWARE		508863 508881	06/23/2020 06/23/2020	80.29 26.95
39177	SHIPP SHIPP CLEANING SYSTEMS		508884	06/23/2020	62.83
39199	HOME HOME DEPOT		508853	06/23/2020	22.57
37173	HOME HOME DELOT		200023	00/23/2020	665.34
25-50-53-00318	SUPPLIES- BUILDING MATERIALS - GRC				003.34
39044	GRAINGER GRAINGER, INC.	20200433	26936	06/12/2020	168.12
39178	SCHAU SCHAUER'S HARDWARE		508881	06/23/2020	9.42
39200	HOME HOME DEPOT		508853	06/23/2020	14.94

phughes ap122r04 07/07/2020 9:41:46AM

Page 9 of 12

FY 2020 AP ACCOUNT DISTRIBUTION BY ACCOUNT OPEN & PAID VOUCHERS CHECK DATES 06/01/2020 TO 06/30/2020 PAY DATES 06/01/2020 TO 06/30/2020

VOUCHER <u>NUMBER</u>	ALS AND NON ACCRUALS <u>VENDOR</u>	PO <u>NUMBER</u>	CHECK NUMBER	CHECK RUN PAY DATE/ CHECK DATE	AMOUNT
					192.48
25.50.58.00801	REHM ELECTRICITY				192.48
39036	COMED COMED		26919	06/12/2020	457.63
37030	COMED COMED		20717	00/12/2020	457.63
25-50-58-00802	RIDGELAND ELECTRICITY				437.03
39037	COMED COMED		26920	06/12/2020	2,125.76
39072	REALGY REALGY LLC		26967	06/12/2020	5,334.40
					7,460.16
5-50-58-00803	GYMNASTICS ELECTRICITY				
39035	COMED COMED		26918	06/12/2020	1,244.15
					1,244.15
	REHM NATURAL GAS				
38987	CNE CONSTELLATION NEWENERGY - GA		26886	06/05/2020	194.85
39226	CNE CONSTELLATION NEWENERGY - GA		26982	06/19/2020	2.95
39226	CNE CONSTELLATION NEWENERGY - GA	S DI'	26982	06/19/2020	723.90
5 50 50 00010	DIDGEL AND MATTIES AT GAG				921.70
	RIDGELAND NATURAL GAS		26051	0.6/12/2020	2 9 6 7 1 5
39062	NICOR NICOR GAS		26951	06/12/2020	2,867.15
5 50 50 00012	GYMNASTICS NATURAL GAS				2,867.15
39253	NICOR NICOR GAS		24564	06/26/2020	265.87
37233	Medit Medit dib		21301		265.87
	FILE	ND 25 TOTAL			22,959.73
A INCLID ANC		10 23 10 IAE			22,939.13
0 INSURANC					
39232	LIFE INSURANCE 125 K PDRMA PDRMA		26988	06/19/2020	743.72
39232	PDRMA PDRMA		20900	00/19/2020	743.72
0.00.55.00550	HEALTH INSURANCE - PPO				/43./2
39232	PDRMA PDRMA		26988	06/19/2020	43,613.83
37232	I DRIVIT I DRIVIT		20700	00/17/2020	43,613.83
0-00-55-00551	HEALTH INSURANCE - HMO				43,013.63
39232	PDRMA PDRMA		26988	06/19/2020	16,975.93
					16,975.93
0-00-55-00552	LIFE INSURANCE				- /
39232	PDRMA PDRMA		26988	06/19/2020	468.52
					468.52
0-00-55-00553	DENTAL INSURANCE				
39232	PDRMA PDRMA		26988	06/19/2020	3,016.43
					3,016.43
	EMPLOYEE ASSISTANCE PROGRAM				
39232	PDRMA PDRMA		26988	06/19/2020	178.20
0 00 55 005	WIGHOV DUGUE ANGE				178.20
	VISION INSURANCE		26000	06/10/2020	1 015 70
39232	PDRMA PDRMA		26988	06/19/2020	1,015.72
					1,015.72
	FU]	ND 50 TOTAL			66,012.35

phughes ap122r04 07/07/2020

9:41:46AM

FY 2020 AP ACCOUNT DISTRIBUTION BY ACCOUNT OPEN & PAID VOUCHERS CHECK DATES 06/01/2020 TO 06/30/2020 PAY DATES 06/01/2020 TO 06/30/2020

VOUCHER		PO	CHECK	PAY DATE/	
<u>NUMBER</u>	VENDOR	<u>NUMBER</u>	<u>NUMBER</u>	CHECK DATE	<u>AMOUNT</u>
0 CAPITAL P					
	PROPERTY REPAIRS AND REHAB				
38992	YMI THE YMI GROUP, INC.		26904	06/05/2020	5,995.00
38995	YMI THE YMI GROUP, INC.		26904	06/05/2020	3,248.49
39091	PERKINS PERKINS & WILL, INC.		26964	06/12/2020	92,469.00
					101,712.49
	CARROLL MASTER PLAN IMPROVEMENTS		2 6000	0.6/0.5/0.00	10.055.00
38989	DESIGNING DESIGNING CONCRETE, INC.		26889	06/05/2020	12,055.00
38990	ORBIS ORBIS CONSTRUCTION COMPANY IN	C	26898	06/05/2020	102,853.80
39019	ALTA ALTAMANU, INC.		26909	06/12/2020	2,468.35
39022	CHICFLY CHICAGO FLYHOUSE, INC.		26913	06/12/2020	4,000.00
39041	DILLEY TOM BASSETT-DILLEY ARCHITECT		26932	06/12/2020	3,690.00
39079	WINDFREE WINDFREE WIND & SOLAR ENER	((26973	06/12/2020	30,032.00
39127	CSICABINE CSI CABINETS SUPPLIES		508847	06/23/2020	215.27
39128	CSICABINE CSI CABINETS SUPPLIES		508847	06/23/2020	5,397.51
39248	ITB INTERNATIONAL TEST & BALANCE, INC		24560	06/26/2020	3,600.00
39258	WEATHERG WEATHERGUARD ROOFING CO	VI	24571	06/26/2020	9,211.00
0 74 72 70100	RANDOLPH TOT LOT SITE PLAN				173,522.93
39066	NUTOYS NUTOYS LEISURE PRODUCTS		26961	06/12/2020	4,340.00
39000	NOTOTS ROTOTS LEISURE I RODUCTS		20901	00/12/2020	4,340.00
0-75-72-70150	WENONAH MASTER PLAN IMPROVEMENTS				4,340.00
39018	ALTA ALTAMANU, INC.		26909	06/12/2020	1,209.22
37010	ALIA ALIAMANO, INC.		20707	00/12/2020	1,209.22
0-85-72-70150	CHENEY MASTER PLAN IMPROVEMENTS				1,207.22
39049	INNOLAND INNOVATION LANDSCAPE, INC.		26942	06/12/2020	18,975.00
2,0.,	11.1.02.11.12 11.1.00 11.11.01		209.2		18,975.00
	FLIND	70 TOTAL			
. CHENEY M		/0 IOIAL			299,759.64
5 CHENEY M					
	PROPERTY REPAIR		24555	06/26/2020	(05.00
39249	FIRESCIE FIRE SCIENCE TECHNIQUES		24555	06/26/2020	605.00
	GUGEORI I GERMAGEG				605.00
	CUSTODIAL SERVICES		26075	0.6/1.0/2.020	61.00
39220	AEREX AEREX PEST CONTROL INC.		26975	06/19/2020	61.00
- 00 - 50 00 0 00	CONTRACTIVAL SERVICES OFFICE				61.00
	CONTRACTUAL SERVICES - OTHER		5 00006	0.6/0.2/0.00	0.00
39190	SPOTIFY SPOTIFY		508886	06/23/2020	9.99
					9.99
	SUPPLIES- CLEANING & HOUSEHOLD		• • • • • •	0.5/4.0/0.00	
39236	WAREHOUS WAREHOUSE DIRECT OFFICE	20200439	26992	06/19/2020	364.63
39238	WAREHOUS WAREHOUSE DIRECT OFFICE	20200439	26992	06/19/2020	320.78
.					685.41
	ELECTRICITY		26021	0.6/1.2/2020	22.05
39034	COMED COMED		26931	06/12/2020	32.85
- 00 -0					32.85
	NATURAL GAS		A < 0 7 -	0.6/4.0/0.00	
39057	NICOR NICOR GAS		26956	06/12/2020	202.72
	07/07/2020	:41:46AM			Page 11 o

ap122r04

FY 2020 AP ACCOUNT DISTRIBUTION BY ACCOUNT OPEN & PAID VOUCHERS

CHECK DATES 06/01/2020 TO 06/30/2020 PAY DATES 06/01/2020 TO 06/30/2020

	CHECK BILLES CO. CH. 2020 TO CO. SC.	2020 1111 211125	00/01/2020 1	0 00/20/2020	
BOTH ACCRUAL	S AND NON ACCRUALS			CHECK RUN	TO TO 2147483647
VOUCHER <u>NUMBER</u> <u>V</u>	<u>'ENDOR</u>	PO <u>NUMBER</u>	CHECK <u>NUMBER</u>	PAY DATE/ CHECK DATE	<u>AMOUNT</u>
85-00-58-00810 N 39058 N	NATURAL GAS NICOR NICOR GAS		26957	06/12/2020	29.87
					232.59
		FUND 85 TOTAL			1,626.84

GRAND TOTAL

629,943.07

phughes 07/07/2020 9:41:46AM Page 12 of 12 ap122r04

Accounts Payable	
Corporate Fund	\$ 203,790.50
IMRF Fund	\$ -
Liability Fund	\$ 14,762.86
Audit Fund	\$ 2,000.00
Recreation Fund	\$ 18,340.13
Museum Fund	\$ 691.02
Special Recreation Fund	\$ -
Special Facilities Fund	\$ 22,959.73
Insurance Fund	\$ 66,012.35
Capital Projects	\$ 299,759.64
Cheney Mansion Fund	\$ 1,626.84
Memorial Trust	\$ -
TOTAL	\$ 629,943.07
Wire Transfers	
Recreation Fund - Debt Service Payments	\$ 339,025.00
Grand Total	\$ 968,968.07

To the Executive Director,

The Payment of the above listed accounts has been approved by the Board of Commissioners at their meeting held July 16, 2020

And you are hereby authorized to pay them from the appropriate funds.



Park District of Oak Park Committee of the Whole Meeting Held Via Zoom Meeting

Thursday, June 4, 2020 at 7:30pm

Minutes

The meeting was called to order at 7:32pm.

President Lentz informed everyone that the restrictions from Covid 19 has caused the Park District to hold their Board Meetings electronically. She then confirmed that all the Board Members could hear each other clearly and the meeting commenced.

I. ROLL CALL

Present: Commissioners Porreca, Wick, Wollmuth, Worley-Hood, and President Lentz.

Park District Staff present: Jan Arnold, Executive Director; Chris Lindgren, Superintendent of Parks and Planning; Maureen McCarthy, Superintendent of Recreation; and Karen Gruszka, Executive Assistant.

Others Present: Brad Porter, Lauterbach and Amen; Collette Anderson, Pleasant Home Executive Director; and Raeann Louise Spencer, Pleasant Home Board President,

<u>II. VISITOR/PUBLIC COMMENTS</u> – Executive Director Arnold reminded the Board that due to the meeting being held electronically, they posted on the website and social media that public comments could be submitted electronically. There were no public comment.

III. Recreation and Facility Program Committee - None

IV. Parks and Planning Committee - None

V. Administration and Finance Committee

A. 2019 Audit Report – Brad Porter, Lauterbach & Amen, presented to the Board the 2019 Audit Report and stated that it went very well. Mr. Porter reviewed the layout of the report with the Board pointing out the Government Finance Officers Association Certificate of Excellence in Financial Reporting for 2018, and informed them the District would be applying for this again for the 2019 audit. He briefly ran through the different sections of the report and finally, he went over the Management Letter with the Board. Two items were identified in the letter; the first, internal controls regarding deposit and cash handling and secondly, stewardship of procedural funds due to unforeseen expenses at facilities. Illiana De La Rosa then informed the Board of the PDOP statistics of finance from 2012 through 2019. Commissioner Wick asked if the Management letter could be amended as the two items have been corrected and was informed our Board could do that but it would require a hearing and a 30 day waiting period for the public comment. Commissioner Lentz asked if he thought we needed to do that and was reminded by Mr. Porter there was no need for it as the PDOP received the highest mark available for our audit. Commissioner Wollmuth asked what the cash handling issues were and was informed that it was due to a staff departure creating a back log and some delays by staff which once noted was immediately taken care of and procedures have been written to be followed for the future. The Board asked that the financial overview information presented by Illiana be sent to them. This will come before the Board at the June Regular Board Meeting under the consent agenda.

B. Pleasant Home Annual Report Update

Collette Anderson, Pleasant Home Executive Director, began by going through their challenges and successes during 2019. They had completed a five year Strategic Plan which they know will help focus them on their goals. They were very successful with their tours, silent movies on the porch, and work with local artists. They were successful with getting grants, both local and non-local. Their visitors in 2019 were close to 7,000. They were very pleased with the restorations that took place including the roof, front steps, and the project of the light around the windows that a Commissioner designed, completed, and paid for on his own. Raeann Louise Spencer, Pleasant Home Board President, informed the Board that they had welcomed two new Board Members that have backgrounds in architectural engineering and thanked their volunteers and donors. Colette went on to explain that she had been sorting through the information for donors and it has been mixed in with volunteers, but there were perks with the membership such as discounted tickets and preferred seating. She went on to say that they will have a soft opening following CDC guidelines and that the 2021 theme is Welcome Home and updated them regarding a few projects planned. Commissioner Worley-Hood as the liaison to Pleasant Home, thanked them for their report and all of their work they have done. Commissioner Porreca asked given the health restrictions, if modifications have been thought of for their programs and was informed that they had been going through their programs separating the successful from the non-successful with that in mind. Commissioner Wick suggested a culinary program designed with food from the era Pleasant Home was built.

Executive Director informed the Board that the first discussions for the new agreement took place, as the ten year agreement currently in place is coming to an end. She stated that from many discussions with Pleasant Home and staff, the decision had been made to bring Pleasant Home in more along the lines of FOPCON; a collaboration with the Park District working the programs and rentals and the Pleasant Home Foundation handling what they are experts at, with grants and the architecture handled appropriately. Commissioner Worley-Hood stated that this will provide the Park District with the ability to recoup some of the cash they have invested in the home and to really be an asset to them. Commissioner Wollmuth asked what some of the transitions would be which Executive Arnold explained some of the proposals that are in the early stages. Commissioner Porreca stated that she liked where they PHF was headed and feels that it will benefit under a new agreement as our other two historical properties are. Commissioner Wick suggested some architecture programming with a sustainable elements for programming. Commissioner Lentz said it has been a great opportunity to look at all the potential and where it could go. **No action is needed by the Board on this item.**

C. Austin Gardens Trust Update

Executive Director Arnold reminded the Board of the Austin Gardens fund with Oak Park River Forest Community Foundation. Commissioner Wick asked that she give a brief history of the fund which she did. She informed them of the balance and disbursement and that annually the PDOP supports Festival Theatre with \$6,000 and had this year, prior to them closing their season, but it will now be used during the 2021 season. Commissioner Lentz asked about the disbursement from the 2017 Albion process, the letter with an intention for \$100,000 to go to Austin Gardens Trust. Executive Arnold informed them that it will be disbursed once the Albion building was at full occupancy and then the VOP would need to make a proclamation regarding the letter that Andrew/Albion called the Park District out in for a disbursement for damages occurring to the park. The Board discussed the follow-up with the VOP on the allocation. **No action is needed by the Board on this item.**

D. 2021 Budget Timeline/Guidelines

The Board was reminded of the two October Budget Meetings and that staff will begin working on the budget in July and she was looking for consensus moving forward. She reminded them that the budget guidelines for CPI for 2021 was 2.3% and the Board had agreed last year to not take the additional funds this year. She informed the Board of the budget deficits the Park District will need to overcome this year with the closure of programs, pools, and events along with the freezing of the fees and the increase of minimum wage. The Board discussed deductions the Park District has already made in their budgets to try and adjust the disparity and different scenarios. Commissioner Wollmuth stated that we will definitely need to look deeply into our finances to overcome this to stay in line with our promises made last year during the budget. Commissioner

Worley-Hood stated that he is not set on what they had planned on last year with the new dilemmas confronting the Park District. Commissioner Wick asked for the worst case scenario with the forecasts Nancy had done and was informed that with no pool and 1/3 season of camps, the Park District was looking at a \$2M deficit. The Board was also informed of the cuts already put into place with the full-time hiring freezes, training cuts, and projects pushed to 2021. Commissioner Lentz asked for confirmation on her understanding of CPI and what is available to the Park District. All agreed this was a very fluid area and the consensus was given to move forward with the budget timeline and guidelines. **This will come before the Board on the reguar agenda at the July Regular Board Meeting.**

E. Semi-Annual Closed Session Minutes Review and Release

Executive Director Arnold reminded the Board of the requirement to review the Closed Session minutes semiannually to see if confidentiality was still needed or if they could be released to the public. The Board had consensus for the minutes from February 13, 2020, February 20, 2020, and March 5, 2020, to be released; and the minutes from August 21, 2014, and September 25, 2014, to not be released. **This item will be brought before the Board on the consent agenda at the June Regular Board Meeting.**

F. Board Retreat – July 14, 2020 Update

The Board was reminded of the upcoming Board Retreat on July 14, 2020, from 2:00-5:00pm at Pleasant Home. A discussion took place of items that should be discussed. Commissioner Porreca asked about the viability of anti-racism training, while Commissioner Worley-Hood brought up helping the seniors in the community after this pandemic which Commissioner Lentz agreed that the pandemic was a priority. Commissioner Wick suggested with all the important items being brought forth that we should consider a full-day retreat. All the Board agreed they were available for a full-day retreat and gave consensus to Jan to look into anti-racism training for it. **No action is needed by the Board on this item.**

VI. NEW BUSINESS

VII. CLOSED SESSION

VIII. ADJOURNMENT OF COMMITTEE OF THE WHOLE MEETING

At 9:23pm Commissioner Wick moved and Commissioner Wollmuth seconded to adjourn the Committee of the Whole Meeting **The motion passed with a roll call vote 5:0.**

Secretary	President
Board of Park Commissioners	Board of Park Commissioners
July 16, 2020	July 16, 2020
Date	Date



Park District of Oak Park Regular Board Meeting Held Via Zoom Meeting

Thursday, June 18, 2020, 7:30pm

Minutes

The meeting was called to order at 7:30pm.

President Lentz informed everyone that the restrictions from Covid 19 has caused the Park District to hold their Board Meetings electronically. She then confirmed that all the Board Members could hear each other clearly and the meeting commenced.

I. ROLL CALL

Present: Commissioners Porreca, Wick, Wollmuth, Worley-Hood, and President Lentz.

Park District Staff present: Jan Arnold, Executive Director; Maureen McCarthy, Superintendent of Recreation, and Karen Gruszka, Executive Assistant.

Others Present: None

II. APPROVAL OF AGENDA

A motion was made to approve the agenda. The motion was passed by a roll call vote 5:0.

III. VISITOR/PUBLIC COMMENTS

Aidan Spangler – Entered his public comment via the PDOP Public Comment on the web page due to Covid 19 and the virtual meeting requirements and stated - I think we should look to reopen the sand volleyball courts at Rehm Park. I do not see the importance of banning the use of these courts as we are now in phase 3. The fact that we are allowed consume alcohol with a small group at a bar, but cannot participate in athletics with that same small group shows where your motives lie, "You care more about money than the fitness of your people." Commissioner Lentz stated that they have received the comment and he would be contacted, which Executive Director Arnold confirmed would happen the next day by Diane Stanke, Director of Communications and Marketing.

IV. CONSENT AGENDA

A motion was made by Commissioner Porreca and seconded by Commissioner Wick to approve the Consent Agenda, which includes the approval of Cash and Investment Summary and Warrants and Bills for the month of May 2020; approval of minutes from the Annual Board Meeting, May 28, 2020, and the Regular Board Meeting, May 28, 2020; approval of the 2019 Audit Report; and approval and authorization of the release of closed session minutes from February 13, 2020, February 20, 2020, and March 5, 2020. **The motion passed by a roll call vote 5:0.**

V. STAFF REPORTS

A. Director's Report

Jan Arnold, Executive Director, informed the Board that Day Camp has begun and is completing its first week; serving approximately 200 kids while meeting CDC and State of Illinois COVID guidelines. At the Board Retreat scheduled on July 14, Reesheda Graham-Washington will be providing a 4-hour workshop of the Park Board and Leadership Team on racism. Based on information received for Covid 19, phase 4, the playgrounds will be allowed to open on June 26, and we are excited there will be three playground updates for our residents: Carroll,

Randolph and Wenonah. The Park District is still awaiting information on water fountains, splash pads, and restrooms, as well as awaiting information on contact sports and game play for youth and adults. If the Governor does not extend the emergency order, then virtual meetings may not be allowed to continue and the Park Board would need to resume in-person meetings. The 6' social distancing and face-coverings as well as the no larger than 50 person gatherings are expected for phase 4. This reduces the number of individuals the PDOP can serve indoors for many of our programs including fitness, pre-school, after-school, etc. The Leadership Team spent the afternoon cleaning and getting the Carroll building ready for programming to begin June 29. The CRC virtual meeting was held last evening and had over 200 registered with 105 participating. Video is now available at www.oakparkCRC.com for residents to view. Commissioner Lentz confirmed that masks and 6' social distancing was still needed which was confirmed by Executive Director Arnold. Commissioner Wick asked if the corners of the roof on the new CRC would be green roofs which was confirmed by Executive Director Arnold. He also questioned if the gym was on the second floor, if there would be sound barriers so you would not hear activities going on when underneath. Executive Director Arnold informed him that the majority of the gym is over the covered garage and Commissioner Wollmuth also stated that the architects were on top of this and will address this, but that it is also was over the loading dock and the equipment rooms which helped with sound. Commissioner Wick stated that he feels showers should be in Phase 1. Commissioner Wollmuth stated that with watching the budget and not competing with other fitness businesses, they were not necessarily needed. Executive Director Arnold confirmed she believed that there would be some showers in Phase 1, but they would be looking at the results of the meeting for more information. Commissioner Worley-Hood asked if they would be able to create a break-even building if they didn't have amenities such as showers. Commissioner Porreca asked that we think of equity with the showers, as there are many people that will need to shower after working out on the way to work and this could be the only fitness center they can afford. Commissioner Worley-Hood also stated that we need to make sure we are looking at the needs of our target groups.

- B. Division Managers' Reports (Updates & Information) Written Report Included in Board Packet.
- C. Revenue/Expense Status Report No questions asked.

VI. OLD BUSINESS

- A. Recreation and Facility Program Committee None
- B. Parks and Planning Committee None
- C. Administration and Finance Committee -
 - 1. 201 Budget Timeline/Guidelines

Commissioner Porreca motioned and Commissioner Wick seconded for the Park Board of Commissioners to approve the 2021 Budget Guidelines and Timeline. Executive Director Arnold reminded the Board that staff will begin working on their budgets in early July with meetings presenting them to the Board on October 8 and 15, and once approved, we will hold a hearing in December. She reminded the Board that the current recommendation for the tax levy would be not to exceed the CPI which is 2.3%, as well as fees being frozen through 2021. Part-timers will be brought up to \$13 an hour during 2021, which is still on track to reach the state mandate of \$15 by 2025. The merit increases pool will be 2.3%, the union agreement is 2.5%; only if expectations are met. The CIP will brought to the Board at the July 16, Regular Board Meeting and Mitch will be there to answer questions regarding the CIP and budget questions. The Board had no further questions and are looking forward to the CIP presentation and discussion. The motion passed with a roll call vote of 5:0.

VII. NEW BUSINESS - None

VIII. COMMISSIONERS' COMMENTS

- Commissioner Worley-Hood Stated it was good to see things opening up and people out and about. He also said how good the article from the Parks and Recreation magazine was stating Park Districts were moving more into public health and it made him look at his role with a new light.
- Commissioner Wick Attended the IGOV virtual meeting where each entity did updates with Covid 19. They also had a very in depth discussion on racial equality with many good ideas. This discussion will be continued at an IGOV meeting in July. He also said he was wondering when the volleyball courts would be opened as he noted River Forest opened one of their courts. Executive Director Arnold informed him that they were informed by IAPD to not open the volleyball courts nor the basketball courts until phase 4. He then stated he was very disheartened by emails coming in regarding the pool and stated the senders are not considering all the viewpoints and facts. He finished with saying how good it was to have electronic packets compared to the old paper packets; savings in both costs and environmentally.
- **Commissioner Wollmuth** None.
- Commissioner Porreca She agreed with Commissioner Wick that the entities at the IGOV were all very engaged and thoughtful with the racial equality discussion. She was very surprised to find out that the VOP does not hold any Board retreats nor any type of trust/bonding/team building and feels that it is something that would greatly benefit the community. She thanked Commissioner Wick for chairing the IGOV meetings. She also stated she is sad to see the emails coming in on the pools as it is one group and that one group is not looking at the whole community. She then said the CRC virtual Community Meeting last night was great and hopes the information gets out to the community and thanked Commissioner Wollmuth for his expertise in the CRC meetings.
- Commissioner Lentz Stated she also thought the CRC meeting went very smoothly. She attended the COG meeting which is attended by the Board Presidents and Executive Directors of each entity and informed the Board that President Anan stated he is 100% behind the CRC and feels it will be great for the community. She also thanked the staff for all the work they are doing and their constant flexibility.

IX. CLOSED SESSION - None

X. ADJOURN REGULAR BOARD MEEETING

At 8:14pm the Regular Board meeting was adjourned. The motion passed with a voice vote.

Secretary	President
Board of Park Commissioners	Board of Park Commissioners
July 16, 2020	July 16, 2020
Date	Date

Memorandum of Intent between the Park District of Oak Park and the Oak Park Township Community Mental Health Board

This Memorandum of Intent is between the Park District of Oak Park (the "Park District") and the Oak Park Township Community Mental Health Board (the "CMH Board").

Section 1. Purpose. The purpose of this Memorandum is to establish preliminary agreement on the key elements of an intergovernmental lease agreement between the Park District and the CMH Board regarding the Park District's intention to construct a community recreation center (the "Proposed Recreation Center") and the CMH Board's intention to contribute funds for the Proposed Recreation Center and have the CMH Board become a tenant in the completed Recreation Center.

Section 2. Park District Recreation Center Project.

- A. <u>Fundraising</u>: Timing. The Park District has commenced and will continue fundraising for the Proposed Recreation Center. If sufficient funds are raised and construction of the Proposed Recreation Center is otherwise feasible, then the Park District will construct the Proposed Recreation Center (the "Project"). The Park District anticipates that sufficient funds for the Project will be secured by June 2021 (the "Funding Period"). The Park District anticipates that pre-construction activities will be undertaken, and that bidding of the Project for construction will commencement, by [September 2021] (the "Pre-Construction Period").
- B. <u>Communications</u>. The Park District will maintain periodic communications with the CMH Board regarding the status of the Project and the CMH Board may request a status report from the Park District at any time.
- C. <u>Feasibility</u>. The Park District may determine at any time that the Project is not feasible and thus has been abandoned. The Park District will advise the CMH Board promptly if the Park District abandons the Project.

Section 3. CMH Board Pledge; Lease Agreement.

A. <u>Pledge</u>. The CMH Board has pledged funds for construction of the Proposed Recreation Center, and for the CMH Board's tenancy in the completed Recreation Center, in amount of \$1,000,000.00 (the "*Pledge*"), and in exchange for the Pledge the Park District has agreed to lease space in the completed Recreation Center to the CMH Board for 35 years for the purposes of planning, developing, coordinating, evaluating, and funding mental health services in Oak Park (the "35-Year Lease Agreement"). The parties anticipate the CMH Board will deposit the

Pledge funds into an escrow account satisfactory to the parties after the parties have reached agreement on the terms of the 35-Year Lease Agreement. The Pledge will be applied by the Park District exclusively to (i) the cost of construction the Proposed Recreation Center and (ii) rent for the CMH Board's tenancy in the completed Recreation Center under the 35-Year Lease Agreement.

B. <u>Lease Agreement</u>. The Park District and the CMH Board will commence promptly the drafting of the 35-Year Lease Agreement. The lease agreement will include a proposed floor plan for the completed Recreation Center, the anticipated use by the CMH Board of three offices and a small conference room totaling approximately 1,000 square feet of space in addition to shared use of other meeting rooms and a break room. In addition the Park District and the CMH Board will draft an intergovernmental agreement finalizing the terms of agreement outlined in the Memorandum.

Section 4. CMH Board Withdrawal. The CMH Board may withdraw the Pledge (a) if there is a material change to the CMH Board's financial condition that causes the Pledge to be infeasible in the reasonable determination of CMH Board of Trustees, or (b) if sufficient funds have not been secured by the Park District by the end of the Funding Period or a reasonable period of additional time agreed to by the parties, or (c) if the CMH Board and the Park District do not agree on the terms of the 35-Year Lease Agreement after diligent negotiations. The CMH Board will not otherwise withdraw from the Project except only if the Pledge otherwise is infeasible due to an act of God or other event outside the ability of the CMH Board to control.

WHEREFORE, the Park District and the CMH Board each has caused this Memorandum to be signed by its properly authorized representatives as of July ___, 2020.

Park District of Oak Park
Sandy Lentz, Board President
Community Mental Health Board
Lisa DeVivo, Executive Director



Executive Director's Report

From the desk of Jan Arnold

Friday, July 10, 2020

- 1. **Upcoming Board Meetings** The Park Board retreat will be held July 14, 2020, from 9am-4pm at Pleasant Home. The July Regular Board Meeting is scheduled for Thursday, July 16, 2020, at the Hedges Administrative Center. There is no August Committee of the Whole Meeting. The August Regular Board Meeting is scheduled for Thursday, August 20, 2020, at the Hedges Administrative Center. The September Committee of the Whole Meeting is scheduled for Thursday, September 3, 2020. All meetings will begin at 7:30pm. At the end of my report are some events you may consider stopping by.
- 2. **Summer Offerings** A revised summer brochure was distributed to our residents on June 12. This brochure offered a modified set of programs based on Phase 4 guidance from the state. Registration was held June 20, for summer programs. Summer programs kicked off on July 6. Enrollment is about 25-30% of our normal enrollment.
- 3. Concerts in the Parks Concerts in the parks have been canceled for 2020 due to Covid 19.
- 4. COVID-19 Update –

Tennis, ½ court basketball, and sand volleyball courts open on Friday, June 26, with phase 4 Conservatory showrooms open with a limit of 30 visitors, masks required

Dog park attendance increased to 25 or fewer

Skateboard park attendance can increase to 50 or fewer

Programs/gatherings can include competitive sports with a maximum of 50 or fewer

Indoor programs continue to have to meet the 6' social distance so our program sizes remain small

Playgrounds and splash pads have been opened

Restrooms are opened

Water fountains remain closed

- 5. CRC Community Virtual Meeting The Community Recreation Center virtual community meeting had over 200 registered and over 100 who attended the meeting in real-time on Wednesday, June 17. The consultants shared floor plan concepts, information on the feasibility study as well as asked a variety of polling questions including questions on locations for Playzone, inclusive restrooms and locker rooms, along with questions about the site and transportation. The next meeting will also be virtual and will be held on Wednesday, August 12. A project website has been created for more information and to view the meeting recording; www.OakParkCRC.com.
- 6. **Pools** Due to COVID-19 and the concerns for the health of patrons and staff, the Park District determined it could not safely operate the pool for our residents and staff this summer. Letters to the pass holders and residents were sent out on Thursday, May 28, notifying them that the pools would not be opening this summer. This was a difficult decision, but unfortunately necessary.
- 7. **Summer Hiring** Due to the required reduction for the size of day camps and the closure of the pools, hiring will be limited this summer compared to other years. Currently, 171 seasonal staff have been hired for camps and programs.

- 8. **Day Camp 2.0** Staff worked hard to pull together a modified version of our day camps to provide to residents this summer. The District typically serves between 700-1,000 campers per week. This year we will serve closer to 300 per week based on the restrictions of COVID. A revised brochure was provided to the residents on May 20, and registration took place on May 30, with 598 registrations. Camp training began June 1, and camps started June 15. Camps are completing their second two-week sessions. Kids and parents have been very positive. We still have openings and are looking at consolidating some sites due to low enrollment.
- 9. **OSLAD Grants** The PDOP submitted two projects for consideration. On Thursday, October 12, an IDNR representative toured Rehm for the OSLAD grant. Chris and I went to Springfield on Tuesday, November 5, to present our projects for funding. Both projects were funded; \$400,000 for Rehm Park and \$192,000 for property adjacent to Carroll Park. Rehm Park Improvement will be postponed to spring 2021, and demolition of the home will occur when the final award letter is received and the appraisal is accepted from IDNR.
- 10. **Randolph & Wenonah-** Altamanu (Landscape Architect). This project went out to bid on February 24, and a contract was awarded at the March 5, Continued Regular Board Meeting. Construction started on April 1, at both sites and continued until final work was completed on June 25. The punch lists have been generated and the contractor has completed all obligations for both sites. We re-opened these sites to the public on Friday, June 26.
- 11. **Carroll Center** Tom Basset-Dilley Architects (Architect/CM). The Park District assumed the role of General Contractor on this project. The project was at substantial completion on June 11, and a punch list was created. The punch list work is expected to be wrapped up on June 26. Exterior site fencing was removed on June 22, allowing for access to the walking paths and greenspace. The plantings will continue to be watered along with the new grass over the next few weeks until they are fully established. Camp setup and training occurred the week of June 22, and camp will start June 29, at this location. The ribbon cutting/grand opening was cancelled for the facility due to COVID. The playground opened to the community on Friday, June 26.

July

July 11 – Unplug Illinois, community scavenger hunt

July 14 - Board Retreat, 9am - 4pm

July 16 - Regular Park Board Meeting, 7:30pm



July 2020

ADMINISTRATION AND FINANCE

Mitch Bowlin, Director of Finance

- Now that the Audit has been completed and approved, staff has completed all the required filings associated with the audit.
- Budget season has begun for staff. Illiana has prepared an online budget training for staff to view, and there will be two separate Q&A sessions for staff in July, prior to building their budgets.

Diane Stanke, Director of Marketing and Customer Service

- Communications regarding phase 4 openings/changes are taking place.
- Grant status reports for Rehm and Carroll projects are being submitted.
- Numerous social media, web, and Enewsletter marketing materials are being disseminated to promote camps and summer programs.
- Staff is addressing comments, suggestions, and questions in response to the CRC Virtual Community Meeting.
- The fall program guide is in development.

Scott Sekulich, Customer Service Manager

- Childcare Discount Membership discounts totaled \$11,108.30 for the month of June. The total CDM discounts for camps is now \$22,601.30 for the year.
- All Summer Brochure registration kicked off on June 20. 1,540 registrations occurred online through June 6.
- A total of 18 Dog Park Permits were purchased in May, 16 of which were new members.

Paula Bickel, Director of Human Resources

- Conducted virtual New Hire Orientation.
- Conducted CPR and First Aid virtual classes and in person certification tests.
- Conducted virtual Alice Active Shooter training.
- Performed post construction clean-up at Carroll Center.

PARKS AND PLANNING

Chris Lindgren, Superintendent of Parks and Planning

- Opened automatic faucets at Dole, Anderson, and Field.
- Painted hit wall at Stevenson.
- Painted Carroll.
- Splash pads were reopened.
- Watered new trees.
- Cleaned up and removed storm damaged trees at Austin and Mills.

Susan Crane, Cheney Mansion and Special Events Special Events

• Concerts and movies were canceled for the remainder of the summer. We will be re-booking all bands from this summer for the 2021 summer concerts.

• In celebration of Illinois Unplug Day on July 11, the Park District will be holding a scavenger hunt throughout our parks for residents to do all day long. It is called the 'Olympic Sized Scavenger Hunt'. We have grouped our parks as the seven continents and will be placing countries within those continents in the Parks. Patrons can download the clues and sheets to participate. Courageous Bakery in Oak Park will be the stop point to turn in completed sheets and we will be giving away special park themed cupcakes while supplies last. The PDOP will also be giving away prizes upon the turning in of sheets at Courageous.

Cheney Mansion

- Due to COVID restrictions, most larger weddings continue to move into 2021. However, with implementation of phase 4 guidelines, we are allowed events with 50 people. We have added these guidelines to our contract and have managed to secure five such events occurring so far between July and September; the fact we have an outdoor space is a large bonus. Most events are ceremonies, showers, and a couple of receptions.
- Festival Theater did confirm they will not be doing the Madness of Edgar Allen Poe here at Cheney in the fall.
- We do have programming planned for August utilizing the outdoor space.
- The Symphony of Oak Park and River Forest partnered with us for Music by the Numbers -- a series of performances starting with solos and building in size -- performed and recorded in different rooms throughout the Mansion. The links are sent out each week to those who have purchased either the series or individual performances. The links do not expire, so patrons can watch anytime or receive all by September 2, and watch a full concert. To date, we have sold 35 series; pricing is \$50 for residents and \$67 for non-residents.

Patti Staley, Director of Horticulture

- The Conservatory staff installed landscaping around the Carroll center and the rain garden in June. Thanks to several volunteers from the Environmental Sustainability Committee for helping to install the rain garden.
- Virtual Quick Sketch Garden Design was held in June. 12 residents met with the Conservatory Director through Zoom to offer help and a landscape design of their home gardens.
- Conservatory staff prepared for reopening to the public in June, pending phase 4 arrival. The receptionist station has been relocated to the gift shop. Sanitation procedures have been put into place on a two hour schedule, daily. Social distancing signage and hand sanitation stations were put into place.
- The Conservatory opened back up to the public on June 30, after being closed for over 3½ months due to Covid − 19 shelter in place.
- Conservatory staff welcomed back one of our part-time landscape specialists and two seasonal staff to assist in landscape maintenance across the parks.
- Conservatory staff started an 'adopt a park program' welcoming volunteers to help weed in our parks.
- Growing is underway for an end of July Succulent & Cacti sale online and in person at the Conservatory.
- Volunteers at the Conservatory helped to plant mum cuttings for a fall mum sale online and in person at the Conservatory.
- Volunteers at the Conservatory have been volunteering in morning shifts before we open to the public, assisting staff in caring for the Conservatory collection, as well as tending to the outside gardens at the Conservatory.
- Conservatory staff completed shading of the roof of the Conservatory greenhouses for summer cooling.

SPECIAL FACILITIES

Bill Hamilton, Superintendent of Special Facilities

• RCRC Camp is off to a great start with 38 campers in the first two sessions. Starting July 13, due to popular demand, Hockey Camp will be returning to RCRC and camp participants will increase to 30 campers per week.

- Starting July 6, RCRC is returning to full time hours, 5:45am to 11pm on some nights. All of our renters have returned for summer and both OPRF and Fenwick Hockey teams are renting additional ice this summer.
- The turf fields at RCRC have been full of life this summer. Mornings and afternoons they are filled with groups of teens and adults either working on specific sports or just keeping up with their physical fitness.
- A number of virtual Water Safety Classes has wrapped up and were successful:
 - o Jr. Lifeguarding Part 1: 2 classes, 16 participants
 - o Jr. Lifeguarding Part 2: 1 class, 8 participants
 - o Safety at Home: 1 class, 4 participants
 - o Free Backyard Water Safety Webinar: 23 registered, 17 attended
 - The curriculum for Virtual Camp was completed and Virtual Camp is underway. Session 1: 17 participants and Session 2: 19 participants
- Maintenance staff continues to make improvements at the pools for next year. All filters in the facilities were changed from Merv 8 to Merv 13 to improve filtration.

Jamie Lapke, Program and & Operations Manager – Gymnastics

- Summer camp training for staff took place the first two weeks of June. Unlike past years, training was mostly virtual, on-line through Paycom, and a couple days on-site.
- Summer camp started the week of June 15. The GRC hosted eight campers in grades K-1 and eight campers in grades 2-3 for the first two-week camp. Hosting a traditional camp at the GRC is new for us. Staff is getting creative with outside games and crafts.
- The USAG Girls and Boys Teams returned to the GRC the week of June 22, after being out of practice for three months. Groups of ten were scheduled at a time and practices were very short. The kids were just excited to be back doing a sport they love. More practices and longer practices are scheduled and will start the week of July 6.
- Registration for summer classes for gymnasts age six through adult, started on June 20. Enrollment is low due to COVID. As of June 30, there are 145 gymnasts enrolled. Classes will take place Monday-Friday in the evening and Saturday morning and early afternoon. Enrollment was very low on Sunday, so those students were moved to other days of the week in order to meet the minimum enrollment required to run a class.

RECREATION

Mike Loszach, Program Manager School Age/Teens

- Camps are underway throughout Oak Park. The new safety guidelines have been going smoothly and it is wonderful to see smiling faces (under their face coverings of course) and hear laughter again at our programs.
- Staff are planning a variety of Clubhouse possibilities for the fall based on the latest guidelines from the governor, ISBE, CDC, and IDPH.

Early Childhood

- Staff continue to plan for what preschool will look like in the fall based on the most up-to-date guidelines from the governor, ISBE, CDC, and IDPH.
- Early Childhood camps are underway at Stevenson Center. Almost all of these sessions have reached capacity.

Art/Active Adults/Special Interest

- SCAW camp is underway at Dole Center. Campers signed up for a specific "track" of classes and then stay with their specific group of campers for each morning class. Each track is full for the entire summer.
- We continue to offer virtual art classes in the month of June. Our Youth Board Game/Card Game
 creation class had five participants on June 29, and our inter-generational book illustration class had five
 participants on June 30.

Nature/Adventure

- In-person classes are set to resume in July, following the safety guidelines. A socially distanced archery program will be offered for youth, adults, and families.
- A variety of nature programs are being offered in July, including Smashed Flower Art and a Garden Planter Party.

Chad Drufke, Recreation Program Manager Fitness/Dance

- We will be expanding fitness classes from June, starting in July, as we start to move back indoors for some of the summer classes. Outdoor classes will be offered in July as well.
- A new teen yoga for anxiety program is being offered this July, which we are excited to be offering given the subject area and its importance.
- Adult ballet is being offered this July, and is one person short of being full as of late June. The program will take place at Stevenson Center.

Sports/Martial Art

- Youth sports outdoor classes are showing good registration numbers overall. Those classes will start up in July, including basketball, t-ball, soccer, and tennis.
- The adult softball league registration for Men's and Co-ed play will begin in July, with play starting in late July which will be an earlier start for a typical fall season which usually starts in mid-August.
- Martial arts programming heads back to indoor programming starting in July. Class maximum sizes will be determined by class location size so that participants can properly social distance.

Camps

- Specialized youth sports camps look to start in July. Some of the offerings will include the Chicago Fire, Chicago White Sox, Chicago Edge, East Avenue Lacrosse, and others.
- General summer day camps at Austin Gardens, Barrie, and Longfellow have been going well with the second session having started in late June. Camps celebrated Olympic themed week by participating in Olympic outdoor games, making country flags and Olympic medals, creating the Olympic rings with paint, and camper hands and other Olympic based activities.



Memo

To: Kassie Porreca, Chair, Administration and Finance Committee

Board of Park Commissioners

From: Illiana De La Rosa, Finance Manager

Mitch Bowlin, Director of Finance

Cc: Jan Arnold, Executive Director

Date: July 8, 2020

Re: June 2020 Revenue Expense Report



Statement

Attached with this memo are the June Revenue and Expense reports. The two reports are the Revenue Expense Report by Fund as well as the Summarized Revenue Expense Report. The Revenue Expense Report by Fund provides detail by revenue or expense type by fund. The Summarized Revenue Expense Report includes a snapshot by area of overall revenues and expenses. The Health Insurance Fund is a non-operating internal service fund and to better reflect this difference it is split into a separate section on each report.

The June Revenue Expense Reports highlights include:

Summarized Revenue Expense Report

- Due to COVID-19, programs have lost significant revenue gains compared to budget and prior years.
 - O YTD Total Recreation Program Revenue down 31.81%, and Expenses down 50.76%, both are compared to budget,
 - YTD Total Special Facilities Revenue down 59.89% and Expenses down 45.66%, both are compared to budget.
- Unbudgeted expenses in the Capital Fund for Barrie, Scoville, and Stevenson have pushed actual spending compared to budget over by 80%; we will monitor through the year and note when the 2020 audit is complete.
- To-date, there is a total \$463,136 in credit available to patrons, due to cancellations, for future use on programs or refunds.

Revenue and Expense Report - by Fund

- Overall Revenue for the District is down 28% for the first half of the year compared to prior year-to-date. Specifically, Fees & Charges is down 80%, Program Revenue is down 51%, and Total Expenses are down 3% for the same period.
- The District has received the majority of Property Tax revenue for the first annual installment of the year.
 Staff is forecasting impact of the delay in Property Tax receipts for the second installment from August to October.
- "Other Financing Sources" is less than budgeted because staff continues to delay all transfers to Capital to ensure fund balances will not go into the negative.

						,	Jur	ne 202	20	Reven	ue	and l	Exp	ens	e F	Report	: - I	by Fun	d								
PARK DISTRICT of OAK PARK	Co	Operating orporate	g Fu	unds IMRF	Li	iability	,	Audit	R	ecreation	Mu	seum	Spec	ial Rec		Special acilities		Capital Projects	Che Man	eney sion	J	une Total	Вι	udget YTD	A	ctual YTD	Prior YTD
Taxes	\$	-	\$	-	\$	_	\$	-	\$	-	\$	_	\$	_	\$	-	\$	-	\$	_	\$	-	\$	5,365,828	\$	5,469,142	\$ 5,004,774
Fees and Charges	\$	1,599	\$	-	\$	-	\$	-	\$	-	\$	-	\$	-	\$	(2,459)	\$	-	\$	3,500	\$	2,640	\$	1,151,800	\$	234,524	\$ 1,153,779
Intergovernmental	\$	-	\$	-	\$	-	\$	-	\$	-	\$	-	\$	-	\$	-			\$	-	\$	-	\$	68,719	\$	65,398	\$ 382,792
Miscellaneous Income	\$	4,332	\$	-	\$	-	\$	-	\$	-	\$	-	\$	-	\$	-	\$	-	\$	-	\$	4,332	\$	230,340	\$	202,905	\$ 278,730
Sponsorship & Donations	\$	-	\$	-	\$	-	\$	-	\$	-	\$	-	\$	-	\$	-	\$	-	\$	-	\$	-	\$	67,070	\$	43,996	\$ 90,355
Other Financing Sources	\$	-	\$	-	\$	-	\$	-	\$	-	\$	-	\$	-	\$	-	\$	-	\$	-	\$	-	\$	2,192,525	\$	730,842	\$ 983,230
Program Revenue	\$	187	\$	-	\$	-	\$	-	\$	59,689	\$	-	\$	-	\$	52,981	\$	-	\$	200	\$	113,057	\$	4,460,232	\$	2,157,903	\$ 4,423,979
Total Revenue	\$	6,118	\$	-	\$	-	\$	-	\$	59,689	\$	-	\$	-	\$	50,522	\$	-	\$	3,700	\$	120,028	\$	13,536,513	\$	8,904,709	\$ 12,317,639
Note: Negative Revenue equals loss																											
Wages	\$	128,276			\$	4,943			\$	91,014		-	\$	-	\$	59,380				4,895		288,508					\$ 3,052,048
Contractual Services	\$	98,986			\$		\$	2,000		9,480		-	\$	-	\$	7,631			\$	902		119,171		1,610,356			\$ 1,332,352
Materials and Supplies	\$	13,264			\$	13,031	\$	-	\$	2,240		-	\$	-	\$	4,056			\$	685	\$	33,276		552,839		269,860	385,621
Benefits	\$	20,854		-, -	\$	-	\$	-	\$	-	\$	-	\$	-	\$		\$		\$	-	\$	39,257		466,088		325,143	415,906
Miscellaneous Expense	\$		\$		\$	1,560	\$	-	\$.,	\$	-	\$	-	\$		\$		\$	-	\$	4,269		337,290		105,445	146,752
Debt Service	\$		\$		\$	-	\$	-	\$	339,025		-	\$	-	\$		\$		\$	-	\$	339,025		339,025		339,025	379,372
Utilities	\$	28,122		-	\$	-	\$	-	\$	7,667		691	\$	-	\$	13,214			\$	265		49,960		327,992		282,713	249,865
Other Financing Uses	\$	36,990	\$		\$	-	\$	-	\$	19,734	\$	-	\$	-	\$	15,929	\$		\$	2,098	\$	74,752		2,641,035		1,179,352	1,406,809
Capital Projects	\$		\$		\$	-	\$	-	\$	-	\$	-	\$	-	\$		\$	200,100	\$	-	\$	299,760		947,500		1,715,322	\$ 412,189
Total Expense	\$	327,127	\$	18,402	\$	19,705	\$	2,000	\$	470,826	\$	691	\$	-	\$	100,619	\$	299,760	\$	8,847	\$	1,247,977	\$	10,813,712	\$	7,564,703	\$ 7,780,913
Net	\$	(321,010)	\$	(18,402)	\$	(19,705)	\$	(2,000)	\$	(411,137)	\$	(691)	\$	-	\$	(50,097)	\$	(299,760)	\$	(5,147)	\$	(1,127,949)	\$	2,722,801	\$	1,340,006	\$ 4,536,726
	ļ	Non- Operat	ting	Funds																							
		Health surance	Jι	une Total	Bud	iget YTD	Act	ual YTD		Prior YTD																	
Taxes	\$		\$	-	\$	-	\$	-	\$	-																	
Fees and Charges	\$	11,290	\$	11,290	\$	73,325	\$	70,232	\$	68,333																	
Intergovernmental	\$	-	\$	-	\$	-	\$	_	\$	-																	
Miscellaneous Income	\$	-	\$	-	\$	-	\$	1,000	\$	_																	
Sponsorship & Donations	\$	-	\$	-	\$	-	\$	· -	\$	_																	
Other Financing Sources	\$	72,653	\$	72,653	\$	448,510	\$	435,921	\$	423,579																	
Program Revenue	\$	-	\$	-	\$	-	\$	-	\$	-																	
Total Revenue	\$	83,944	\$	83,944	\$	521,835	\$	507,153	\$	491,911	•																
		,		ŕ		-		•		,																	

Wages	\$ -	\$ -	\$ -	\$ -	\$ -
Contractual Services	\$ -	\$ -	\$ -	\$ -	\$ -
Materials and Supplies	\$ -	\$ -	\$ -	\$ -	\$ -
Benefits	\$ 76,875	\$ 76,875	\$ 516,669	\$ 413,019	\$ 399,215
Miscellaneous Expense	\$ -	\$ -	\$ -	\$ 287	\$ 366
Debt Service	\$ -	\$ -	\$ -	\$ -	\$ -
Utilities	\$ -	\$ -	\$ -	\$ -	\$ -
Other Financing Uses	\$ -	\$ -	\$ -	\$ -	\$ -
Capital Projects	\$ -	\$ -	\$ -	\$ -	\$ -
Total Expense	\$ 76,875	\$ 76,875	\$ 516,669	\$ 413,306	\$ 399,581
Net	\$ 7,068	\$ 7,068	\$ 5,166	\$ 93,847	\$ 92,330

June 2020 Summarized Revenue Expense Report PARK DISTRICT of OAK PARK

		June-20	Budget YTD	Actual YTD	Prior YTD
Operating Funds	_				
Corporate Fund					
10-00- Administra	ation				
	Revenue	\$4,332	\$2,530,547	\$2,555,866	\$2,502,375
	Expense	\$133,264	\$1,378,523	\$1,071,059	\$1,067,912
	Net	(\$128,932)	\$1,152,024	\$1,484,807	\$1,434,463
10-35- Conservat	tory				
	Revenue	\$1,322	\$0	\$13,983	\$64,794
	Expense	\$19,393	\$188,807	\$138,596	\$147,616
	Net	(\$18,071)	(\$188,807)	(\$124,613)	(\$82,822)
10-50- Parks and	Planning				
	Revenue	\$464	\$55,392	\$66,335	\$87,888
	Expense	\$174,470	\$1,268,296	\$942,751	\$1,090,933
	Net	(\$174,006)	(\$1,212,904)	(\$876,416)	(\$1,003,045)
Total Corporate					
•	Revenue	\$6,118	\$2,585,939	\$2,636,184	\$2,655,057
	Expense	\$327,127	\$2,835,626	\$2,152,405	\$2,306,460
	Net	(\$321,010)	(\$249,687)	\$483,778	\$348,597
IMRF Fund					
15-00-	Revenue	\$0	\$192,592	\$196,317	\$192,787
	Expense	\$18,402	\$191,400	\$148,000	\$148,210
	Net	(\$18,402)	\$1,192	\$48,317	\$44,577
Liability Fund					
16-00-	Revenue	\$0	\$196,743	\$227,767	\$198,657
	Expense	\$19,705	\$188,801	\$66,172	\$51,616
	Net	(\$19,705)	\$7,942	\$161,595	\$147,041
Audit Fund					
17-00-	Revenue	\$0	\$10,791	\$11,000	\$10,266
	Expense	\$2,000	\$19,500	\$16,900	\$14,900
	Net	(\$2,000)	(\$8,709)	(\$5,900)	(\$4,634)
Recreation Fund					
20-00- Administra	ation				
	Revenues	\$0	\$2,348,232	\$2,373,760	\$2,082,647
	Expense	\$398,996	\$2,743,414	\$1,358,455	\$1,578,402
	Net	(\$398,996)	(\$395,182)	\$1,015,305	\$504,245

June 2020 Summarized Revenue Expense Report PARK DISTRICT of OAK PARK

	_	June-20	Budget YTD	Actual YTD	Prior YTD
20-05- Communic	cations				
	Revenue	\$0	\$48,285	\$0	\$52,960
	Expense	\$22,894	\$299,657	\$193,602	\$243,183
	Net	(\$22,894)	(\$251,372)	(\$193,602)	(\$190,223)
20-51- Customer	Service				
	Revenues	\$0	\$0	\$0	\$0
	Expense	\$10,435	\$200,675	\$140,082	\$185,898
	Net	(\$10,435)	(\$200,675)	(\$140,082)	(\$185,898)
20-25- Fitness					
	Revenue	\$3,457	\$170,426	\$67,734	\$183,275
	Expense	\$1,150	\$98,443	\$53,175	\$98,559
	Net	\$2,307	\$71,984	\$14,559	\$84,716
20-26- Youth Ath	letics				
	Revenue	\$8,956	\$667,176	\$276,865	\$663,073
	Expense	\$1,455	\$135,704	\$29,090	\$104,974
	Net	\$7,502	\$531,471	\$247,775	\$558,100
20-27- Adult Athl	etics				
	Revenue	\$4,001	\$131,161	\$17,906	\$135,036
	Expense	\$58	\$49,024	\$10,728	\$38,663
	Net	\$3,943	\$82,137	\$7,178	\$96,374
20-29- Teens					
	Revenue	\$621	\$81,174	\$11,356	\$73,832
	Expense	\$99	\$17,611	\$3,369	\$9,683
	Net	\$522	\$63,564	\$7,987	\$64,149
20-61- Communit					
	Revenue	\$34,006	\$1,236,147	\$638,479	\$1,194,986
	Expense	\$28,500	\$375,905	\$164,341	\$302,828
	Net	\$5,506	\$860,242	\$474,139	\$892,158
20-62- Fine Arts					
	Revenue	\$6,564	\$488,958	\$195,558	\$446,535
	Expense	\$6,634	\$100,273	\$35,356	\$84,855
	Net	(\$70)	\$388,685	\$160,203	\$361,680

June 2020 Summarized Revenue Expense Report

PARK DISTRICT of OAK PARK

		June-20	Budget YTD	Actual YTD	Prior YTD
20-63- Early Chil	ldhood				
	Revenue	\$2,083	\$303,396	\$151,769	\$283,404
	Expense	\$605	\$170,817	\$75,836	\$142,653
	Net	\$1,478	\$132,579	\$75,934	\$140,751
Total Recreation					
	Revenue	\$59,689	\$5,474,956	\$3,733,429	\$5,115,749
	Expense	\$470,826	\$4,191,523	\$2,064,033	\$2,789,697
	Net	(\$411,137)	\$1,283,433	\$1,669,396	\$2,326,052
Museum Fund					
21-00-	Revenue	\$0	\$26,564	\$27,078	\$26,662
	Expense	\$691	\$19,518	\$33,828	\$23,271
	Net	(\$691)	\$7,047	(\$6,750)	\$3,392
Special Recreation Fu	ınd				
22-00-	Revenue	\$0	\$324,861	\$321,196	\$313,833
	Expense	\$0	\$386,400	\$243,536	\$374,915
	Net	\$0	(\$61,539)	\$77,660	(\$61,082)
Special Facilites Fund	I				
25-00- Administr	ration				
	Revenue	\$0	\$0	\$0	\$0
	Expense	\$26,011	\$450,318	\$254,504	\$389,414
	Net	(\$26,011)	(\$450,318)	(\$254,504)	(\$389,414)
25-19- Pools					
	Revenue	(\$18,433)	\$708,086	\$61,579	\$672,963
	Expense	\$1,251 [°]	\$172,095	\$48,169	\$140,642
	Net	(\$19,684)	\$535,990	\$13,410	\$532,321
25-20- Rink					
	Revenue	\$39,828	\$959,796	\$469,537	\$978,842
	Expense	\$8,711	\$306,303	\$146,101	\$246,199
	Net	\$31,117	\$653,493	\$323,437	\$732,643

June 2020 Summarized Revenue Expense Report PARK DISTRICT of OAK PARK

		June-20	Budget YTD	Actual YTD	Prior YTD
25-24- Gymnastics	•				
	Revenue	\$28,937	\$665,244	\$413,724	\$679,021
	Expense	\$27,810	\$467,630	\$323,131	\$389,870
	Net	\$1,126	\$197,614	\$90,593	\$289,151
25-50- Maintenand	e e				
20 00	Revenue	\$190	\$1,175	\$1,990	\$2,340
	Expense	\$36,810	\$508,441	\$276,187	\$378,677
	Net	(\$36,620)	(\$507,266)	(\$274,197)	(\$376,337)
25-57- Concession	าร				
	Revenue	\$0	\$41,342	\$6,085	\$34,639
	Expense	\$26	\$34,015	\$5,550	\$25,506
	Net	(\$26)	\$7,327	\$535	\$9,133
Total Special Facilities					
•	Revenue	\$50,522	\$2,375,643	\$952,916	\$2,367,804
	Expense	\$100,619	\$1,938,802	\$1,053,641	\$1,570,308
	Net	(\$50,097)	\$436,841	(\$100,726)	\$797,496
Capital Projects Fund					
70-xx-	Revenue	\$0	\$2,178,025	\$726,358	\$1,260,636
	Expense	\$299,760	\$947,500	\$1,715,322	\$412,189
	Net	(\$299,760)	\$1,230,525	(\$988,964)	\$848,447
Cheney Mansion Fund					
85-00-	Revenue	\$3,700	\$170,399	\$72,464	\$176,187
	Expense	\$8,847	\$94,643	\$70,865	\$89,347
	Net	(\$5,147)	\$75,756	\$1,599	\$86,840
Non-Operating Funds					
Health Insurance Fund					
50-00-	Revenue	\$83,944	\$521,835	\$507,153	\$491,911
	Expense	\$76,875	\$516,669	\$413,306	\$399,581
	Net	\$7,068	\$5,166	\$93,847	\$92,330



Memo

To: David Wick, Chair, Parks and Planning Committee

Board of Park Commissioners

From: Jan Arnold, Executive Director

Mitch Bowlin, Director of Finance

Date: June 26, 2020

Re: Capital Improvement Plan for 2021-2025 Update



Statement

With the amount of major capital improvements that the Park District has undergone in the past few years, it is prudent to review the Capital Improvement Plan (CIP) and update it on an annual basis. An annual update of the CIP will provide a useful tool when putting together the annual operating budget.

Discussion

In construction of the CIP, staff considered factors including: location and time since the last capital improvement for that asset, pending phases of each master plan, a potential property tax freeze, the recent COVID-19 pandemic, the need to build a Community Recreation Center, and an aging Rehm Pool.

Funding for the CIP comes from property taxes (50% of the property tax increase is set aside for capital from the 2005 referendum transferred to the CIP), transfers from both Recreation and Special Facilities, as well as grants secured from various sources. The Park District strives to provide quality parks and facilities focusing on preventative maintenance where appropriate and new construction when necessary; an example would be the Carroll Center with its passive house design. The CIP has funds allocated to assist in the cost of a Community Recreation Center for the residents of Oak Park.

The 2021-2025 CIP plan includes the following large projects:

- Funds for master plan improvements at Rehm Park (OSLAD grant received), Andersen Park, and Barrie Park
- Funds for air conditioning at Pleasant Home (application submitted for Museum grant)
- Funds for additional improvements at the Dole Center, the Conservatory, and Cheney Mansion
- Funds for a portion of a Community Recreation Center (application submitted for PARC grant) and for a portion of phase 2

The Board's decision on the tax levy for 2020 may affect the timing of some of the CIP projects.

Recommendation

Staff will present the 2021-2025 CIP to the Board of Commissioners with specific discussion on 2021 projects proposed at their July 16, Regular Board Meeting.

Park District of Oak Park



2021-2025 Capital Improvement Plan



PARK DISTRICT OF OAK PARK 2021-2025 Capital Improvement Plan

BOARD OF PARK COMMISSIONERS

Sandy Lentz, President
David Wick, Vice President
Kassie Porreca, Treasurer
Chris Wollmuth, Secretary
Jake Worley-Hood, Commissioner

Principal Staff

Jan Arnold, Executive Director
Mitch Bowlin, Director of Finance
Chris Lindgren, Superintendent of Parks and Planning
Maureen McCarthy, Superintendent of Recreation
Bill Hamilton, Superintendent of Special Facilities
Diane Stanke, Director of Communications and Customer Service
Paula Bickel, Director of Human Resources

TABLE OF CONTENTS

HISTORY OF NEEDS ASSESSMENT	1
2021-2025 OVERVIEW	3
PURPOSE OF CAPITAL IMPROVEMENT PLAN	4
SELECTION AND ALLOCATION OF CAPITAL PROJECTS	4
CAPITAL IMPROVEMENTS FUNDING SOURCES	4
CAPITAL IMPROVEMENTS EXPENDITURES BY TYPE	8
CAPITAL IMPROVEMENT FUND BALANCE	9
PLANNED CAPITAL IMPROVEMENT EXPENDITURES BY LOCATION	10
SCHEDULE OF SITE MASTER PLANS AND IMPROVEMENTS	11
PARK AND CENTER IMPROVEMENTS	
ANDERSEN PARK AND CENTER	12
AUSTIN GARDENS	14
BARRIE PARK AND CE NTER	15
CARROLL PARK AND CENTER	17
CHENEY MANSION	19
DOLE CENTER	21
EUCLID SQUARE PARK	22
FIELD PARK AND CENTER	23
FOX PARK AND CENTER	24
GYMANSTICS AND RECREATION CENTER	25
HEDGES ADMINISTRATIVE CENTER	26
LINDBERG PARK	27
LONGFELLOW PARK AND CENTER	29
MAPLE PARK	31
MILLS PARK AND PLEASANT HOME	32
OAK PARK CONSERVATORY	34
RANDOLPH PARK	36
REHM PARK AND POOL	37
RIDGELAND COMMON RECREATION COMPLEX	39
SCOVILLE PARK	41
STEVENSON PARK AND CENTER	42
TAYLOR PARK	43
WENONAH PARK	44
NON-SITE SPECIFIC IMPROVEMENTS	45
APPENDIX	
COMPREHENSIVE MASTER PLAN	47
2019 COMMUNITY RECREATION SURVEY FINDINGS	87
2019 PARK REPORT CARD	184
OAK PARK PLANNING GUIDELINES FOR PUBLIC RECREATIONAL FACILITIES	185
PARK DISTRICT OF OAK PARK FACILITIES AND EQUIPMENT REPLACEMENT SCHEDULE	186

HISTORY OF THE PARK DISTRICT OF OAK PARK

The Park District of Oak Park has had a long and proud history of acquiring and developing green space and offering recreation opportunities for the residents of Oak Park. Established in 1912, the five elected commissioners who made up the first Park Board purchased the land now known as Scoville Park for \$135,637. This park, designed by Jens Jensen, an internationally renowned landscape artist, remains the "Village Green" today having been placed on the National Register of Historic Places by the United States Department of the Interior on November 21, 2002. It is the site of the World War I monument unveiled on November 11, 1925, in the presence of General C.G. Dawes, Vice-President of the United States.

Most of the land now owned by the Park District of Oak Park was purchased during the first two decades of the Park District's existence. The main use of this property was for passive recreational activities. A conservatory was erected in 1929, supplying flowers for the community flower beds as well as hosting seasonal flower shows, which are still held today. The Oak Park Conservatory was placed on the National Register of Historic Places by the United States Department of the Interior on March 8, 2005.

In 1918, a "Small Parks Commission" was appointed by the Village Board to ensure that Oak Park children had a place to "enjoy and practice organized outdoor sports." They became the Oak Park Playground Board in 1920 and began to levy a tax in 1921 to "equip, conduct and maintain playgrounds." This Board went on to purchase land for playgrounds and eventually built neighborhood centers, named after prominent children's authors, where organized recreation programs were provided. At the National Recreation Congress in October 1926, Oak Park won national recognition for programs such as the "Boys' Playground Band", a "Shelter House Design Contest" won by Oak Parker John S. Van Bergen, "Murals Contest", "Junior Art Museum", "Library on Wheels", as well as playground landscaping and beautification. Mr. Van Bergen designed many of the neighborhood recreation centers built by the Playground Commission.

In 1939, the Park District bought the property now known as Mills Park from the Herbert Mills Family. Historic Pleasant Home, designated a historic landmark in 1972, is located on this property. In 1947, the Henry W. Austin Family donated Austin Gardens to the Park District. Sometimes referred to as "the secret garden", this beautiful park has been home to Festival Theatre since 1975, the Midwest's oldest professional theatre devoted to outdoor performances of the classics. Cheney House (now known as Cheney Mansion) was presented as gift to the Park District in 1975, although it remained the private residence of Elizabeth Cheney until her death in 1985. Cheney Mansion was designed by Charles E. White, Jr. in 1913, and boasts many handsome reception rooms, six bedrooms, seven bathrooms, and separate servants' quarters. The two acres of beautifully-landscaped grounds also include a coach house and greenhouse.

For many years the Park District and Village Playground Commission operated side by side in serving the recreation needs of Oak Park residents when, in 1980, a new intergovernmental agreement merged the Recreation Department with the Park District. In 1990, the Park District became the sole provider of government-sponsored parks and recreation in Oak Park. At that time, the Park District assumed the operation and maintenance of the Village-owned recreation centers.

The voters of Oak Park successfully passed a referendum in April 2005, providing much needed funding to "Renew Our Parks," and provide clear stewardship of the parks and recreation service for the residents of the Village. In 2006, the Village transferred the titles of five of the seven recreation centers to the Park District and a 99 year use lease for the two remaining centers has been established due to underground water reservoirs located on these properties. Master plans have been completed for all of the parks, and major renovation projects have been completed or are in progress.



THE 2021-2025 CAPITAL IMPROVEMENT PROGRAM

The 2021-2025 Capital Improvement Plan (CIP) is the ninth update of the original 2005-2010 CIP. The CIP is a five-year projection of planned improvements to District's parks and facilities. The CIP provides a "blueprint" for spending priorities over a five-year period. The CIP is updated annually to ensure funding is available for needed capital improvements throughout the District during the next five years. No actual expenditures are made until they are included in the annual budget, which is reviewed and approved by the Board of Commissioners. Therefore, based on updated needs and priorities, the CIP is being updated on an annual basis.

The public has had ongoing opportunities for input on capital improvements through the site master plan processes. The public is also invited to provide comment at the beginning of every Board meeting and at the annual Public Hearing held before the budget is approved, or by contacting staff and Board members throughout the year. This CIP is made available to the public on the Park District web site, www.pdop.org, along with other planning, budgeting, and capital improvement information.

PURPOSE OF THE CAPITAL IMPROVEMENT PLAN

Continued investment in our parks and facilities is critical to the District's mission, which states, "In partnership with the community, we enrich lives by providing meaningful experiences through programs, parks, and facilities." Developing a long-range vision for park and recreation programs and services in our community has allowed the Park District of Oak Park to continue to provide the many individual, community, economic and environmental benefits that enhance the quality of life and make our community a great place to work and play.

Capital items included in the CIP are projects that have a monetary value of at least \$5,000 with a useful life of at least three years. Examples of capital projects include construction, remodeling, purchase of parks, park fixtures, buildings, and vehicles, as well as related planning and engineering costs.

Appropriations for capital improvement items lapse at the end of the fiscal year but are re-budgeted and re-appropriated as needed until the project is completed or changed. The operating and maintenance costs for capital assets, once complete, are funded through the operating budget.

SELECTION AND ALLOCATION OF CAPITAL PROJECTS

Capital projects are developed through an extensive site planning process with input from many stakeholders including the community, user groups, other government entities and partners, staff, and the Board of Commissioners. A balanced approach to improvements in the District is used that takes into consideration a) the previous schedule of when the master plan was completed, b) the last time improvements were completed at a facility, c) location of the park in the community attempting to ensure residents feel something is happening in their neighborhood geographically (south, central and north), d) grant opportunities, e) funding available compared to scope and size of project, f) staff resources, g) highest demand-greatest need determined the order of the projects, and h) scores that parks receive as part of the Park Report staff completed by staff on an annual basis.

Equipment and smaller scale capital projects may be submitted by Park District staff for review and consideration by the Executive Director and Board of Commissioners. Staff and Board meetings are held to discuss all projects, with the projects prioritized based on the District's mission, vision and values, department goals, and available funding. When requests exceed available funding in a given year, adjustments are made to scope, scheduling, or additional funding is sought. The effect of capital improvements on operating expenses is always an important consideration.

CAPITAL IMPROVEMENT FUNDING SOURCES

The District has been improving its parks and facilities through various revenue sources; some of which include property taxes, grants, debt, and proceeds from fees and charges. Sources of revenue are identified property tax, grants, debt, or operating fund transfers from the Corporate, Recreation and/or Special Facilities Funds.

	2019 Actual	2020 Projected	2021 Projected	2022 Projected	2023 Projected	2024 Projected	2025 Projected
Intergovernmental	\$1,008,954	\$0	\$0	\$0	\$0	\$0	\$0
Miscellaneous Revenue	\$107,327	\$0	\$0	\$0	\$0	\$0	\$0
Donations	\$0	\$0	\$0	\$0	\$0	\$0	\$0
Property Tax Contribution	\$978,460	\$1,397,050	\$1,429,182	\$1,443,474	\$1,472,343	\$1,501,790	\$1,531,826
Bond Issue	\$0	\$0	\$0	\$0	\$0	\$0	\$0
Operating Funds' Transfers	\$959,000	\$1,000,000	\$1,609,000	\$1,609,000	\$1,609,000	\$1,609,000	\$1,609,000
Total Revenue	\$3,053,741	\$2,397,050	\$3,038,182	\$3,052,474	\$3,081,343	\$3,110,790	\$3,140,826

Property Tax

The 2005 referendum increase of 25 cents per \$100 in equalized assessed valuation in property taxes was split between operational needs and capital projects. Annually, the amount of property tax transferred to the capital projects fund is adjusted by the CPI. For instance, the CPI for fiscal year 2021 tax year is 2.3%, and the property tax for capital projects will increase 2.3% to \$1,429,182. This increase in 2020 is due to expiring TIF districts in Oak Park in which the District will be capturing all available TIF increment.

Beginning with the 2011, tax tear levy portions of this annual levy will be used to pay the debt service on \$30 million in bonds issued for improvements at Ridgeland Common Recreation Complex, Gymnastics and Recreation Center, and the John Hedges Administrative Building. With all the bonds issued, \$2.0 million will be used annually for debt service from the property tax dedicated for capital improvements.

Property taxes are one of the primary sources of revenue for the Capital Improvement Plan. The 2021-2025 CIP assumes a 2% tax increase on an annual basis, except for a 1% increase in 2022 to account for decreased CPI due to COVID-19. In the past, there have been discussions of a property tax freeze, however this has not been discussed as much recently. If there was a freeze, it is believed to be a two-year freeze. In the first year of the freeze, the District would not be eligible for the approximately \$230,000 in additional taxes it would previously have been able to levy. The loss in property taxes would compound every year and after two years would be over \$560,000.

Grants

The District has been fortunate to have received over \$6 million in grants from several sources over the last 15 years. The District has received one (1) grant for \$2.1m from PARC and eleven (11) grants totaling over \$4m from the Open Space Lands Acquisition and Development (OSLAD) grant from the Illinois Department of Natural Resources have been awarded to the District. The OSLAD grant is available for the purpose of acquiring, developing, and/or rehabilitating lands for public outdoor recreation purposes and requires a matching contribution from the Park District. The District has identified projects for OSLAD grant submittal for each year of the CIP. The revenue from the grant has not been included in the CIP unless the grant has already been announced by the Governor of Illinois. This capital improvement plan includes an awarded grant for Rehm Park in 2020, and the District has eligible projects lined up through 2025. The projects are as follows: Andersen Park in 2023, and Barrie Park in 2024.

Debt Issues

The Board authorized issuing \$30 million in alternative revenue source general obligation bonds for major capital improvements in the District. The source of the alternative revenue to pay the debt service on these bonds will be the portion of the 2005 tax levy referendum proceeds dedicated for capital projects.

The District issued the bonds over three years in increments of \$10 million each. The bonds were for improvements at the Ridgeland Common Recreation Complex, Gymnastics and Recreation Center, and John Hedges Administrative Center. The first of the three planned \$10 million bond issues was sold on October 20, 2011, through a competitive sale monitored by the District's financial advisor, Speer Financial. The second \$10 million bond issue was sold on March 15, 2012, through a completive sale. The third \$10 million bond issue was sold on February 21, 2013, through a competitive sale.

Currently, the Park Board is exploring the refunding of the District's existing callable debt as well as including an additional \$5 million for future capital purposes. The 2011 bond series was refunded in 2019, receiving a net present value savings of 15.26% or \$1,353,070. The District is currently evaluating refunding the 2012 and 2013 series in 2020.

Operating Budget Transfer

Operating revenues generated mainly by non-tax sources are transferred to the capital improvement fund to accelerate the pace of capital improvements. These transfers are based on the District's fund balance policy, which in part states there to be a minimum fund balance for operational funds, with amounts over the minimum transferred to the CIP for capital improvements. In 2020, \$2,959,000 was budgeted to be transferred from operations. However, due to COVID-19, staff anticipated that amount to be \$1,000,000.



CAPITAL IMPROVEMENT EXPENDITURES BY TYPE

Expenditures, or projects, are identified by location and type. Types of expenditures are specific to improvements, such as vehicle and technology improvements, studies and surveys, and or master plan improvements. Some allocations represent best estimates of what a specific item, such as a replacement fire alarm system, will cost. Such cost estimates are made based on estimates provided from the site master plans and are updated based on current construction costs adjusted for inflation.

	2019 Actual	2020	2021	2022	2023	2024	2025
		Projected	Projected	Projected	Projected	Projected	Projected
Debt Service	\$0	\$0	\$0	\$0	\$0	\$0	\$0
Property Acquisition	\$0	\$0	\$0	\$0	\$200,000	\$200,000	\$200,000
ADA/Surveys	\$30,413	\$30,000	\$40,000	\$20,000	\$50,000	\$50,000	\$50,000
Future Turf Replacement	\$0	\$100,000	\$100,000	\$100,000	\$100,000	\$100,000	\$100,000
Non-site specific	\$1,180,375	\$30,000	\$40,000	\$20,000	\$50,000	\$50,000	\$50,000
Community Recreation Center		\$1,000,000	\$500,000	\$3,000,000	\$1,500,000	\$1,000,000	\$1,000,000
Vehicle/Tech/Equipment	\$0	\$100,000	\$100,000	\$350,000	\$100,000	\$100,000	\$100,000
Park/Master Improvements	\$3,340,430	\$1,244,500	\$1,775,000	\$330,000	\$225,000	\$1,225,000	\$750,000
RC (2011,12,13 Bonds)	\$0	\$0	\$0	\$0	\$0	\$0	\$0
B & G / Admin (Bond)	\$0	\$0	\$0	\$0	\$0	\$0	\$0
GRC (Bond)	\$0	\$0	\$0	\$0	\$0	\$0	\$0
Total Expenses	\$4,551,218	\$2,504,500	\$2,555,000	\$3,820,000	\$2,225,000	\$2,725,000	\$2,250,000

Property Acquisition Reserve

This is a reserve fund for land acquisition related costs (such as appraisals, environmental testing, and closing costs), which was identified as one of the community's priorities in the community attitude and interest survey. With the money set aside for a Community Recreation Center, this plan includes a one-year hiatus on putting money aside for new property.

Turf Replacement Reserve

This is a reserve fund for the future replacement of the artificial turf surfaces at Irving, Julian, and Brooks Middle Schools and the Ridgeland Common Recreation Complex.

Surveys/Studies

From time-to-time the District undertakes large scale planning projects including the Comprehensive Master Plan and studies related to facility acquisition or development. Each park also had an individual master plan that is reviewed every 10 years.

Vehicle, Equipment, and Technology Replacement

This category includes replacement of District vans and trucks as well as the Zamboni, water trailer, wood chipper, tractor, and other mobile equipment. Also, this category includes technology improvements ranging from server replacements, networking equipment, and fiber line projects. See the appendix for a schedule of vehicle replacement.

Master Plan Improvements

Once site mater plans have been approved, improvements based on these are labeled as master plan improvements. Generally, master plan improvements are not undertaken totally in one year based on the dollar cost. However, with successful grant applications, several parks have had substantial improvements towards completion of site master plans.

CAPITAL IMPROVEMENT FUND BALANCE

The District's Fund Balance Policy requires the Capital Projects Fund to not have a negative fund balance. The following chart shows the actual, estimated, and projected fund balance for the Capital Projects Fund for this CIP. The Fund balance is broken into two separate sections. The Fund Balance line is the cash on hand for capital projects not including any reserves. The Fund Balance with Property Acquisition/Field Replacement includes the reserve amounts for both property acquisition and field turf replacement.

	201	19 Actual	202	20 Projected	202	21 Projected	202	22 Projected	202	3 Projected	202	24 Projected	202	5 Projected
Total Revenue		\$3,053,741		\$2,397,050		\$3,038,182		\$3,052,474		\$3,081,343		\$3,110,790		\$3,140,826
Total Expenses		\$4,551,218		\$2,504,500		\$2,555,000		\$3,820,000		\$2,225,000		\$2,725,000		\$2,250,000
Net	\$	(1,497,477)	\$	(107,450)	\$	483,182	\$	(767,526)	\$	856,343	\$	385,790	\$	890,826
Fund Balance	\$	1,007,958	\$	900,508	\$	1,383,690	\$	616,164	\$	1,472,508	\$	1,858,298	\$	2,749,124
Fund Balance With Property Acq/Field Replacement	\$	1,817,940	\$	1,810,490	\$	2,393,672	\$	1,726,146	\$	2,882,490	\$	3,568,280	\$	4,759,106

PLANNED CAPITAL IMPROVEMENT EXPENDITURES BY LOCATION

The following table shows expenditures by location and by year from 2020-2025.

2020-2025 Capital Improvement Plan by Park						
	2020	2021	2022	2023	2024	2025
Andersen Park & Center		-			\$ 500,000	
Austin Gardens						
Barrie Park & Center					\$ 400,000	
Carroll Park & Center	\$ 800,000	\$ 120,000				
Elizabeth F. Cheney Mansion	\$ 25,000	\$ 25,000	\$ 25,000	\$ 25,000	\$ 100,000	\$ 250,000
Dole Center	\$ 25,000	\$ 25,000	\$ 100,000	\$ 100,000	\$ 100,000	\$ 100,000
Euclid Square Park						
Field Park & Center						
Fox Park & Center						
Gymnastic and Recreation Center					\$ 25,000	\$ 50,000
John L. Hedges Admin Center						
Lindberg Park						
Longfellow Park & Center						\$ 250,000
Maple Park						
Mills Park						
Oak Park Conservatory	\$ 25,000	\$ 25,000	\$ 25,000	\$ 25,000	\$ 25,000	\$ 25,000
*Pleasant Home		\$ 425,000	\$ 75,000			
Rehm Park	\$ 75,000	\$ 1,100,000				
Rehm Pool	\$ 35,000		\$ 50,000	\$ 50,000	\$ 50,000	\$ 50,000
Ridgeland Common Recreation Complex	\$ 4,500		\$ 25,000	\$ 25,000	\$ 25,000	\$ 25,000
Scoville Park		\$ 30,000				
Stevenson Park & Center		\$ 25,000				
Taylor Park			\$ 30,000			
Wenonah Park	\$ 80,000					
Randolph Park	\$ 175,000					
Non Site Specific	\$ 30,000	\$ 40,000	\$ 20,000	\$ 50,000	\$ 50,000	\$ 50,000
Community Recreation Center	\$ 1,000,000	\$ 500,000	\$ 3,000,000	\$ 1,500,000	\$ 1,000,000	\$ 1,000,000
Vehicles/Technology/Repairs/Nonsite	\$ 100,000	\$ 100,000	\$ 350,000	\$ 100,000	\$ 100,000	\$ 100,000
ADA/Surveys	\$ 30,000	\$ 40,000	\$ 20,000	\$ 50,000	\$ 50,000	\$ 50,000
Reserve for Turf Replacement	\$ 100,000	\$ 100,000	\$ 100,000	\$ 100,000	\$ 100,000	\$ 100,000
Reserve for Property Acquisition	\$ <u> </u>	\$ 	\$ 	\$ 200,000	\$ 200,000	\$ 200,000
Project Costs	\$ 2,504,500	\$ 2,555,000	 3,820,000	\$ 2,225,000	\$ 2,725,000	\$ 2,250,000

SCHEDULE OF SITE MASTER PLANS AND IMPROVEMENTS

The Park District sets high standards when designing and constructing park renovation projects to ensure that all parks receive needed improvements and are safe for the public to use. To maintain the highest standard, the Park District promotes and seeks competitive Requests for Proposals from qualified professional consultants, and competitive bids from qualified contractors.

Site Master Plans have been prepared for 18 District parks. Implementation of plans began in 2006, with Andersen Park and continues throughout this Capital Improvement Plan. Through public awareness, focus group meetings, community meetings, and online questionnaires, the planning process allows everyone in the community an opportunity to suggest what improvements are to be made to park sites and facilities. The public is also invited to provide comment at the beginning of every Board meeting and by contacting staff and Board members.

Park master plans are reviewed with the community and updated every 10 years.

The following explains the core guidelines when planning for a major capital park improvement project:

- A Request for Proposals is released to professional consultants for professional park planning services. Consultants typically include Landscape Architects, Architects, and/or Civil Engineers.
- Once a professional consultant is selected, Park District staff will meet with the consultant to introduce and discuss general site conditions and concerns, and provide pertinent information from previous studies.
- Between two and six focus group meetings are held. Those typically invited to these meetings, depending on the park location, include Park District staff and representatives from the Park District Citizen Committee, the Village or Oak Park (administration, engineering, planning, fire, and police), Oak Park School Districts, Park District sports affiliates, business associations, universal access commission, WSSRA, FOPCON, and more.
- Three to four community meetings, in conjunction with online questionnaires, are held. During these meetings, conceptual or schematic designs are discussed and refined into a final site master plan. These meetings allow the public to have active involvement in the planning process. Park District staff meets with the consultant before and after each community meeting to ensure all suggestions or recommendations are discussed and the consultant's work is progressing to an acceptable level.
- The Park Board reviews a final site master plan for approval and adoption.
- The Park District then submits a Request for Bids to hire a qualified contractor to construct the proposed improvements. Due to the cost of certain improvements, some park projects need to be phased over time.
- The Park Board reviews the bids from a qualified contractor and approves the hiring/contracting of the contractor.
- Construction begins and is monitored by the Park District Superintendent of Parks and Planning.

SCHEDULE OF MASTER PLANS 2005

Andersen Park – Reviewed October 2015 Austin Gardens – Reviewed January 2016 Carroll Park – Reviewed March 2014

2006

Field Park – Reviewed January 2015 Fox Park – Reviewed April 2014 Longfellow Park – Reviewed April 2014 218 Madison

2007

Maple Park – Reviewed June 2013 Ridgeland Common Recreation Complex

2008

Conservatory – Reviewed October 2017 Rehm Park – Reviewed September 2016 Taylor Park – Reviewed March 2017 Mills Park – Reviewed May 2017

2009

Cheney Mansion – Reviewed June 2016 Euclid Square Park – Reviewed November 2017 Randolph Park – Reviewed April 2018 Wenonah Park – Reviewed February 2018

2010

Scoville Park – Reviewed March 2018 Lindberg Park – Review in September 2018

2011

Stevenson Park – Review 2021

2013

Rehm Pool – Review 2023

2015

Barrie Park – Review 2025

Andersen Park and Center

History

Acquired in 1916, the park is named after children's author Hans Christian Andersen and includes a center originally designed by John S. Van Bergen. The center has been significantly modified over the years. The play equipment was previously renovated in 1985.

Past Improvements

The site master plan for Andersen Park was completed in January 2006, and updated in 2014. Initial improvements were completed in September 2006. These improvements included new playground equipment, splash pad, roll hill, walkways, drinking fountain, bicycle rack, security lighting, replacement fencing, woven willow dome, interpretive signage, landscaping, and decorative paved seating areas. In

1.3 acres at Hayes & Division

2006, Andersen Center improvements were also made including roof repair and lock and door replacement. An upgrade of the local fire alarm system was completed in 2008, which replaced the circa 1965 system. The new system allows for constant fire/smoke detection and direct communication alerts to emergency agencies. Replacement park benches were installed in 2008. Center improvements in 2010, made the restrooms accessible when no staff is present, and addressed small-scale maintenance needs (e.g., painting, tuck pointing, tile replacement). In 2011, a new exterior accessible restroom was constructed for the Center. There was aesthetic and deferred maintenance improvements completed at Andersen Center in 2018 including a new roof and interior upgrades.

Current Features

This small neighborhood park currently features a multi-purpose field, two age-appropriate playground areas, a splash pad, roll hill, walkways, and seating areas including chess tables, drinking fountain, bicycle rack, and restrooms in Andersen Center.

Future Improvements

Final master plan improvements are scheduled for 2024, on the south end of the park. These improvements include seating areas, play spaces, and fencing. The entrances and walkways will improve the aesthetics of the park. Multi-purpose field improvements would include field grading, improved spectator seating, signage and bike racks. In 2018, the large elm on the south side of the park had to be removed, that opened up the space and will allow for improvements to the west and south side of the facility. The 2015 master plan update provides for an alternative if the tree was lost. Additionally, improvements include additional shade, outdoor fitness equipment, and playground replacement.

Andersen Park and Center - Continued

Benefits

Capital improvements to Andersen Park will enhance the field environment, improve safety, and improve the aesthetic value of the park and facility. The walkways will also create greater accessibility to the park.

	Projected	Capital Improvement Plan										
Andersen Park & Center	2020	2021	2022	2023	2024	2025						
Master Plan Review	-	-	-	-	-	-						
Building Improvement	-	-	-	-	-	-						
Park Improvements	-	-	-	-	500,000							
	-	-	-	-	500,000							



Austin Gardens

<u>History</u>

Henry W. Austin, Jr. donated the land for Austin Gardens to the Park District in 1947, on the condition that it remains a public park bearing the Austin family name. The District officially received ownership of the property upon the death of Mrs. Austin in 1954. The park includes a wildflower woodland habitat first planted in 1970, by members of the League of Women Voters, as well as pathways and hundreds of trees. Since 1975, Austin Gardens has been used as a performance space by the Oak Park Festival Theatre. A Trust for Austin Gardens is held by the Oak Park-River Forest Community Foundation and has a value of close to \$500,000. Proceeds of the trust can be used for extraordinary maintenance and recreation activities.

3.64 acres at Ontario & Forest



Past Improvements

The site master plan for Austin Gardens was completed in 2005, and updated in 2016. Construction of improvements began in October 2007, and included path improvements, new benches, landscaping, trash receptacles, fencing, electrical upgrades, lighting, and an irrigation system for the wildflower area. A multi-purpose Environmental Education Center, discovery garden and other improvements such as walkways, landscaping, and signage were completed in 2016.

Current Features

The park includes a wildflower woodland habitat first planted in 1970, by members of the League of Women Voters, as well as walkways, a drinking fountain, hundreds of trees and an area for a Festival Theatre stage. The Environmental Education Center provides educational opportunity for residents and will be used for day camp programs. The discovery garden is a natural habit that utilizes rainwater to help irrigate the park. The signage creates additional educational components and the mile markers will be used by walkers for fitness tracking.

Future Improvements

No future improvements are planned.

	Projected	Capital Improvement Plan				
Austin Gardens	2020	2021	2022	2023	2024	2025
Master Plan Review	-	-	-	-	-	-
Building Improvement	-	-	-	-	-	-
Park Improvements	-	-	-	-	-	-
	-	-	-	-	-	-

Barrie Park and Center

History

The 0.9 acre site at the southwest corner of Lombard and Garfield was acquired in 1932, and named for the children's author James Barrie. It includes a center originally designed by Arthur B. Maiworm. The adjacent 3.3 acre park was acquired in 1965, and had been the site of a manufactured gas plant from 1893-1931. Soil contamination was discovered in 1999, and remediation was undertaken through a coordinated effort by the Park District, Village of Oak Park, ComEd, and NiCor. Cleanup and restoration took place from 2001-2005. Barrie Center is located on top of a Village underground potable water tank. A master plan was created for Barrie Park in 2015, which includes future upgrades to the playground, sled hill, and the addition of a natural play area.

4.22 acres at Lombard & Garfield



Past Improvements

Improvements to Barrie Park, done through the remediation project and completed in 2005, included new ball fields and a multi-use sport field with irrigation, a sled hill, walkways, playground equipment, and patio. Near the center, improvements included a new tot lot, sport courts, and an accessible ramp. Other improvements in both locations included benches, drinking fountains, bicycle racks, landscaping and lighting. In 2006, improvements to Barrie Center included roof repair, lock and door replacement, and creation of storage spaces to secure equipment. In 2007, these center improvements were completed. In March 2008, improvements included making the restrooms ADA accessible and creating both interior and exterior access, upgrading restroom fixtures, upgrading ventilation systems, creating a customer service kiosk, replacing railings, improving common areas, and reorganizing office workspace. An upgrade of the local fire alarm system was completed in 2008, which replaced the system installed in 1965. The new system allows for constant fire/smoke detection and direct communication alerts to emergency agencies. Created a master plan in 2015, for the park.

Current Features

Current features include restrooms at Barrie Center, a multi-purpose field, a soccer field, one baseball field, a sport courts facility (for basketball, volleyball, tennis and inline hockey), three age-appropriate playground areas (2 at Barrie Park and 1 at Barrie Center), a sled hill with a storage area for utilities and maintenance equipment built into the base, and drinking fountains. Barrie Park athletic fields are irrigated.

Barrie Park and Center - Continued

Future Improvements

Based on community input, the District plans to make improvements to the playgrounds, ball fields, sports courts, and other improvements such as a picnic area and more welcoming entrance at the north corner. Improvements to the reservoir/sports courts was completed in 2019, to include six designated pickleball courts and new surfacing. Improvements are slated for 2024, for the playgrounds.

Estimated Operating Costs

The improvements will help to decrease some of the ongoing maintenance costs in the short-term.

Benefits

These improvements will help to improve the park and facility amenities and use of the park.

	Projected	Capital Improvement Plan				
Barrie Park & Center	2020	2021	2022	2023	2024	2025
Master Plan Review	-	-	-	-	-	-
Building Improvement	-	-	-	-	-	-
Park Improvements	-	-	-	-	400,000	-
	-	-	-	-	400,000	-

History

Acquired in 1916, the park is named after children's author Lewis Carroll and includes a center originally designed by John S. Van Bergen. The center has been significantly modified over the years. The northern part of Kenilworth Street was vacated by the Village in 1960, to expand the park and connect it to the Lincoln School grounds, creating roughly five acres of total open space.

Past Improvements

The site master plan for Carroll Park was completed in December 2005, and updated in 2014, with the cooperation of Elementary School District 97; initial improvements were completed in September 2007. These improvements included new playground equipment, a drinking fountain, walkways, landscaping, and



additional security lighting. In coordination with the Village of Oak Park, the Kenilworth cul-de-sac was rotated 90 degrees to the southwest to gain more play space. In 2007, Carroll Center improvements were also made including roof repair and lock and door replacement. An upgrade of the local fire alarm system was completed in 2008, which allows for constant fire/smoke detection and direct communication alerts to emergency agencies. Two properties adjacent to Carroll Center were purchased on Kenilworth Avenue and turned into added green space for this park in 2008 and 2009. Center improvements in 2010, made the restrooms accessible when no staff is present and addressed small-scale maintenance needs (e.g., painting, tuck pointing, tile replacement). In 2014, Master plan improvements to ball field and spectator areas including west side walkways were completed to create a continuous walking path. Additionally, an education classroom area was installed east of the Recreation Center. The ball field improvements included new backstops, diamond and multi-purpose field grading, player and spectator areas improvements that include covered player benches, spectator seating, signage and bike racks. In 2019, the Park District began construction of an addition to the Carroll Center. The addition is to add space for preschool and afterschool as well as provide the largest individual room in the District's portfolio. The addition was constructed the capital funds from the District as well as a grant of \$577,800 from the Illinois Clean Energy Community Foundation to construct the building as passive design. The facility will now generate more energy than it uses. It has six geothermal wells, solar panels, triple-pane windows, a rain garden and extensive insulation to create our most energy efficient building. Additionally, the playground was renovated to include swings, play structure and forever lawn surfacing.

Current Features

Current features include a baseball field, a multi-purpose field, playground for 2-5 year olds, drinking fountain and restrooms in Carroll Center.

Carroll Park and Center - Continued

Estimated Operating Costs

The new facility will provide a reduction of energy cost to the District.

Benefits

These improvements will provide additional programming space and modernize the building to meet the needs of those programs.

	Projected	Capital Improvement Plan					
Carroll Park & Center	2020	2021	2022	2023	2024	2025	
Master Plan Review	-	-		-	-	-	
Building Improvement	800,000	-	-	-	-	-	
Park Improvements	-	120,000	-	-	-	-	
	800,000	120,000	-	-	-	-	

Cheney Mansion

History

Cheney Mansion was designed in 1913, by Charles E. White, Jr. for the Sharpe family. It has six bedrooms, seven bathrooms, many reception rooms, a ballroom, coach house, and greenhouse on two acres of landscaped grounds. It was purchased in 1922, by Andrew and Mary Dole and inherited by their niece, Elizabeth Cheney, who deeded it to the Park District in 1975. The Park District took ownership of the property in 1985. It was designated an Oak Park Landmark by the Village of Oak Park in 2004. Cheney Mansion is currently used for Park District programs such as cooking classes and special events, and as a rental facility for the public. The mission of Cheney Mansion is "to provide a unique venue for recreation programs, special activities and community events for the enjoyment of Oak Park residents and is a distinctive locale for private meetings and celebrations."

2.20 acres at Euclid & Ontario



Past Improvements

The boiler and external walkway pavers were replaced in 2006. Major renovations were made in 2007, in preparation for the 2007 Oak Park River Forest Infant Welfare Society's Designer Showcase House. Improvements included roof and gutter replacement; tuck pointing of chimney and exterior elevations; repair of the exterior stucco; and exterior painting. Interior renovations include a remodeled kitchen; replacement kitchen hood vent; fire alarm upgrade; and interior finishes to all rooms. A new wooden fence was erected on the east end of the property and the wrought iron fence surrounding the Mansion was repaired and restored. Improvements were made to the coach house to make it a better rental property and lead paint was removed from the fire escape staircase. In fall 2009, a site plan was developed for the grounds surrounding Cheney Mansion which focused on improving accessibility to the first floor. This plan was updated in 2016. A feasibility study, to fully assess the condition of the Cheney Greenhouse, was completed in 2010. Master plan improvements began in the late fall of 2011, and concluded in spring 2012. Improvements included main entry identifying signage, main entry sidewalk improvements, an accessible walkway with improved landscaping from the main entry to the house solarium, a new south garden access walkway leading to the back patio area, and a new walkway to the north garden area. In 2013, through a generous donation the waterfall garden on the south of the property was restored. In 2014, the greenhouse was restored and made into a functional space to be used as part of rentals on the property. In 2020, the entrance off the alley was widened to better accommodate catering vehicles.

Current Features

Current features include a historic home, coach house, and decorative gardens around each. The home and grounds are used for Park District programs and private rentals.

Cheney Mansion – Continued

Future Improvements

Smaller improvements are slated for 2021 to 2025 to address needs from the Historic Property Facility Assessment. Boiler improvements as well as the installation of irrigation are slated for 2023.

	Projected	Capital Improvement Plan					
Cheney Mansion	2020	2021	2022	2023	2024	2025	
Master Plan Review	-	-	-	-	-	-	
Building Improvement	25,000	25,000	25,000	25,000	100,000	250,000	
Park Improvements	-	-	-	-	-	-	
	25,000	25,000	25,000	25,000	100,000	250,000	



Dole Center

History

Dole Learning Center was built in 1926, and donated to the Village of Oak Park in 1939, by Andrew and Mary Dole, who also owned Cheney Mansion. The Village used it as a library branch for several decades and added recreational programming in the late 1970s. Dole Center underwent a major renovation in 2002, which made the building ADA accessible. In addition to the Village, the Oak Park Library and Park District occupy parts of Dole Center through an intergovernmental agreement and all three entities contribute to a sinking fund for the utility costs, janitorial services and maintenance of the building. The Park District purchased Dole Center from the Village of Oak Park in 2019.

Building at Augusta & Cuyler



Past Improvements

In 2006, a partition was built on the third floor to create a sound barrier between two dance studios. In 2017, security cameras were upgraded to increase the safety of this facility.

Current Features

This property has offices, restrooms, and a drinking fountains. There are also classroom spaces for seniors and fitness programming.

Future Improvements

After the District purchased the property, the District started making large scale improvements to the facility including flooring, electrical, plumbing, and HVAC. Additional items for the future include: tuck pointing, ext. concrete, and window work. Many of these improvements will continue in 2022-2025.

Estimated Operating Costs

No additional operating costs are expected.

Benefits

This Center continues to benefit the District as an asset for after school, fitness, arts and senior programming.

	Projected	Capital Improvement Plan				
Dole Center	2020	2021	2022	2023	2024	2025
Building Improvements	25,000	25,000	100,000	100,000	100,000	100,000
	25,000	25,000	100,000	100,000	100,000	100,000

History

Acquired in 1929, the park was originally called New South Park, or Park #9, but was subsequently named after the adjacent street.

Past Improvements

The tennis courts were replaced in 1979, and resealed in 2008. The playground equipment was replaced in 1998. A site master plan was created in 2009, and updated in 2017. The site master plan process for Euclid Square began in 2009, resulting in recommended improvements separated into three phases. Completed in spring 2011, master plan improvements focused on complete renovation of the ballfield and the southwest corner of the park. New walkways on the southern half of the park, landscaping, a bicycle rack, drinking fountain and benches are also part of this project. The Park District received a \$100,000 Department of Commerce and Economic Opportunity grant for the ballfield improvements. In 2017, improvements included a continuous walking path, new playground with rubberized surface, new tennis courts and fencing, rain garden and small sled hill. \$400,000 of the project was funded through the OSLAD grant program.



Current Features

Current features include an age-appropriate playground area, a baseball field, a multi-purpose field, four tennis/pickleball courts, soccer field, and drinking fountain.

Future Improvements

The 2017 master plan update calls for the addition of a year round restroom structure. This project is currently not scheduled in the CIP.

	Projected	Capital Improvement Plan				
Euclid Square Park	2020	2021	2022	2023	2024	2025
Master Plan Review	-	-	-	-	-	-
Park Improvements	-	-	-	-	-	-
	-	-	-	-	-	-

History

Acquired in 1916, the park is named after children's author Eugene Field and includes a center originally designed by John S. Van Bergen. The center has been significantly modified over the years. Woodbine Avenue between Berkshire and Division was vacated by the Village in 1960 to expand the park and connect it to the Mann School grounds, creating roughly five acres of total open space.

Past Improvements

The site master plan for Field Park was completed in May 2006, with the cooperation of School District 97. Master plan improvements began in August 2007, and were completed in April 2008. A \$399,000 Illinois Department of Natural Resources Open Space Lands Acquisition and Development Grant partially funded



these improvements, which included new playground equipment, a bocce court, splash pad, shelter, new walkways, renovated and expanded baseball and soccer fields, a new vehicular drop off near the Center, installation of an irrigation trunk, new benches, drinking fountains, bicycle racks and landscaping, including the addition of many new trees. In 2007, Field Center improvements including roof repair and lock and door replacement. An upgrade of the local fire alarm system was completed in 2008, which allows for constant fire/smoke detection and direct communication alerts to emergency agencies. Center improvements in 2010, made the restrooms accessible when no staff is present and addressed small-scale maintenance needs (e.g., painting, tuck pointing, tile replacement). In 2011, a new exterior accessible restroom was constructed for the Center. Irrigation was added in 2013, to the sports fields. In 2014, the District reviewed the master plan for Field Park and Center with the community. An underground cistern was added in 2017, to capture the water from the splash pad and reuse through the irrigation system on the fields. In 2018, the playground surface was replaced as well as a natural planting area was installed.

Current Features

Current features include two age-appropriate playground areas, a splash pad, a bocce court, shelter, seating area with benches and chess tables, walkways, two baseball fields, a multi-purpose field, drinking fountain, native planting area, and restrooms in Field Center.

Future Improvements

The Center will need to be addressed in the next 5-8 years as it has exceeded its life expectancy. This project is currently not scheduled in the CIP.

	Projected	Capital Improvement Plan				
Field Park & Center	2020	2021	2022	2023	2024	2025
Master Plan Review	-	-	-	-	-	-
Building Improvement	-	-	-	-	-	-
Park Improvements	-	-	-	-	-	-
	-	-	-	-	-	-

Fox Park and Center 1.54 acres at Oak Park & Jackson

History

Acquired in 1922, the park is named after William H. Fox, who served on the Park Board of Commissioners from 1919-1925. It includes a recreation center built in 1966.

Past Improvements

The site master plan for Fox Park was completed in January 2007, and updated in 2014. Center improvements completed in 2008, included making the restrooms ADA accessible and creating both interior and exterior access, upgrading restroom fixtures, upgrading ventilation systems, replacing railings, remodeling the kitchen and activity space, adding storage space, creating a customer service kiosk, improving common areas, and reorganizing office workspace. Master plan improvements to the north end of the park, completed in spring 2009, included new playground equipment, restored splash pad area with added accessibility, a ramp to gain access to the restrooms, a new north entranceway to the center, a walkway all the way around the center, and a renovated entryway plaza on the south side of the center with additional seating. Other improvements included benches, drinking fountains,



bicycle racks, landscaping, and lighting. The "sunken area" was brought up to grade in order to accommodate these features and create accessibility. In 2011, the windows for the center were replaced. Ballfield improvements were made to the backstops, player and spectator areas, and seating during 2014. Additionally, bench seating was added to the perimeter of the park, shaded seating at the sand play area, and irrigation was installed for the sports field. In 2016, the retaining walls and entry steps were renovated to match existing with new walls, structure, railings and copings.

Current Features

Current features include two age-appropriate playground areas, a splash pad, baseball field, multi-purpose field, drinking fountains, seating with benches and chess tables.

Future Improvements

Currently no projects are slated for Fox Park.

	Projected	Capital Improvement Plan				
Fox Park & Center	2020	2021	2022	2023	2024	2025
Master Plan Review	-	-	-	-	-	-
Building Improvement	-	-	-	-	-	-
Park Improvements	-	-	-	-	-	-
	-	-	-	-	-	-

<u>History</u>

Acquired in 2011 for \$980,000, the 25 Lake Street property was previously owned by Aldi, Inc., the grocery chain. The Park District Board approved building a gymnastics facility, which resulted in the current gymnastics center moving out of its location at 218 Madison Street in 2013.

Past Improvements

In early 2012, the existing building operated by Aldi, Inc. was demolished. Construction for the new facility started in fall 2012, and was completed in 2013. The Parks Foundation purchased an art sculpture in 2017, which was installed in 2017, named Blue Woman in the Twilight.



Current Features

The Gymnastics and Recreation Center includes expanded gym floor space and equipment, a studio room, two multi-use rooms, staff offices, restrooms, spectator viewing areas, and parking with a drop-off zone.

Future Improvements

The replacement of the floor on the first floor is needed in 2024, to ensure the facility stays up the standard the District has set.

	Projected	Capital Improvement Plan				
Gymnastics and Recreation Center	2020	2021	2022	2023	2024	2025
Building Improvement	-	-	-	-	25,000	50,000
	-	-	-	-	25,000	50,000

History

Acquired in 1986, 218 Madison was built in the 1930s and formerly housed an automobile dealership. In 2001, the building, which houses administrative offices, program registration, the buildings and grounds headquarters (including vehicle storage) and the District's Gymnastics Center, was named after John L. Hedges, Park District Executive Director from 1980 to 2000.

Past Improvements

Renovations made from 2001 to 2006, reorganized office workspaces, converted storage space into offices, streamlined the customer service and registration area, converted lighting fixtures to energy-saving models, and replaced roof trusses in the Gymnastics Center. A Facility Improvement Study conducted in 2006, focused on improvements to the existing facilities on a short-term (1 to 3 years)



basis with an emphasis on the Buildings and Grounds and Gymnastics Center. The Study identified needed structural repairs such as replacement of roof trusses, reconstruction of the basement ceiling, masonry repair, ventilation system replacement, and roofing replacement. The District was actively pursuing the relocation of one or all of the following: Administrative offices, the Gymnastics, and/or the Buildings & Grounds functions. In 2011, the Park District purchased the 25 Lake Street property, with the Board approving moving the gymnastics program to it. An architectural firm was hired for validating the cost of moving gymnastics to 25 Lake Street, and expanding Building and Grounds and renovating Administration at 218 Madison. In 2013, the gymnastics programs were relocated to the new Gymnastics and Recreation Center. In 2015, the District completed a redevelopment of both the buildings and grounds space as well as the administration area. These improvements provide buildings and grounds the work space needed and brought the entire building up current code.

Current Features

This facility is used for Park District administrative offices and buildings and grounds.

Future Improvements

No future improvements are slated

	Projected	Capital Improvement Plan				
Admin/Buildings & Grounds	2020	2021	2022	2023	2024	2025
Building Improvement	-	-	-	-	-	-
	-	-	-	-	-	-

History

Acquired in 1925, this park was originally called "Green Fields" but was subsequently named after Gustav A. Lindberg, the first Superintendent of Parks at the Park District of Oak Park. The land had previously been used as a refuse dump. In 1972, the Oak Park River Forest Community Foundation established the Presidential Walk in Lindberg Park with the planting of 17 sugar maples, one for each of the 17 former Village of Oak Park Presidents. This tradition continues with a new tree planted as each village president ends their term in office. One of the ballfields is named for Merritt Lovett, a former Park Board Commissioner.

Past Improvements

In the late 1990's, the gardens were restored to their original layout as designed in the 1930's by Mr. Lindberg. This project was a joint effort between the Garden Club of Oak Park and River Forest and the Park District of Oak Park with funding from the Illinois Department of Natural Resources. The original design had included water gardens and roses transplanted from gardens dismantled after Chicago's Century of Progress World's Fair in 1934. Other improvements completed in 2000, included remodeling the comfort station and concession stand, resurfacing the tennis courts, installing irrigation under the fields, and replacing 120 trees. The tennis courts



were resealed in 2009. A site master plan for Lindberg was completed in fall 2010, and updated in 2018. Identifiable needs included adding paths on the north and east sides to complete a walkway around the park, replacing backstops and fencing, improving security lighting, renewing the comfort station, improving field drainage, and adding "health-walk" medallions around the park. In 2014, with the help of a \$400,000 OSLAD grant, the District was able to complete improvements to the sports fields, added a picnic shelter and new playground, and improved the tennis courts and walkways. In 2015, landscaping work on the west side of the Trial Gardens took place to create a wonderful wildlife refuge.

Current Features

The park features a comfort station with restrooms, an age appropriate playground area, two baseball fields, two multi-purpose fields, three tennis courts, picnic pavilion, a native prairie plant garden, and a drinking fountain. Lindberg Park athletic fields are irrigated.

<u>Lindberg Park - Continued</u>

Future Improvements

The last aspect of the Master Plan is to remove asphalt paths and replace with concrete paths. Installation of shade structures for the player's benches as also been requested. These projects are currently not scheduled in the CIP.

	Projected	Capital Improvement Plan					
Lindberg Park	2020	2021	2022	2023	2024	2025	
Master Plan Review	-	-	-	-	-	-	
Park Improvement	-	-	-	-	-	-	
	-	-	-	-	-	-	



History

Acquired in 1920, the park was named after the American poet, Henry Wadsworth Longfellow. The recreation center was built in 1966, in the same style as Fox Center.

Past Improvements

The site master plan for Longfellow Park was completed in February 2007. Center improvements completed in 2008, included making the restrooms ADA accessible and creating both interior and exterior access, installing an elevator, upgrading restroom fixtures and ventilation systems, creating a viewing area for the upper level program room, creating a customer service kiosk, improving common areas, and reorganizing office workspace. In 2008, replacement of the Center's air conditioning system was also completed. In 2011, the windows were replaced in the Center.



Park master plan improvements constructed in 2008, included new accessible and creative playground equipment, a new splash pad, a ramp to gain access to the restrooms, a new north entranceway to the center and art walk, a walkway around the center, and a renovated entryway plaza on the south side of the center with additional seating. Other improvements included benches, drinking fountains, bicycle racks and landscaping and lighting. The "sunken area" north of the center was filled in and a new full-sized basketball court with spectator area was installed. The play areas were relocated from the northwest corner of the park to a more central location allowing for parental monitoring of both the playground and the ball field. Sand volleyball courts were relocated to Rehm Park. At the southeast corner of the park, a brick ballfield plaza was created and a drinking fountain and bicycle rack were added. A significant percentage of this project was funded through grant dollars. Irrigation was installed on the sports fields in 2013. In 2014, improvements were made to the ball field and spectator areas. In 2016, the entry retaining walls and ADA ramps were re-built & a new roof was installed to allow for the addition of solar panels in 2017 and 2018. In 2016, a cistern was installed to collect water from the splash pad and repurpose that water for the irrigation of the sports fields.

Current Features

Current features include two age-appropriate playground areas, a splash pad, one baseball field, one multi-purpose field, one basketball court, two tennis courts that also convert into a temporary outdoor ice rink in the winter, walkways, seating with benches and chess tables, bicycle racks, drinking fountains, and restrooms in Longfellow Center. The Center is now accessible via a new elevator on the north side of the building. An above ground cistern was installed to capture water from the splash pad and rain water and treat that for use for irrigation and 30 solar panels.

Longfellow Park and Center - Continued

Future Improvements

The Park District will make improvements to the tennis courts in 2025.

Estimated Operating Costs

These updates should lower some of the costs associated with the upkeep of the courts and make them more playable.

	Projected	Capital Improvement Plan				
Longfellow Park & Center	2020	2021	2022	2023	2024	2025
Master Plan Review	-	-	-	-	-	-
Building Improvement	-	-	-	-	-	-
Park Improvements	-	-	-	-	-	250,000
	-	-	-	-	-	250,000

History

Acquired in 1921, the linear park was formerly railroad property.

It was originally called Park #6 or Perennial Gardens for the formal plantings installed there, but was later renamed for the adjacent Maple Street. A comfort station was built in the center of the park around 1960. Renovations in the early 1980s added new landscaping and curving walkways. The playground equipment was replaced in 1998.

Past Improvements

The tennis courts were resurfaced in 2002. Ballfield backstops were renovated and safety cages were added in 2005, when the infields were realigned. Many trees have been replaced in Maple Park in recent years. The master plan was completed in November 2007. Initial master plan



improvements, starting in the summer 2010 and finishing in spring 2011, included removal of the three tennis courts and one old basketball court in the center of the park. Two new lighted tennis courts were located on the south end of the park. The vacated land in the center was landscaped as an open meadow, and a new continuous walkway was created along the east side of the park to fully connect the north and south ends. An off leash dog area was installed. The District completed improvements including a new playground, climbing boulders, new picnic shelter, additional walkways to provide a continuous walking path as well as improvements to the two ball field to include new backstops, fencing, diamond and multi-purpose field grading, player and spectator areas with new player benches, signage, resurfaced tennis courts including pickle ball stripes, and bike racks in 2016. Improvements to the comfort station originally slated for 2014, occurred in 2016. In 2017, the park was renovated to include a picnic pavilion, update ballfields with amenities, walking look and new playground with rubberized surface.

Current Features

Current features include a comfort station with restrooms, two age-appropriate playground areas, two baseball fields, two multi-purpose fields, two lighted tennis/pickle ball courts, picnic pavilion walkways, seating, drinking fountain, climbing boulders, and bicycle racks.

Future Improvements

No future improvements are planned.

	Projected	Capital Improvement Plan					
Maple Park	2020	2021	2022	2023	2024	2025	
Master Plan Review	-	-	-	-	-	-	
Park Improvement	-	-	-	-	-	-	
	-	-	-	-	-	-	

Mills Park and Pleasant Home ("John Farson House")

History

Acquired in 1939, the historic John Farson House, known as "Pleasant Home", is a National Historic Landmark designed in 1897 by architect George W. Maher. Outbuildings on the attendant grounds were subsequently razed and Mills Park has been maintained as open space for many years. Pleasant Home was used for decades as a community center and is now also rented out to the public for events. The Pleasant Home Foundation offices are located in the home. Additionally, since the 1960s, the museum and offices of the Historical Society of Oak Park and River Forest have been located in the home. The organizations provide daily tours (free on Fridays) and educational programming for the community.

4.43 acres at Pleasant & Home



Past Improvements

Major projects from 1939 to 1990 include rebuilding of two front porch plaster medallions, restoration of one of Maher's urns, remodeling of the restrooms, replacement of some windows, removal and replacement of front walkway and steps, and on-going exterior painting and roof repair. A comprehensive existing conditions report on the home was conducted in 2002, and subsequent restoration and repair has included rebuilding the entire roof structure and most gutter systems; restoration of the library and great hall fireplace; restoration of the front fence entry; addition of an accessible lift at the west elevation; repair of the living room fireplace, front door, sun porch door and threshold; and boiler room mold abatement. In 2005, the restoration of the front entry fence was completed with the support of the Rotary Club of Oak Park and River Forest. In spring 2009, masonry repair was completed on all four sides of the house and also the chimneys. In late 2009, the interior walls of the first floor rooms were painted to their original colors. The development of a site master plan for Mills Park began in late 2008 and updated in 2017. Identifiable needs included renovation of fencing, ADA-accessible walkways through the park, natural discovery areas, and landscaping.

Restoration of the ornamental steel fencing along the east and north sides of the park and the creation of two new entryways into the park was completed in 2011. The Park District had applied for a \$300,000 grant from the Illinois State Museum Department for the fence renovation; however the application was denied. In 2011, the boiler system and fire alarm at Pleasant Home were replaced. Master plan improvements in 2011/2012 include new entryways into the park and various walkways through the park, allowing pedestrian access to the east, west, and north sides of the park. The Park District applied for and was awarded a \$400,000 State of Illinois OSLAD grant to help fund these improvements, which complete the site master plan. Additionally in 2011, lead remediation was completed around the perimeter of the Pleasant Home. There were also improvements to the lower level restrooms in the Pleasant Home. In 2016, the 2nd and 3rd floor were renovated with refurbished floors, plaster repairs, painting, and plumbing work. In 2018, the roof was returned to a clay tile roof and the two front door stain glass panels were restored with the help from the Pleasant Home Foundation.

Mills Park and Pleasant Home - Continued

Current Features

The open grounds of the park surround the historic home.

Future Improvements

Funds are allocated in 2021, to install air conditioning at the Pleasant Home. No work is slated for Mills Park during this plan.

Estimated Operating Costs

The air conditioning would be an additional cost annually for electric of approximately \$15,000.

Benefits

The air conditioning would help preserve the home as well as make it possible to run more programs in the facility during the summer months.

	Projected	Capital Improvement Plan				
Mills Park and Pleasant Home	2020	2021	2022	2023	2024	2025
Master Plan Review	-	-	-	-	-	-
Building Improvement	-	425,000	75,000	-	-	-
Park Improvements	-	-	-	-	-	-
	-	425,000	75,000	-	-	-

Oak Park Conservatory 0.80 acres at Garfield & East

History

The Conservatory began as a community effort in 1914, to provide a place to house exotic plants that residents collected during their travels abroad. The present Edwardian-style glass structure, built in 1929, houses a botanical collection of more than 3,000 plants, some of which date back to the Conservatory's founding. Over the years, the building fell into neglect. In 1970, a drive to preserve this unique resource began. In 1986, the Friends of the Oak Park Conservatory were incorporated to provide fundraising, educational programs, and other volunteer supports. In June of 2000, the Conservatory Center addition was opened to provide expanded space and facilities for educational programming, operations and public events. In 2004, the Oak Park Conservatory was designated an Oak Park Landmark, and was added to the National Register of Historic Places in 2005.



Past Improvements

In 2002, a major lead abatement project was completed in the Fern Room with the assistance of grants from the FOPCON and the Illinois Department of Natural Resources Museum Grant Program. In 2006 and 2007, lead abatement was accomplished in the Desert Room and the East Growing House. Additional upgrades were made to the East Growing House to improve growing conditions including new mechanical vent controls, a modern heating system, a retractable shade device, environmental controls, and new rolling benches for more efficient use of growing space. FOPCON provided \$12,000 in grant funds to towards the cost of the shade device. Glazing work in the historical entrance was also completed. A back-up generator was installed in 2007. Exterior doors were replaced in March 2008. Improvements, similar to those in the East Growing House, were completed for the West Growing House in 2009. Improvements to the Tropical House, including lead abatement and other upgrades were completed in 2011. A site master plan for the Conservatory site was completed in 2009 and updated in 2017. Initial site master plan improvements were completed in 2011, with construction of a new outdoor garden, named in memory of Herbert M. Rubinstein, a long-time Conservatory supporter and volunteer. Significant donations were received from the Friends of the Oak Park Conservatory, private donors, and the Rubenstein family to fund the garden project. In 2012, the boiler system at the Conservatory was completely replaced and the dryvit walls were repaired. In 2013, the window in the tropical room were repaired to provide a proper seal. Improvements to the Garfield entrance including a new nature playground area named after former Oak Park resident Elyse Jacobson. This work was funded heavily by the Friends of the Oak Park Conservatory totaling \$210,000. Also in 2015, the north base walls of the Conservatory were redone as well as the main entrance to the Conservatory. In 2016, ventilation and heating system upgrades to the Fern and Desert Rooms were completed as well as environmental automation control upgrades for the all greenhouses. In 2018-2019, the Conservatory had solar and water harvesting systems added with a \$100,000 grant from Green Mountain Sun Energy.

Current Features

The facility has three display rooms for the public, two growing houses, one meeting room, administrative offices for the Conservatory and Friends of the Oak Park Conservatory staff, decorative outdoor garden, and a children's discovery garden.

Oak Park Conservatory - Continued

Future Improvements

Projects are planned in all years of the Capital Improvement Plan to address needs from the Historic Property Facilities Assessment that was completed in 2018. These projects include windows, lighting, and other smaller projects.

Estimated Operating Costs

These projects should improve the energy efficiency of the building leading to reduced energy costs for the building.

	Projected	Capital Improvement Plan					
Oak Park Conservatory	2020	2021	2022	2023	2024	2025	
Master Plan Review	-	-	-	-	-	-	
Building Improvement	25,000	25,000	25,000	25,000	25,000	25,000	
-	25,000	25,000	25,000	25,000	25,000	25,000	

Randolph Park

<u>History</u>

The parcel occupied by Randolph Park and the adjacent open parcel to the east at Randolph and Oak Park Avenue were acquired by Village of Oak Park in 1924. Randolph Tot Lot was conveyed to the Park District in 2006, and the property to the east was transferred in 2009, doubling the size of the park. This land and other similar strips along Randolph Street were set aside for rail stations along the "Dummy line railroad" into Chicago that was never developed. It is a small neighborhood playground for children under eight years old with play equipment, a sand feature, berm, and water fountain.



Past Improvements

The playground equipment was last replaced in 1991. A site master plan for Randolph Park, including the land east of the alley, was completed in 2009 and updated in 2018, with \$400,000 allocated for master plan improvements in 2010. These improvements included replacement of the playground equipment, benches, and trash receptacles. The adjacent District-owned parcel to the east of the playground received improvements to create a passive area with benches, chess tables and landscaping. The alley also received upgrades to create a link between the two sides of the park. A donation was received from the adjacent apartment owner to fund the ornamental fencing and gates near their property. In 2020, the Park District installed its first outdoor fitness pieces. Also minor improvements were made to the west side by adding man-made mounds, friendship swing, and a cozy dome.

Current Features

Current features include one age-appropriate playground area, a passive area, seating with benches and chess tables, drinking fountain and bicycle rack.

Estimated Operating Costs

These improvements have minimal operating cost totaling approximately \$500.00 per year.

	Projected	Capital Improvement Plan					
Randolph Park	2020	2021	2022	2023	2024	2025	
Master Plan Review	-	-	-	-	-	-	
Park Improvements	175,000	-	-	-	-	-	
	175,000	-	-	-	-	-	

Rehm Park and Pool 6.51 acres at Garfield & East

<u>History</u>

Acquired in 1913, Rehm Park was originally called "South Park" but was subsequently renamed after Colonel Arthur D. Rehm, a member of the Park District's first Board of Commissioners and its second Board President. The original park was designed by Jens Jensen, although little of Jensen's design remains. The play train has been at Rehm playground since at least 1960. An outdoor pool was constructed in 1966, and quickly became a regional destination. While remediation was taking place at Barrie Park in 2001, Rehm hosted the "Temporary Barrie Center" double-wide trailer north of the diving well.



Past Improvements

Playground equipment was replaced in 2002, as part of the Barrie Park remediation agreement with ComEd. In 1996, pool repairs included renovation of all decks and piping, creation of a zero-edge entry, addition of a wading pool and sand play, and improvements to concessions. Additional pool repairs in 1999-2000, included replacement of the sand filter equipment and lockers. Minor gutter repair was undertaken in 2006. A site master plan for Rehm Park was completed in 2008. The stairs to the platform diving boards were repaired in 2009. In 2009, two competitive play sand volleyball courts were constructed, replacing two courts previously located in Longfellow Park. In 2010, the pool filter system was replaced, and new shade structures and a burglar/fire alarm were installed. Master plan improvements started in 2011, with a total of \$250,000 allocated for improvements. Improvements included a revised play train foundation and track, a new train storage tunnel, playground surfacing, walkways, fencing and landscaping. A pool master plan is being completed in 2014.

Current Features

Current features include a pool with three changing space, zero depth entry, two sand volleyball courts, two age-appropriate playground areas, a self-propelled play riding train, two tennis courts, a multi-purpose field, gaga pit, and parking lot.

Future Improvements

At Rehm Pool, two projects are slated. In 2020, money has been set aside to shore up the diving well shell. In 2022, maintenance needs include gutter repairs, entrance access, diving well maintenance and other maintenance needs. At Rehm Park in 2020 a restroom facility will be added to eliminate the need for the porta potties. Installation of a pavilion would also occur as well as the replacement of the aging playground and addition of game tables. The District received an OSLAD grant in 2020, for project work at Rehm Park that will be performed in 2021, and Rehm Pool had funding allocated in 2022-2025, for continuous improvement based on the age of the facility.

Rehm Park and Pool - Continued

Estimated Operating Costs

The maintenance improvements are intended to help lower ongoing maintenance costs that are currently just fixing the issues in the short term.

Benefits

The improvements to Rehm Park will finish the master plan improvements for that park. Capital improvements to Rehm Park and Pool will improve the comfort and safety of patrons, improve the aesthetic value of the facility and add additional amenities that do not currently exist.

	Projected	Capital Improvement Plan					
Rehm Park & Pool	2020	2021	2022	2023	2024	2025	
Master Plan Review	-	-	-	-	-	-	
PoolImprovement	35,000	-	50,000	50,000	50,000	50,000	
Park Improvements	75,000	1,100,000	-	-	-	-	
·	110,000	1,100,000	50,000	50,000	50,000	50,000	

Ridgeland Common Recreation Complex

<u>History</u>

Acquired in 1912 from Charles B. Scoville, the site was known as the "Old Cricket Grounds". In 1914, the site was doubled with the acquisition of a former public service company storage yard to the west between Elmwood and Scoville. Ridgeland Common was named for the adjacent street and was designed by Jens Jensen, although little of Jensen's design remains. In 1923, toboggan slides and a skating pond were built. In 1929, a memorial to the Spanish American War was erected at the behest of veterans and in 1936, comfort stations were built. The pool, building, and outdoor ice rink were constructed in 1962, with the pool soon used as a cooling



tower for the ice rink making these two features necessarily operate in opposite seasons. A roof was built over the ice rink in 1965, and the District's first lighted baseball fields were installed to the west of the rink which now has irrigation systems. Two basketball courts, a handball court, and sled hill were also built along the railroad tracks at this time. In 1982, the rink was fully enclosed and heated, the front entrance was moved to its current location, and the pool filters were replaced. In 2007, the ice arena was renamed after Paul Hruby, long-time hockey coach and mentor to many Oak Park skaters. In the 1980s, the east baseball field was named in recognition of Vince Dirks, long-term president of the Oak Park Youth Baseball Association at that time. The multi-purpose room was named after Fred L. Comstock, a Park Commissioner in the 1930s. Ridgeland Common is the Park District's flagship facility.

In 2007, an Existing Conditions Study was completed, including a comprehensive physical evaluation of the site and analysis of all mechanical, structural, architectural, and civil/yard piping systems. The Study concluded that Ridgeland Common is physically and functionally obsolete, requiring extensive renovation within five years that would cost over \$9 million, and no longer meets the community's modern space programming needs. In late 2007, several of the ice rink's 242 cooling pipes failed and were repaired at a cost of nearly \$70,000, delaying the opening of the rink.

Completed in 2008, a site master planning process for Ridgeland Common, that established consensus on components that will be included in the redesigned Ridgeland Common Park, including a permanent dog park on the site and moving the building to the west side of the park to take advantage of the Village-owned parking garage located on OPRF High School property. The process also left the District with many unanswered questions due to the projected cost of a renovation. Out of the three site plans developed, the projected cost of the least expensive plan was \$38 million, which is not obtainable without a voter-supported referendum. This plan calls for a new facility similar in function to the current 6.06 acre park site and facility while taking into consideration today's design standards and meeting all regulatory compliance requirements such as ADA and codes. It also corrects the currently undersized ice arena and the sled hill is removed.

Ridgeland Common Recreation Complex - Continued

In November 2011, Nagle Hartray Architecture was hired to design the renovation for the facility. Construction improvements started early 2013, and were completed by June 2014. This process included the demolition of the facility, excluding the roof and associated support structure. The facility opened in 2014, with a full sized ice rink, new administrative space, two multipurpose rooms, four locker rooms, and all new pool and rink mechanicals.

Past Improvements

In 1985, the original ice refrigeration system was replaced. Major pool renovations were completed in 1996, including deck and pipe replacement, zero edge entry to the wading pool, and spray feature addition. During construction, an evaporative condenser was used for one ice rink season and still remains on the upper deck. In 2000, ADA accessible bathrooms were built, office spaces were reconfigured, and hockey locker rooms were added to reduce wear and tear on the other locker rooms. The main pool pump was replaced in 2002, and the motor was rebuilt. In 2006, a temporary dog park was created beside the train tracks adjacent to the sled hill and the parking lot and staging area west of the Hruby Ice Arena was resurfaced. In 2007, improvements to the flooring, air conditioning, storage, and paint in the Comstock Room were completed and the indoor soccer artificial turf used on the rink in the summer was replaced. In 2013, the old Ridgeland Common was demolished, except for the roof, which was salvaged as part of the new Ridgeland Common Recreation Complex. In 2014, the RCRC was opened to the community including a full sized ice rink, new administrative space, two multipurpose rooms, four lockers rooms, and all new pool mechanicals. A 256 kW solar array was added to the facility in two phases from 2017 and 2019 through the solar lease agreement with Realgy Energy.

Current Features

Current features include a pool and ice arena, two multipurpose rooms, administrative areas including registration, four lockers rooms for hockey and swimming one lighted multi-purpose field with two baseball fields, batting cages, dog park, and parking lot.

Future Improvements

Replacement of portions of the rubber floor in the skate changing area are scheduled for 2020.

	Projected	Capital Improvement Plan					
Ridgeland Common Recreation Complex	2020	2021	2022	2023	2024	2025	
Master Plan Review	-	-	-	-	-	-	
Building Improvement	4,500	-	25,000	25,000	25,000	25,000	
Park Improvements	-	-	-	-	-	-	
·	4,500	-	25,000	25,000	25,000	25,000	

Scoville Park 3.98 acres at Oak Park & Lake

History

Acquired in 1913, Scoville Park was named after Charles B. Scoville, the previous owner of the land and an advocate for the creation of the Park District. It was the first park built after the creation of the Park District in 1912. It serves as a village green with the installation of a "Liberty" flag pole in 1915, a World War I monument dedicated by the Vice President of the United States in 1925, and bronze marker noting the location of the home of Joseph Kettlestrings, the first white settler in Oak Park. Scoville Park was originally designed by Jens Jensen and is one of the parks that retain the most of Jensen's design. The southeast corner features a replica of a fountain originally designed by sculptor Richard Bock and architect Frank Lloyd Wright. The play equipment was last replaced in 1991. In partnership with the Village of Oak Park and the Library, Grove Avenue was vacated in 2001 and a new plaza was constructed adjacent to the park. Scoville Park was added to the National Register of Historic Places in 2002.



Past Improvements

A bust of Percy Julian, a world-renowned chemist, humanitarian, and Oak Park resident, was installed in 2003, to celebrate his life and contributions. The tennis courts was resurfaced in 2005 and resealed in 2008. New benches were installed in 2007. The World War I memorial was fully restored in 2009/2010, at a cost of \$320,000. The comfort station doors were replaced in 2010. A site master plan for Scoville Park was developed in 2010 and updated in 2018. Identifiable needs include renovating the southeastern entry plaza and area near the library entrance, improving the walkways and planters, creating a formal plaza area around the WWI memorial, evaluating possibilities for the performing stage, and replacing the playground equipment. Master plan improvements began in 2012, with the assistance of a Park and Recreation Activity Grant in the amount of \$1.6 million. These improvements completed the site master plan developed in 2010, which includes updated entryways, tennis courts, plantings, and a permanent bandstand. In 2019, additional perianal planting were added to the lake street planting bed as well as two game tables between the library and Scoville Park.

Current Features

Current features include a comfort station with restrooms, an age-appropriate playground area, three tennis courts, drinking fountain and an open space used for summer concerts and events.

Future Improvements

Comfort stations improvements are needed at the park.

	Projected	Capital Improvement Plan					
Scoville Park	2020	2021	2022	2023	2024	2025	
Master Plan Review	-	-	-	-	-	-	
Park Improvements	-	30,000	-	-	-	-	
	-	30,000	-	-	-	-	

History

Stevenson Park was acquired by the Village of Oak Park in 1916, and named after author Robert Louis Stevenson. The Park District entered into a 99-year lease agreement with the Village in 2006, rather than purchasing the property outright, because the park contains two underground water reservoirs. The center was built in 1965. The second water reservoir was installed in the eastern part of the park in 2002. Other park features include a baseball diamond, multi-purpose field, and a skateboard activity area.

Past Improvements

The play centers were relocated and renovated, and fencing, lighting, and landscaping were renovated in 2003. A skate park and three half basketball courts were built on top of the new reservoir in 2004.

Improvements to the ballfield made in 2007, included improved drainage and new walkways leading to the field for improved ADA accessibility. Stevenson Center was renovated in 2007, to replace electrical and plumbing systems, replace restroom fixtures, replace lower level windows, provide functional and secure staff office areas, and improve the overall condition of this recreation center. A teen center opened in the lower level of the center in early 2008, and later closed in 2014, and replaced with a preschool play area. The District pursued but did not receive Community Development Block Grant funding in 2008. The skate park received new ramp equipment in 2009. In 2011, security cameras were installed and the windows were replaced in the Center. In 2014, the Village had to complete improvements to the underground water reservoir and an intergovernmental agreement was struck to replace the field turf at that time as well as the District installing irrigation and expanded the fence on the north side of the field. In 2017, the roof was replaced as well as the boiler. In 2019, the Park District applied for an OSLAD grant to replace the playground, add a kickwall, table tennis and game tables as well as improving the entrance to the Park and creating a walking loop. This work was completed and the park reopened in spring of 2020.

Current Features

Current features include a baseball field, one multi-purpose field, two age-appropriate playground areas, a skate park, three half basketball courts, and a facility with restrooms, an indoor playground, and a multi-purpose room for various Park District programs.

Future Improvements

No future improvements are planned at Stevenson Park.

	Projected	Capital Improvement Plan				
Stevens on Park & Center	2020	2021	2022	2023	2024	2025
Master Plan Review	-	-	-	-	-	-
Building Improvement	-	-	-	-	-	-
Park Improvements	-	25,000	-	-	-	-
·	-	25,000	-	-	-	-

<u>History</u>

Acquired in 1914, Taylor Park was originally called "North Park" but was subsequently named after the first President of the Park Board of Commissioners, Henry A. Taylor. Taylor Park was designed by Jens Jensen and still retains some of Jensen's original design. The park sits on the edge of a moraine from the remains of what was once glacial Lake Chicago.

Past Improvements

Taylor Park was identified as a potential site for a dog park during the 2006 Dog Park Site Master

Plan process. The comfort station windows were replaced in 2007. The site master plan process was completed in 2008, and updated in 2017. Master plan improvements, completed in 2011, include replacement/expansion of the existing playground with ADA accessible equipment; tennis courts replacement; installation of an open air shelter and new walkways in the interior of the park; and the establishment of a wetland-bioswale area to resolve drainage problems within the park site. New park landscaping was also added. In 2010, the District successfully received a State of Illinois Open Space Lands Acquisition and Development Grant from the Illinois Department of Natural Resources in the amount of \$400,000 to help fund these improvements. In 2014, the District installed irrigation for the playing surfaces. A new drainage system was installed with a donation from AYSO in 2017. The District also extended the Fen area to help with drainage and added native plantings to the area.

Current Features

The park currently features a comfort station with restrooms, six lighted tennis courts, a multi-purpose field, a soccer field, one age-appropriate playground area, a sled hill, and one group picnic area. Taylor Park is irrigated.

Future Improvements

Comfort stations improvements are needed at the park.

	Projected	Capital Improvement Plan					
Taylor Park	2020	2021	2022	2023	2024	2025	
Master Plan Review	-	-	-	-	-	-	
Park Improvements	-		30,000	-	-	-	
	-	-	30,000	-	-	-	

History

This playground was acquired in 1962, and is named for the adjacent street.

Past Improvements

The playground equipment was last replaced in 1991. A site master plan was created in 2009, and reviewed in 2018. Construction of the improvements started in fall 2009, and was completed in spring 2010. Recent improvements included replacement of the playground equipment, installation of resilient rubber surfacing, new benches, walkway, drinking fountain, trash receptacle, ornamental fencing and landscaping. In 2020, the Park District removed the sand box and installed swings as well as created man-made mounds for the children to enjoy.



Current Features

Current features include an age-appropriate playground area, seating with benches and a chess table, and a drinking fountain for people and dogs.

	Projected	Capital Improvement Plan					
Wenonah Park	2020	2021	2022	2023	2024	2025	
Master Plan Review	-	-	-	-	-	-	
Park Improvements	80,000	-	-	-	-	-	
	80,000	-	-	-	-	-	

Non-Site Specific Improvements

The Park District plans for a number of non-site specific capital expenditures. These non-site or expenditures that occur in several parks or at several facilities include urban forestry management, technology improvements, and vehicle replacement. Urban forestry, per the District's Environmental Policy, states that one of the Park District's primary goals is to manage our trees by maintaining, preserving, conserving, and improving the existing tree population in our parks. The District recognizes the immense value of its trees, which provide residents and visitors to our village with beauty, shade, cooling and enhanced air quality, as well as reduction of storm water run-off and atmospheric carbon dioxide.

District vehicles are replaced according to the schedule included in Appendix E. The schedule reflects the useful life of each vehicle and a replacement plan designed to minimize excessive maintenance costs by replacing vehicles in a timely manner. Technology and any capital equipment replacements are included in this line item.

The studies/plans/ADA line item includes a needs assessment for a future gymnasium facility and completion of the updates to park master plans. The District's policy is to review all master plans every 10 years and many of the District's master plans are reaching that age. The line also includes any smaller ADA improvements to locations that are not seeing master plan improvements.

The non-site specific is for projects that do not fall into an existing category in the CIP. In 2020 - 2025, the \$8 million in total is the District's amount set aside for the building of a Community Recreation Center; \$6M for phase 1 and \$2M for phase 2.

The plan also calls for the District to put \$200,000 in reserve on a yearly basis based on the available funding in that year. Putting this money in reserve it prepares the District for any opportunities that may arise. This plan has a hiatus of the property acquisition in 2020, due to the work being done towards a Community Recreation Center. The District puts money aside for future replacements of artificial turf surfaces. The District will now have four surfaces that normally need to be replaced every 10 years. The District is responsible for 50% of the cost at Irving, Julian and Brooks, and 100% at Ridgeland Common. The \$100,000 per year ensures the District will have the funds available when the surfaces are due for replacement.

	Projected	Capital Improvement Plan				
Non-Site Specific	2020	2021	2022	2023	2024	2025
Vehicle & Equip Replacement	100,000	100,000	350,000	100,000	100,000	100,000
Non-Site Specific	30,000	40,000	20,000	50,000	50,000	50,000
Community Recreation Cenenter	1,000,000	500,000	3,000,000	1,500,000	1,000,000	1,000,000
Studies/Plans/ADA	30,000	40,000	20,000	50,000	50,000	50,000
Reserved for Future Turf Replacement	100,000	100,000	100,000	100,000	100,000	100,000
Reserved for Property Acquisition	-	-	-	200,000	200,000	200,000
	1,260,000	780,000	3,490,000	2,000,000	1,500,000	1,500,000

APPENDIX



Park District of Oak Park

Executive Summary

In 2014, the Park District of Oak Park undertook a process to update its Comprehensive Master Plan to create a series of recommendations that will guide decision making and investments over the next 10 years. The last Comprehensive Master Plan, completed in 2004, provided direction that led to the much needed funding referendum, the improvement and modernization of most of the District's parks, the building of the Gymnastic & Recreation Center, and the renovation of Ridgeland Common.

Like the previous plan, this Comprehensive Master Plan will support the Mission, Vision and Values of the Park District and should serve as a living document that provides the foundation for future plans and addresses the changing needs of the Community.

Park District of Oak Park Mission Statement

In partnership with the community, we enrich lives by providing meaningful experiences through programs, parks, and facilities.

PDOP Vision Statement

We strive to exceed the needs of our diverse community with a collaborative and innovative approach

PDOP Values

Values identify the main tools that will be used to accomplish the mission and vision:

- Partnerships: We will work collaboratively with others in our community
- Responsible Leadership: We will create a high performing, engaged, and accountable organization
- Integrity: In all that we do, we will adhere to moral, honest, and ethical principles and work toward accessibility and inclusion
- Innovation: We will continuously try new methods and ideas, adapt services according to trends, and continuously improve processes in order to exceed the needs of our customers
- Sustainability: the District will endure through renewal, maintenance, stewardship and stability in all aspects of operation

Planning Process

The planning process, led by a team of consultants, started in early 2014 and began with focused community outreach and engagement, project promotion, and dialogue facilitation. At the same time, the team conducted a comprehensive inventory of parks, facilities, and programs owned or managed by the Park District, noting needs and opportunities for further study. The team's analysis was supplemented by the completion of a statistically valid community needs assessment survey. Based on the input from community dialogue, the survey results and the analysis conducted, the team developed and tested a range of master plan recommendations.

The refined list of recommendations and steps needed to implement them make up the core of the Comprehensive Master Plan. The recommendations have been organized into seven categories:

- Parks & Open Space
- Recreation Facilities & Buildings
- Programming
- Marketing
- Organization & Planning
- Administration, Maintenance & Operations
- Funding

Additionally, the recommendations have categorized based on timing as either:

- Short-term (1 to 3 Years)
- Mid-term (4 to 7 Years)
- On-going



Short-term goals will be among the first items that the Park District will focus on, following the adoption of this plan. Short-term goals include:

- Enhance District Signage to consistently communicate park rules and the District brand
- Conduct a Feasibility Study for an Indoor Recreation Facility to evaluate if a new facility can be realistically accomplished and supported by the community
- Improve Adult Fitness Programming to increase participation, especially among adults, who are a growing sector of the population
- Improve Environmental Education
 Programming to capitalize on existing and future District facilities and amenities and to respond to a common community value
- Implement Recommendations from the Branding Study to further awareness of the Park District and better communicate its brand
- Collect, Analyze & Use Maintenance Data to identify opportunities to efficiently maintain and improve the quality of the District's parks and facilities
- Identify Opportunities to Engage Parks
 Foundation to build capacity for accomplishing
 initiatives that help the District enrich livability
 within the community

The Park District of Oak Park is well-positioned to continue to fulfill its mission of enriching the lives of the residents of the community. However, responding to the changing needs and desires of the community requires PDOP to change as well. By following and revisiting the recommendations detailed in this plan over the next 10 year, the Park District will be able to evolve with the community, providing the high level of service that Village residents have come to expect.

Previous Plans and Reports

The Park District of Oak Park has worked diligently over the years to self-evaluate and plan for the future. The Comprehensive Plan process is not intended to re-create any previous efforts, but instead to build upon them and supplement the analysis and outputs of these efforts with current data and information. The following is a summary of the plans, studies and reports that were reviewed as part of the Comprehensive Planning Process.

2004 Comprehensive Master Plan

The previous Comprehensive Master Plan for the Park District established a baseline understanding of the District at the time and a series of recommendations for moving forward. The process included stakeholder and focus group interviews as well as an Attitude and Interest Survey. Key elements that came from this Plan included a referendum that established the Park District with a secure line of financing that provided funding for much-needed capital work. This led directly into the process of developing and implementing Master Plans for all of the parks to address deficiencies within the parks.

2005-2011 Park Master Plans

A series of plans and exhibits detailing the master plans for all parks within the District (with the exception of Barrie Park) which were completed in 2005. Many of the plans identify phasing of improvements, and all of the parks have had at least the initial phase implemented.

2010 Community Attitude & Interest Survey

An update to the Community Attitude & Interest Survey conducted as part of the 2004 Comprehensive Plan. The survey helped to evaluate progress from the 2004 Plan and to specifically identify the community's preference for repair and upgrading the existing Ridgeland Common building.

2010 Population Report

A report that analyzes age and gender distribution per Census tract in the Village based on the 2010 Census results. Generally, the demographic analysis compared to the 2000 Census shows a stable, but aging, population with a reduction in population in the 20 to 24 year old age range. It also highlights specific shifts per Census tract.

2012 Conservatory Report

A summary report for the Conservatory for 2012. The report provides an overview of expenses, revenues, visitor statistics, facility improvements and plans for the future. The Conservatory draws more than half of its visitors from outside of Oak Park.

2011/2012 Gymnastics Facility & Operations Report

A report providing background on the operations of the gymnastic program, including programs, registration, risk management, training and revenue and expenses. This report was developed prior to the transition to the Gymnastics & Recreation Center and discusses opportunities to capitalize on the new facility.

2012 Annual Programming & Participation Report

A report identifying the strengths, weaknesses and trends within Park District programs to help understand needed improvements and assist with program decision making. The report shows that revenues have grown in many of the categories. Specific programming categories, such as ice and fitness/martial arts, were impacted by changes to the facility or departure of a specialized instructor. Otherwise, the report indicates that significant management and monitoring of the programs has resulted in overall improvements.

2012-13 Rink Report

A report for the final season of the Ridgeland Common indoor ice rink prior to its closing for renovation. The report identifies decreased registration, participation and rentals, potentially due to the pending closing. However, revenue was still shown to exceed expenses.

2013 Budget

A report on the financial condition of the Park District and budget items for 2013. Major investments planned included the completion of the Gymnastics and Recreation Center, the start of construction of the new Ridgeland Common, continued technology improvements, completion of the Scoville Park renovations and increased investment in outdoor athletic fields through the hiring of a sports field manager and purchasing of new field maintenance equipment.

2013 Comprehensive Outdoor Athletic Field Development & Operation Plan

A report on the District's athletic fields and operations. Includes an assessment of all Park District and local school district athletic fields, including capacity and demand analysis. The report includes recommendations for improvements, changes in maintenance operations and useage guidelines, such as rotation of the fields and maximum use of each field.

2013 Pool Report

A report on the 2013 pool season. Due to the temporary closing of Ridgeland Common for renovation, and an abundance of cool and rainy days, registration and attendance were down from previous years. Additionally, expenses exceeded revenues for the season. The report lays out plans for changes to better meet budget goals and a transition plan for the 2014 season as Ridgeland Common reopens.

2013 Teen Center Report

A report identifying the number of visits tracked during drop-in hours at the Teen Center at Stevenson Park, leading to the recommendation that the Teen Center be closed for drop-in hours at the end of 2013.

2013 Facility Availability Study

A series of charts that detail the availability, expressed as a percentage, of all individual rooms and facilities within the Park District, as tracked for the 2013 calendar year. These charts show that many of the facilities have significant availability depending on the time of day and day of the week.

2013-15 Strategic Plan

A report that establishes the mission, vision and values of the Park District as well as strategic initiatives, goals and objectives for the three year period of 2013 to 2015. These strategic initiatives, goals and objectives are used for benchmarking and justifying budget decisions moving forward.

2014 Brand Strategy Report

A report on the brand strategy process and recommendations. This process studied the alignment of the visual identity of the Park District with the message it communicates and its mission. The study identified recommendations for the District's brand and identity, marketing mix and messaging. Specifically, it provided recommendations for new marketing messages for the overall Park District, as well as targeted messages for Ridgeland Common, Cheney Mansion and the Conservatory.

2014 Budget

A report on the financial condition of the Park District and budget items for 2014. Major investments planned included the completion of the Ridgeland Common, continued technology improvements, a comprehensive update to the District's park rules signs, increased allocation of resources to help maintain playing fields, standardization of district camps to a one-week format and full-year operation of the Gymnastics and Recreation Center.

2015-19 Capital Improvement Plan

A document identifying the five-year projection of planned capital improvements to Park District, including the planned budget and benefits related to planned expenditures.

Village & Other Plans

2012 Madison Street Corridor Plan

The Madison Street Plan developed a vision for this key east-west Village corridor. In specific, it identifies a Node at Oak Park Avenue and calls out that the Village-owned site at the northeast corner of Madison Street and Oak Park Avenue should be redeveloped as some kind of destination use, citing an athletic facility as one of the possible options.

I-290 Eisenhower Expressway Study

In addition to the District's reports and studies, the on-going planning and design process for improvements to the I-290 Eisenhower Expressway was also reviewed. As there are four District parks or facilities - Barrie Park, Rehm Park, The Conservatory and Wenonah Park - adjacent to the Eisenhower, there are significant potential impacts from modifications to the road. However, the Illinois Department of Transportation (IDOT) has clearly defined that all improvements will be contained within the existing "trench" and no land acquisition will be necessary.

2014 Envision Oak Park - A Comprehensive Plan for the Oak Park Community

In 2014, the Village released its updated Comprehensive Plan to guide the Village over the next 15-20 years. The Plan divides its goals and objectives into 11 categories. There are several that specify the Park District as a key partner, including:

- Arts & Culture
- Parks, Open Space, & Environmental Features
- Environmental Sustainability

The Park District currently supports and seeks to advance many of the goals and specific objectives within these categories. However, as a Village document, it is intended that the Village take an active leadership role in moving these goals forward on a community-wide basis and in partnering with other agencies.

John L. Hedges Administrative Center

FACILITY GRADE

OVERALL

EVALUATION SCORE CARD	9 Functionality	Condition Assessment	Positive Revenue	Comparison - PDOP Facilities	Comparison - Other Districts	AGGREGATE RATING
ON	llity	nt		on - lities	on - tricts	2

218 Madison Street



FUNCTIONALITY

- 1. Storage space is at a premium. Wherever space allows, storage for essential items has been created. Overall, there is not enough space.
- 2. Space is cut up and doesn't flow well.
- 3. ADA audit has been completed; items are being addressed.
- 4. Existing elevator is small.
- 5. Admin office space is not adequate and spread throughout the building.
- 6. The size of the maintenance garage is not adequate for all needs. Most everything for the maintenance department is stored here including seed which has caused a rodent problem.

AESTHETICS

 Fair to poor – exterior and interior design elements which were added during recent renovations are not consistent with the character of the original building and detract from the overall appearance.

CONDITION OF INTERIOR FINISHES

- 1. Finishes are outdated.
- 2. Drywall surfaces don't tolerate abuse well.

BUILDING ENVELOPE & STRUCTURE

 The building has been renovated multiple times and is in reasonably good condition with the exception of the roof structure over the gym and maintenance garage. Since roof insulation was added during a past renovation, snow doesn't melt as rapidly, builds up, and overstresses the roof trusses.
 As a corrective measure, reinforcement has been added to the trusses.

Summary

The John L. Hedges Administrative Center and maintenance facility has served the District well, but has potentially reached the end of its useful life. It was originally built as a car dealership in the 1920's. It has functional limitations with physical and structural challenges including ADA accessibility limitations, mechanical and electrical inadequacies, shortage of storage, and no on-site parking. The gymnastics program was recently moved to a new site and the former gym area is now used for storage.

LIFE SAFETY ISSUES - BUILDING

- 1. No fire sprinkler system.
- 2. The open, non-compliant stair does not provide a protected means of egress.

UTILITIES, MECHANICAL & ELECTRICAL SYSTEMS

- 1. It was reported that the HVAC system is worn out and has exceeded its expected useful life; it's inefficient and loud. System zoning has also been an issue there are inconsistent temperatures throughout the building.
- 2. Electrical capacity is limited; lighting in gym and garage are operated by the electrical panel circuit breakers.

Andersen Park


824 North Hayes Avenue

1.3 acres

OVERALL PARK GRADE

B

VALUATION CORE CARD	Athletic Fields / Courts	Playgrounds	Paths and Walkways	Passive Green Spaces	Seating Areas	Bathrooms	Drinking Fountains	TOTAL SCORE
МN	81	87	80	N/A	88	100	83	87



Park History

Acquired in 1916, the park is named after children's author Hans Christian Andersen and includes a center originally designed by John S. Van Bergen. The center has been significantly modified over the years. The play equipment was previously renovated in 1985.

Evaluation Notes

The park is in good condition with some small issues. There is repair needed for storm damage of the fence along the alley on the eastern property line. The walk on the west side of the building suffers from ice issues created by snow melt from the roof re-freezing at night. Permeable paving should be considered as solution. The splash pad was noted as having unexpectedly high water usage. The field is fenced along three sides and there is some use as a de facto dog run. A secondary entrance point in the northeast corner could deter this use as well as make the park more accessible. Constructing a paved connection, from the seating area to the playground would improve the area where the lawn is worn from heavy use.

Planned Improvements

2018

2014			
2015			
2016			
2017			

Park Amenities

Transportation Amenities	
Number of VehicleParking Spaces	N/A
Access to Dedicated Bike Route	Planned Bike Lane
Number of Bike Racks	1
Distance to Train Station	1.2 mi (Austin-Green)
Bus Stop at Site	Austin & Division (70, 91)
Distance to Bus Stop	0.2 mi

Distance to Bus Stop	0.2 mi
Active Recreation Amenities	
Multi-Use Field	Yes
Baseball / Softball Field	
Basketball Court	
Tennis Court	
Sand Volleyball Court	
Outdoor Ice Rink	
Playground	Yes
Splash Pad	Yes
Outdoor Pool	
Skate Park	
Dog Park	

Notes: Play Equipment for 0-5 yrs; Play Equipment for 5+ yrs

Sled Hill


Park Structures	
Community Center	Yes
Public Restrooms	Yes
Pavilion	
Other	Chess Tables



Andersen Center 824 North Hayes Avenue









Summary

The Andersen Park Center is located at the northeast corner of the District and is similar to the centers at Field and Carroll Parks. It was originally built in the 1920's and renovated in 1965 at which time a brick veneer was added to the exterior wall face.

If any of the centers are removed from the District's inventory, this center should receive strong consideration.

FUNCTIONALITY

1. The center operates primarily as a preschool building.

AESTHETICS

1. The exterior is acceptable.

CONDITION OF INTERIOR FINISHES

1. (The tour did not involve entering the building.)

BUILDING ENVELOPE & STUCTURE

1. The roof is in good condition.

LIFE SAFETY ISSUES - BUILDING

1. The stair is not compliant with current standards.

UTILITIES, MECHANICAL & ELECTRICAL SYSTEMS

1. Systems are generally in good condition and easy to manage.

SITE

1. The concrete walk/stoop behind the building has settled.

Austin Gardens

167 Forest Avenue
3.64 acres

OVERALL PARK GRADE

B

/ALUATION	Athletic Fields/ Courts	Playgrounds	Paths and Walkways	Passive Green Spaces	Seating Areas	Bathrooms	Drinking Fountains	TOTAL SCORE
S	N/A	N/A	86	78	N/A	N/A	100	86



Park History

Henry W. Austin, Jr. donated the land in 1947 on the condition that it remains a public park bearing the Austin family name. Thewildflower woodland habitat was planted in 1970 by the League of Women Voters. Since 1975, Austin Gardens has been used as a performance space by the Oak Park Festival Theatre. A Trust for Austin Gardens is held by the Oak Park-River Forest Community Foundation.

Evaluation Notes

The overall condition of the park is high. Intense use that the lawn receives from when the theatre operates makes it hard to maintain grass in certain areas. Some settling has occurred in the paver sections of the walkway, which is scheduled to be addressed as part of the master plan implementation in 2015. Additional maintenance attention should be given to turf management within this park in the future.

Planned Improvements

2014

2015 Environmental learning center and associated improvements

2016

2017

2018

Park Amenities

Transportation Amenities	
Number of VehicleParking Spaces	N/A
Access to Dedicated Bike Route	Planned Bicycle Boulevard
Number of Bike Racks	2
Distance to Train Station	0.4 mi (Harlem-Green)
Bus Stop at Site	Forest/Ontario (305)
Distance to Bus Stop	0.0 mi

Active Recreation Amenities

Multi-Use Field

Baseball / Softball Field

Basketball Court

Tennis Court

Sand Volleyball Court

Outdoor Ice Rink

Playground

Splash Pad

Outdoor Pool

Skate Park

Dog Park

Sled Hill

Notes: n/a

Park Structures

Community Center

Public Restrooms

Pavilion

Other

Nature Area, Public Art, Seasonal Performance Space

Yes



Elizabeth F. Cheney Mansion

220 North Euclid Avenue

OVERALL FACILITY GRADE

B



FUNCTIONALITY

- Given the historical nature and adaptation of the mansion to a public building, there are multiple deficiencies with which to deal when hosting an event.
- The mansion is used for public functions three to four per week, and mostly in the summer.
- 3. There is no elevator access to the third floor, the location of the ball room. Therefore, accommodations must be made in other areas of the mansion.
- 4. The ball room has a relatively low ceiling.
- 5. Kitchen was redone in 2007.
- 6. It was noted that continuous refinement to the operation is necessary.
- 7. The greenhouse has been repurposed and an accessible toilet room was added.

AESTHETICS

1. The mansion is wonderfully preserved and provides a valuable contribution to the community.

CONDITION OF INTERIOR FINISHES

- 1. Good condition.
- 2. Lead paint abatement is needed, especially in the basement.

BUILDING ENVELOPE & STRUCTURE

- 1. The roof was recently redone.
- 2. Masonry is in excellent condition.

Summary

Reminiscent of a gracious English country home, Cheney Mansion was designed in 1913 by Charles E. White, Jr., a student of Frank Lloyd Wright. This 12,000-square-foot mansion boasts many handsome reception rooms, six bedrooms, seven bathrooms, and separate servants' quarters. The two acres of beautifully land-scaped grounds also include a coach house and greenhouse. These showcase gardens include a kitchen and cutting garden with an espalier fence, a woodland walk, and the great lawn for picnics. Located in the Ridgeland Historic District of Oak Park, the Mansion is used for special occasions and events such as weddings/receptions, private parties, corporate meetings and events, concerts and recitals, and memorial services. (Information provided by the PDOP website.)

LIFE SAFETY ISSUES - BUILDING

Due to the mansion's age and historical nature, there are likely several areas
of concern. A detailed assessment was not conducted.

UTILITIES, MECHANICAL & ELECTRICAL SYSTEMS

- Systems are old and require constant attention. The HVAC system needs to be replaced.
- 2. The existing heating system is hot water.
- 3. There is only central A/C on the third floor/ball room.

<u>SITE</u>

1. The site is a true asset to the community.

Barrie Park 127 Garfield Street

4.22 acres

OVERALL PARK GRADE

B

VALUATION CORE CARD	Athletic Fields / Courts	Playgrounds	Paths and Walkways	Passive Green Spaces	Seating Areas	Bathrooms	Drinking Fountains	TOTAL SCORE
S	83	72	90	N/A	N/A	N/A	78	81



Park History

A portion of this site was acquired in 1932 and named for the children's author James Barrie. The adjacent 3.3 acre park was acquired in 1965 and had been the site of a manufactured gas plant from 1893-1931. Soil contamination was discovered in 1999, and remediation was undertaken through a coordinated effort by the Park District, Village of Oak Park, ComEd, and NiCor.

Evaluation Notes

The playground in the southeast corner has received heavy use and may need some modifications in the future to help reduce maintenance needs. The sand play area, including a water spigot, creates challenges. Maintaining turf grass on the sled hill throughout the year has been challenging due to inappropriate use of the hill during warmer months. The fields are in good condition. The sports court, including basketball and volleyball should be evaluated as part of a Master Plan process to determine how to attract increased use. The location, the layout of courts or the surface treatment may detract from the use.

Planned Improvements

2014

2015 Master Plan development

2016

2017

2018

Park Amenities

Transportation Amenities	
Number of VehicleParking Spaces	N/A
Access to Dedicated Bike Route	Planned Bicycle Boulevard
Number of Bike Racks	5
Distance to Train Station	0.1 mi (Austin-Blue)
Bus Stop at Site	Austin/Harvard/Arthington (91, 315)
Distance to Bus Stop	0.2 mi

- 10-10-10-10-10-10-10-10-10-10-10-10-10-1	
Active Recreation Amenities	
Multi-Use Field	Yes
Baseball / Softball Field	Yes
Basketball Court	Yes
Tennis Court	Yes
Sand Volleyball Court	
Outdoor Ice Rink	
Playground	Yes
Splash Pad	
Outdoor Pool	
Skate Park	
Dog Park	
Sled Hill	Yes
Notes: 60' Rasehall Field: 1/2 Raskethall Court (2): 1-2 Tennis (Court · Play Fauinment for

Notes: 60' Baseball Field; 1/2 Basketball Court (2); 1-2 Tennis Court; Play Equipment for 0-5 yrs; Play Equipment for 5+ yrs

Park Structures	
Community Center	Yes
Public Restrooms	Yes
Pavilion	
Other	Indoor Playground



Barrie Center 1011 South Lombard Avenue

OVERALL FACILITY GRADE

B

EVALUATION	Functionality	Condition	Positive	Comparison -	Comparison -	AGGREGATE
SCORE CARD		Assessment	Revenue	PDOP Facilities	Other Districts	RATING
ш 01	16	28	10	9	14	77



Summary

The Barrie Park Center serves the District's southeast quadrant for preschool and summer camp. It was expanded in 1965 at which time a brick veneer was added to the exterior wall face. Overall, the building is in good condition and one of the better facilities in the district dedicated to preschool and summer camp activities.

FUNCTIONALITY

- 1. The center works well as a preschool center.
- 2. Storage space is at a premium. Basement is used and outdoor storage has been created behind the building which is not very secure.

AESTHETICS

1. Suits the neighborhood well.

CONDITION OF INTERIOR FINISHES

1. Generally, interior finishes are in good condition.

BUILDING ENVELOPE & STRUCTURE

- 1. All components appear to be in relatively good condition.
- 2. Brick veneer has developed a stress crack. Otherwise, the building is in good condition.
- 3. Windows were recently replaced.
- 4. Basement stays fairly dry.

LIFE SAFETY ISSUES - BUILDING

1. The basement stair is non-compliant.

UTILITIES, MECHANICAL & ELECTRICAL SYSTEMS

Systems are generally in good condition and easy to manage. Air conditioning (cooling) was added in +/- 2003; the hot water boiler for heating the building is new.

SITE

1. An underground water reservoir is adjacent to the building with sports courts above.

Carroll Park

1125 South Kenilworth Avenue

2.68 acres

OVERALL PARK GRADE

B

VALUATION CORE CARD	Athletic Fields / Courts	Playgrounds	Paths and Walkways	Passive Green Spaces	Seating Areas	Bathrooms	Drinking Fountains	TOTAL SCORE
МÑ	74	79	87	81	N/A	N/A	88	83



Park History

Acquired in 1916, the park is named after children's author Lewis Carroll and includes a center originally designed by John S. Van Bergen. The northern part of Kenilworth Street was vacated by the Village in 1960 to expand the park and connect it to the Lincoln School grounds, creating roughly five acres of total open space.

Evaluation Notes

This park has one diamond field that is scheduled for renovation in 2014. Both playgrounds on site receive heavy use. Some longer-term maintenance issues are related to poor and compacted soil conditions where Kenilworth Avenue used to cross the site, which leads to drainage issues and challenges maintaining turf grass. Underdrainage for the fields will help counteract these conditions.

Planned Improvements

2014 Ball field and associated improvements

2015

2016

2017

2018

Park Amenities

Transportation Amenities	
Number of VehicleParking Spaces	N/A
Access to Dedicated Bike Route	Planned Bicycle Boulevard
Number of Bike Racks	2
Distance to Train Station	0.6 mi (Oak Park-Blue)
Bus Stop at Site	Oak Park/Harvard (311)
Distance to Bus Stop	0.1 mi

Distance to Train Station	0.6 mi (Oak Park-Blue)
Bus Stop at Site	Oak Park/Harvard (311)
Distance to Bus Stop	0.1 mi
Active Recreation Amenities	
Multi-Use Field	Yes
Baseball / Softball Field	Yes
Basketball Court	
Tennis Court	
Sand Volleyball Court	
Outdoor Ice Rink	
Playground	Yes
Splash Pad	
Outdoor Pool	
Skate Park	
Dog Park	
Sled Hill	
Notes: 60' Baseball Field; Play Equipment for 0-5 yrs; Individua	al Equipment; Play

Notes: 60' Baseball Field; Play Equipment for 0-5 yrs; Individual Equipment; Play Equipment for 5-12 yrs located on adjacent school site

Park Structures	
Community Center	Yes
Public Restrooms	Yes
Pavilion	
Other	



Carroll Center 1125 South Kenilworth Avenue

OVERALL FACILITY GRADE



SCO	8	16	10	2	6	42
EVALUATION	Functionality	Condition	Positive	Comparison -	Comparison -	AGGREGATE
SCORE CARD		Assessment	Revenue	PDOP Facilities	Other Districts	Rating



Summary

The Carroll Park Center serves the District's southwest quadrant for preschool and summer camp. It's similar to the centers at Field and Andersen Parks. It was originally built in the 1920's and expanded in 1965 at which time a brick veneer was added to the exterior wall face. Overall, the building is in fair condition, but since it is dedicated to preschool, its usefulness is extremely limited.

FUNCTIONALITY

- 1. The center works well as a preschool building
- 2. ADA audit was completed.

AESTHETICS

1. The exterior is acceptable and suits the site well.

CONDITION OF INTERIOR FINISHES

1. Fair, but showing age.

BUILDING ENVELOPE & STUCTURE

- 1. All components appear to be in good condition.
- 2. The roof is in good condition.

LIFE SAFETY ISSUES - BUILDING

1. The stair to the basement does not comply with current standards and is in poor condition.

UTILITIES, MECHANICAL & ELECTRICAL SYSTEMS

- 1. There is a high water table and sump pump runs constantly and needs to be replaced approximately every three years
- 2. Systems are generally in good condition and easy to manage.

SITE

1. The site is located adjacent to a school and playground.

Euclid Square 705 West Fillmore Avenue 2.81 acres

OVERALL PARK GRADE

B

/ALUATION	Athletic Fields / Courts	Playgrounds	Paths and Walkways	Passive Green Spaces	Seating Areas	Bathrooms	Drinking Fountains	TOTAL SCORE
S	69	81	77	N/A	N/A	N/A	98	81



Park History

Acquired in 1929, the park was originally called New South Park, or Park #9, but was subsequently named after the adjacent street.

Evaluation Notes

The northern portion, including the playground and tennis courts, is in need of upgrades. The playground equipment is dated and the edge treatment around the playground detracts from its overall character. The tennis court surfacing is showing wear and the fence enclosing the tennis court is in poor condition. Additionally, there is a significant lack of bike racks and challenges to circulation around the tennis courts, specifically on the east side along Wesley Avenue.

Planned Improvements

2014

2015

2016

2017 Improvements to playground, sport courts, walking path and other elements

2018

Park Amenities

Transportation Amenities	
Number of VehicleParking Spaces	N/A
Access to Dedicated Bike Route	N/A
Number of Bike Racks	1
Distance to Train Station	0.3 mi (Oak Park-Blue)
Bus Stop at Site	Roosevelt/Euclid (305)
Distance to Bus Stop	0.0 mi

•	
Distance to Bus Stop	0.0 mi
Active Recreation Amenities	
Multi-Use Field	Yes
Baseball / Softball Field	Yes
Basketball Court	
Tennis Court	Yes
Sand Volleyball Court	
Outdoor Ice Rink	
Playground	Yes
Splash Pad	
Outdoor Pool	
Skate Park	
Dog Park	

Notes: 60' Baseball Field; Tennis Court (4); Play Equipment for 0-5 yrs; Individual Equipment

Park Structures

Community Center

Public Restrooms

Pavilion

Sled Hill

Other



Oak Park Conservatory

615 Garfield Street

OVERALL FACILITY GRADE

B



FUNCTIONALITY

- 1. The entry and adjacent spaces flow well.
- 2. The meeting room and outside patio / garden area at the west end provide ample and accessible space.
- 3. Being an older structure, the greenhouse has some challenges, especially with regard to ADA accessibility.
- 4. Aside from the greenhouse structure, the building is relatively new and modern, and functions well for its intended use.

AESTHETICS

1. The structure in total is in keeping with the surrounding character of the community and makes a strong architectural contribution.

CONDITION OF INTERIOR FINISHES

1. Generally, in good to very good condition.

BUILDING ENVELOPE & STRUCTURE

 The older part of the greenhouse structure needs work. There are struggles with keeping the interior warm in very cold conditions. The glass and framing provides very little thermal resistance.

Summary

Owned and operated by the Park District of Oak Park, the Conservatory is one of the top three historical sites in Oak Park drawing up to 30,000 visitors annually. Staff and volunteers grow 20,000 bedding plants from seeds and cuttings annually that are planted at 90 public parks and sites throughout the village.

The Conservatory has an active support group, the Friends of the Oak Park Conservatory whose mission is to promote interest in the Oak Park Conservatory, offer educational and recreational opportunities and support projects that benefit the Oak Park Conservatory.

LIFE SAFETY ISSUES - BUILDING

1. None reported.

UTILITIES, MECHANICAL & ELECTRICAL SYSTEMS

 The systems appear to be in good condition. As noted, however, the hot water heating system struggles to keep the interior of the greenhouse warm during cold months.

SITE

1. The site is tight and struggles to support the needs of the conservatory.

Field Park

935 Woodbine Avenue

3.39 acres

OVERALL PARK GRADE

B

Sled Hill

VALUATION CORE CARD	Athletic Fields / Courts	Playgrounds	Paths and Walkways	Passive Green Spaces	Seating Areas	Bathrooms	Drinking Fountains	TOTAL SCORE
S E	75	88	67	84	88	85	95	82



Park History

Acquired in 1916, the park is named after children's author Eugene Field and includes a center originally designed by John S. Van Bergen. The center has been significantly modified over the years. Woodbine Avenue between Berkshire and Division was vacated by the Village in 1960 to expand the park and connect it to the Mann School grounds, creating roughly five acres of total open space.

Evaluation Notes

The two diamond fields have recently been renovated. However, there were drainage issues noticed that caused a significant amount of infield mix to washout into the adjacent dug-outs and seating areas. The path in the southwest corner of the park by the natural landscape area is impacted by drainage issues as well where standing water and muddy puddles were noted on more than one visit. The path system on the south side of the park has several pinch points that make snow clearing challenging. The paved area around the building may be well served by permeable pavers to help with issues created by the lack of gutters on the building. At the time of the visit, the bocce court was unplayable and in need of maintenance if it receives enough use to be preserved.

Planned Improvements

2018

2014			
2015			
2016			
2017			

Park Amenities

Transportation Amenities	
Number of VehicleParking Spaces	N/A
Access to Dedicated Bike Route	Planned Bicycle Boulevard
Number of Bike Racks	3
Distance to Train Station	1.4 mi (Harlem-Green)
Bus Stop at Site	Oak Park/Division (311)
Distance to Bus Stop	0.0 mi

Active Recreation Amenities	
Multi-Use Field	Yes
Baseball / Softball Field	Yes
Basketball Court	
Tennis Court	
Sand Volleyball Court	
Outdoor Ice Rink	
Playground	Yes
Splash Pad	Yes
Outdoor Pool	
Skate Park	
Dog Park	

Notes: 60' Baseball Field (2); Play Equipment for 0-5 yrs; Play Equipment for 5+ yrs; Individual Play Equipment; Bocce Court


Park Structures	
Community Center	Yes
Public Restrooms	Yes
Pavilion	Yes
Other	Native Plant Garden, Chess Tables; Picnic Area



Field Center 935 Woodbine Avenue

OVERALL FACILITY GRADE







FUNCTIONALITY

- 1. The center operates primarily as a preschool building.
- 2. ADA audit was completed.

AESTHETICS

- 1. The exterior is acceptable.
- 2. The interior is worn.
- 3. The exposed sheet metal duct for A/C doesn't suit the interior.

CONDITION OF INTERIOR FINISHES

1. Fair.

BUILDING ENVELOPE & STUCTURE

- A portion of the preschool floor is a concrete slab on grade and is deteriorating.
- 2. High water on site causes continuous water seepage problems in the basement.
- 3. The roof is in good condition.

Summary

The Field Park Center is located at the centrally in the park and is similar to the centers at Anderson and Carroll Parks. It was originally built in the 1920's and renovated in 1965 at which time a brick veneer was added to the exterior wall face. It was reported that the overall condition of the building is poor; "it looks better than it really is".

If any of the centers are removed from the District's inventory, serious thought should be given to eliminating this facility.

LIFE SAFETY ISSUES - BUILDING

1. The stair is not compliant with current standards.

UTILITIES, MECHANICAL & ELECTRICAL SYSTEMS

1. Systems are generally in good condition and easy to manage.

SITE

1. The site is located adjacent to a school and playground.

Fox Park 624 South Oak Park Avenue 1.54 acres

OVERALL PARK GRADE

C

VALUATION CORE CARD	Athletic Fields / Courts	Playgrounds	Paths and Walkways	Passive Green Spaces	Seating Areas	Bathrooms	Drinking Fountains	TOTAL SCORE
S	67	87	99	74	76	50	80	77



Park History

Acquired in 1922, the park is named after William H. Fox, who served on the Park Board of Commissioners from 1919-1925. It includes a recreation center built in 1966.

Evaluation Notes

Renovations to the playground and splash pad made in 2009 were a large improvement over previous conditions. There are some maintenance issues related to the sand play area, the drinking fountain and landscape areas around the playground. The largest maintenance challenge is related to the south side of the building. There is severe deterioration of the entry ramp on the south side of the building, along with the retaining wall visible from the basement windows. These issues may be related to the quality of the construction, and have been exacerbated by stormwater run-off from the roof and freeze-thaw cycles. The Park District should budget for extensive repairs to address this issue in the near future.

Planned Improvements

2014 Ball field and associated improvements

2015

2016

2017 Safety improvements to stairway and foundation

2018

Park Amenities

Dog Park

Sled Hill

Transportation Amenities	
Number of VehicleParking Spaces	N/A
Access to Dedicated Bike Route	Shared Lane
Number of Bike Racks	3
Distance to Train Station	0.5 mi (Oak Park-Blue)
Bus Stop at Site	Flag Stop (311)
Distance to Bus Stop	0.0 mi

Active Recreation Amenities	
Multi-Use Field	Yes
Baseball / Softball Field	Yes
Basketball Court	
Tennis Court	
Sand Volleyball Court	
Outdoor Ice Rink	
Playground	Yes
Splash Pad	Yes
Outdoor Pool	
Skate Park	

Notes: 60' Baseball Field; Play Equipment for 0-5 yrs; Play Equipment for 5+ yrs; Individual Play Equipment

Park Structures	
Community Center	Yes
Public Restrooms	Yes
Pavilion	
Other	Chess Tables



Fox Center 624 South Oak Park Avenue

OVERALL FACILITY GRADE



EVALUATION SCORE CARD Condition Assessment Assessment Positive Revenue Comparison Comparison Other Districts
SD S



Summary

The Fox Park Center is a small neighborhood facility used for general programming, rentals and summer camps. It, along with the Longfellow Center (same design), was built in 1965. Overall, the building is in good condition. However, major work will be required to replace a deteriorating retaining wall adjacent to the entrance. In addition to two general purpose rooms, there are 2 supervisor offices and exterior access to rest rooms.

FUNCTIONALITY

- 1. The center works well.
- 2. ADA audit was completed; items are being addressed.

AESTHETICS

1. Good.

CONDITION OF INTERIOR FINISHES

1. Good, however, VCT floor tile in the general purpose rooms does not last very long.

BUILDING ENVELOPE & STRUCTURE

- 1. The building is structurally sound and in good condition.
- 2. The first floor structure is poured concrete.
- 3. Roofing is 8 years old and in good condition.
- 4. Windows have been replaced with thermally insulated units and are in excellent condition.
- 5. Basement stays fairly dry; however, the roof drains into the area well next to the building. Accordingly, it is mandatory to keep the area drains clean.

LIFE SAFETY ISSUES - BUILDING

1. The open, non-compliant stair does not provide a protected means of egress.

UTILITIES, MECHANICAL & ELECTRICAL SYSTEMS

- 1. Systems are generally in good condition and easy to manage.
- 2. Hot water heat functions well.

SITE

1. Concrete retaining wall adjacent to the entry ramp is deteriorating severely.


Lindberg Park On Greenfield Between

On Greenfield Between Marion & Woodbine 13.9 acres

OVERALL PARK GRADE

B

VALUATION CORE CARD	Athletic Fields / Courts	Playgrounds	Paths and Walkways	Passive Green Spaces	Seating Areas	Bathrooms	Drinking Fountains	TOTAL SCORE
₽ S	56	82	79	84	N/A	80	95	80



Park History

Acquired in 1925, this park was named after Gustav A. Lindberg, the first Superintendent of Parks at the Park District of Oak Park. In 1972 the Oak Park River Forest Community Foundation established the Presidential Walk with the planting of 17 sugar maples, one for each of the 17 former Village of Oak Park Presidents. This tradition continues with a new tree planted as each village president ends their term in office.

Evaluation Notes

Lindberg Park is the largest open space in the District, it is home to the two largest baseball fields. It also features tennis courts and a wildflower garden. The park is in generally good condition, and the areas in most need of improvement are scheduled for improvements. These include the baseball fields and the tennis courts. The condition of the fields themselves is very good likely due to irrigation, however, the dugouts and bleachers are very dated. The tennis courts and associated fences are aged and worn and need replacement or significant repair. There is limited support for bicyclists at this park and additional racks should be installed throughout.

Planned Improvements

2014 Improvements to sports fields, tennis, playground, picnic shelter and paths

2015

2016

2017

2018

Park Amenities

Transportation Amenities	
Number of VehicleParking Spaces	N/A
Access to Dedicated Bike Route	Planned Bicycle Boulevard
Number of Bike Racks	4
Distance to Train Station	1.7 mi (Harlem-Green)
Bus Stop at Site	Harlem & Greenfield (90, 305, 307, 318)
Distance to Bus Stop	0.1 mi

bus stop at site	Halletti & dicellileta (30, 303, 307, 310)
Distance to Bus Stop	0.1 mi
Active Recreation Amenities	
Multi-Use Field	Yes
Baseball / Softball Field	Yes
Basketball Court	
Tennis Court	Yes
Sand Volleyball Court	
Outdoor Ice Rink	
Playground	Yes
Splash Pad	
Outdoor Pool	
Skate Park	
Dog Park	
Sled Hill	

Notes: 90' Baseball Field (2); Tennis Court (3); Play Equipment for 0-5 yrs

Park Structures		
Community Center	Ye	<u>!</u> S
Public Restrooms	Ye	25
Pavilion		
Other	Nature Are	a
	2	



Lindberg Park Comfort Station

OVERALL FACILITY GRADE



LeMoyne Parkway at Forest Avenue



Summary

The Lindberg Park Building is an attractive and functional facility built in 1990. It includes multiple toilet rooms, storage, mechanical, and concession service space. Its character and appearance provides an aesthetic contribution to the community.

FUNCTIONALITY

- 1. There are multiple unisex toilet rooms and a concession service room.
- 2. A storage room for youth baseball is also included.
- 3. The mechanical room houses the park's irrigation system.
- 4. The low roof attracts climbers.

AESTHETICS

1. Rich in character.

CONDITION OF INTERIOR FINISHES

1. Good condition.

BUILDING ENVELOPE & STRUCTURE

1. No issues reported.

LIFE SAFETY ISSUES - BUILDING

1. None reported.

UTILITIES, MECHANICAL & ELECTRICAL SYSTEMS

1. Systems are in reasonably good condition.

<u>SITE</u>


1. No issues reported.

Longfellow Park 610 South Ridgeland Avenue

2.62 acres



VALUATION	Athletic Fields Courts	Playgrounds	Paths and Walkways	Passive Green Spaces	Seating Areas	Bathrooms	Drinking Fountains	TOTAL SCORE
M Q	72	81	73	N/A	N/A	85	82	79



Park History

Acquired in 1920, the park was named after the American poet, Henry Wadsworth Longfellow. The recreation center was built in 1966 in the same style as Fox Center.

Evaluation Notes

Renovations to the playground and splash pad made in 2009 were a large improvement over previous conditions. However, there are some maintenance issues related to the proximity of the sand play area and the splash pad. The sidewalk on the east side of the building has settled significantly creating tripping hazards, though it appears repairs are in the works. The largest maintenance challenge is related to the south side of the building. There is severe deterioration of the entry ramp on the south side of the building, along with the retaining wall visible from the basement windows. These issues may be related to the quality of the construction, and have been exacerbated by stormwater run-off from the roof and freeze-thaw cycles. The Park District should budget for extensive repairs to address this issue in the near future.

Planned Improvements

2014 Ball field and associated improvements

2015

2016 Safety improvements to stairway and foundation

2017

2018 Tennis courts and associated improvements

Park Amenities

Dog Park

Transportation Amenities	
Number of VehicleParking Spaces	N/A
Access to Dedicated Bike Route	Bike Lane
Number of Bike Racks	4
Distance to Train Station	0.8 mi (Oak Park-Blue)
Bus Stop at Site	Flag Stop (315)
Distance to Bus Stop	0.0 mi

Active Recreation Amenities	
Multi-Use Field	Yes
Baseball / Softball Field	Yes
Basketball Court	Yes
Tennis Court	Yes
Sand Volleyball Court	
Outdoor Ice Rink	Yes
Playground	Yes
Splash Pad	Yes
Outdoor Pool	
Skate Park	

Sled Hill Notes: 60' Baseball Field; Full Basketball Court; Timer-Controlled Lighted Tennis Courts;

Play Equipment for 0-5 yrs; Play Equipment for 5+ yrs; Individual Play Equipment

Park Structures Community Center Public Restrooms Yes **Pavilion**



Longfellow Center 610 South Ridgeland Avenue

OVERALL FACILITY GRADE



EVALUATION	Functionality	Condition	Positive	Comparison -	Comparison -	AGGREGATE
SCORE CARD		Assessment	Revenue	PDOP Facilities	Other Districts	RATING
М	12	28	10	7	12	69



Summary

The Longfellow Park Center is a small neighborhood facility used for general programming, rentals and summer camps. It, along with the Fox Center (same design), was built in 1965. Overall, the building is in good condition. However, major work will be required to replace a deteriorating retaining wall adjacent to the entrance. In addition to two general purpose rooms, there are 2 supervisor offices and exterior access to rest rooms.

FUNCTIONALITY

- 1. The center works well.
- 2. ADA audit was completed; items are being addressed.
- 3. Elevator was added 5 years ago.

AESTHETICS

1. Good.

CONDITION OF INTERIOR FINISHES

1. Good, however, VCT floor tile in the general purpose rooms does not last very long.

BUILDING ENVELOPE & STRUCTURE

- 1. The building is structurally sound and in good condition.
- 2. The first floor structure is poured concrete.
- 3. Roofing is 8 years old and in good condition.
- 4. Windows have been replaced with thermally insulated units and are in excellent condition.
- 5. Basement stays fairly dry; however, the roof drains into the area well next to the building. Accordingly, it is mandatory to keep the area drains clean.

LIFE SAFETY ISSUES - BUILDING

 The open, non-compliant stair does not provide a protected means of egress.

UTILITIES, MECHANICAL & ELECTRICAL SYSTEMS

- 1. Systems are generally in good condition and easy to manage.
- 2. Hot water heat functions well.

SITE

1. Concrete retaining wall adjacent to the entry ramp is deteriorating severely.

Maple Park


1105 South Maple Avenue at Harlem Avenue

6.98 acres



B

VALUATION CORE CARD	Athletic Fields / Courts	Playgrounds	Paths and Walkways	Passive Green Spaces	Seating Areas	Bathrooms	Drinking Fountains	TOTAL SCORE
₽ S	77	70	94	85	N/A	68	92	81



Park History

Acquired in 1921, the linear park was formerly railroad property. It was originally called Park #6 or Perennial Gardens for the formal plantings installed there, but was later renamed for the adjacent Maple Street. A comfort station was built in the center of the park around 1960. Renovations in the early 1980s added new landscaping and curving walkways. The playground equipment was replaced in 1998.

Evaluation Notes

Several renovations were completed in 2011, including relocated and improved tennis courts at the south end, an off-leash dog park at the north end, and a continuous path system. The condition of the remaining amenities are keeping the overall park score low, but are planned to be addressed in the coming years. The frontage along Harlem Avenue creates a challenging condition. One long range consideration for the park would be to create a more protected condition for the sidewalk along Harlem and potentially bring it inbound of any perimeter fence.

Planned Improvements

2014

2015 Comfort station improvements

2016 Improvements to playground, ball fields and new picnic shelter

2017

2018

Park Amenities

Transportation Amenities	
Number of VehicleParking Spaces	N/A
Access to Dedicated Bike Route	N/A
Number of Bike Racks	2
Distance to Train Station	0.6 mi (Harlem-Forest Park-Blue)
Bus Stop at Site	Flag Stop (307)
Distance to Bus Stop	0.0 mi
Active Recreation Amenities	

Active Recreation Amenities	
Multi-Use Field	Yes
Baseball / Softball Field	Yes
Basketball Court	
Tennis Court	Yes
Sand Volleyball Court	
Outdoor Ice Rink	
Playground	Yes
Splash Pad	
Outdoor Pool	
Skate Park	
Dog Park	Yes
Sled Hill	

Notes: Mult-ipurpose Field (2); 60' Baseball Field (2); Tennis Court w/ Button-Controlled Lighted Court and Hit Boards (2); Play Equipment for 0-5 yrs; Play Equipment for 5+ yrs


Park Structures

Community Center

Public Restrooms

Pavilion

Other



Maple Park Comfort Station

1105 South Maple Avenue

OVERALL FACILITY GRADE

B

EVALUATION	Functionality	Condition	Positive	Comparison -	Comparison -	AGGREGATE
SCORE CARD		Assessment	Revenue	PDOP Facilities	Other Districts	Rating
шv	16	28	16	7	14	81



Summary

The Maple Park Building, built in the 1960's, provides support for the park. It houses two toilet rooms, and two storage rooms. Although its age is about 50 years, its character and appearance still suit the park.

FUNCTIONALITY

- 1. There are two toilet rooms.
- 2. Due to the low roof, it attracts climbers.

AESTHETICS

1. Acceptable.

CONDITION OF INTERIOR FINISHES

1. Average.

BUILDING ENVELOPE & STRUCTURE

- 1. The roof is about 8 years old.
- 2. The roof structure is precast concrete.

LIFE SAFETY ISSUES - BUILDING

1. None reported.

UTILITIES, MECHANICAL & ELECTRICAL SYSTEMS

1. Systems are in reasonably good condition.

SITE

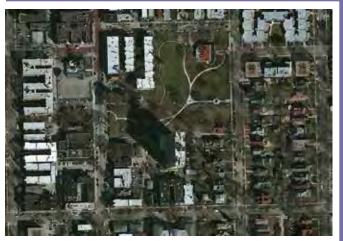
1. No issues reported.

Mills Park 217 South Home Avenue 4.43 acres

OVERALL PARK GRADE

B

TIO CFiel	Courts Playgrounds	Paths and Walkways	Passive Green Spaces	Seating Areas	Bathrooms	Drinking Fountains	TOTAL SCORE
RD RD selds	g		een	reas	S		E E



Park History

Acquired in 1939, the historic John Farson House, known as "Pleasant Home", is a National Historic Landmark designed in 1897 by architect George W. Maher. Outbuildings on the attendant grounds were subsequently razed and Mills Park has been maintained as open space for many years.

Evaluation Notes

Mills Park is located in the western central part of the Village, just south of the downtown and within the Pleasant District. It is also the location of the historic Pleasant Home. The park is in very good shape, having undergone Master Plan improvements in 2011/2012. There are some areas of the limestone path that have washed out and should be addressed. Additionally, the removed wrought iron fence is being stockpiled along the southern boundary of the site. This should be addressed either through reuse, recycling, disposal or off-site storage.

Planned Improvements

2014

2015

2016

2017

2018

Park Amenities

Transportation Amenities	
Number of VehicleParking Spaces	N/A
Access to Dedicated Bike Route	Planned Bicycle Boulevard
Number of Bike Racks	4
Distance to Train Station	0.2 mi (Harlem-Green)
Bus Stop at Site	Harlem/Pleasant/Franklin (305, 307, 318)
Distance to Bus Stop	0.2 mi

Active Recreation Amenities

Multi-Use Field

Baseball / Softball Field

Basketball Court

Tennis Court

Sand Volleyball Court

Outdoor Ice Rink

Playground

Splash Pad

Outdoor Pool

Skate Park

Dog Park

Sled Hill

Notes: n/a

Park Structures

Community Center

Public Restrooms

Pavilion

Other

Nature Area



Pleasant Home 217 South Home Avenue

OVERALL FACILITY GRADE



EVALUATION SCORE CARD	S Functionality	Condition Assessment	Positive Revenue	Comparison - PDOP Faciliti	Comparison Other Distric	AGGREGATE RATING
ZΩ				- ies	- cts	



The park and its mansion have had various community uses. In 1970, The Historical Society of Oak Park and River Forest moved into a bedroom on the second floor and today the organization leases all of the second and third floors from the Park District of Oak Park. However, the Historical Society will be moving to a new location.

The overall rating score for this building is impacted most by the roof repairs scheduled for 2017.

FUNCTIONALITY

- 1. Given the historical nature and adaptation of the mansion to a public building, there are limitations with which to deal when hosting an event.
- 2. There is no elevator access in the structure. However, there is a chair lift from grade to the main level.
- 3. The mansion is used for rentals, public functions, summer social events, and art programs.
- 4. Once the Historical Society moves out, space will be repurposed; potentially into exhibit space.

AESTHETICS

1. The mansion is wonderfully preserved and provides a valuable contribution to the community.

CONDITION OF INTERIOR FINISHES

1. Very good condition.

BUILDING ENVELOPE & STRUCTURE

- 1. It was reported that the roof tile roof needs to be replaced.
- 2. The summer dining porch was recently renovated; windows were added.
- 3. Masonry is in excellent condition.

Summary

Designed in 1897 by noted Prairie Style architect George W. Maher for investment banker and philanthropist John W. Farson, Pleasant Home is one of the earliest and most distinguished examples of the Prairie School of Architecture.

After John Farson's death in 1910, the estate was purchased by Herbert Mills, owner of Mills Novelty Company, which manufactured coin operated gambling and music machinery in Chicago. The Mills family sold the home and its five-acre grounds to the Park District of Oak Park in 1939, to create Mills Park. It is now a National Historic Landmark.

LIFE SAFETY ISSUES - BUILDING

Due to the mansions age and historic nature, there are likely several areas
of concern. A detailed assessment was not conducted.

UTILITIES, MECHANICAL & ELECTRICAL SYSTEMS

- 1. The existing heating system is hot water.
- 2. There is no central A/C system; only window units.

SITE

1. The site is a true asset to the community.

Randolph Park

300 South Grove Avenue 0.32 acres

OVERALL PARK GRADE

IDE

/ALUATION	Athletic Fields/ Courts	Playgrounds	Paths and Walkways	Passive Green Spaces	Seating Areas	Bathrooms	Drinking Fountains	TOTAL SCORE
S	N/A	81	92	75	87	N/A	100	86



Park History

The parcels were acquired by Village of Oak Park in 1924. Randolph Park was conveyed to the Park District by quit-claim deed in 2006 and the property to the east was transferred in 2009, doubling the size of the park. This land and other similar strips along Randolph Street were set aside for rail stations along the "Dummy line railroad" into Chicago that was never developed.

Evaluation Notes

It is divided into two separate sections by a public alley, with the west half being used for playground equipment and the east half as a passive seating area. The park is in generally good condition, but due to the small enclosed area it receives intense use and has some maintenance issues. The landscape, including bermed lawn areas, receive heavy foot traffic and are hard to maintain. The District should consider other treatments, including synthetic turf, as solutions if the issues cannot be overcome with maintenance. The bench in the northwest corner seemed disconnected and encouraged traffic on some of the heavily worn lawn and landscape areas. This bench should be considered for relocation in the future.

Planned Improvements

2014

2015

2016

2017

2018

Park Amenities

Transportation Amenities	
Number of VehicleParking Spaces	N/A
Access to Dedicated Bike Route	N/A
Number of Bike Racks	1
Distance to Train Station	0.4 mi (Oak Park-Green)
Bus Stop at Site	Flag Stop (311)
Distance to Bus Stop	0.0 mi

Active Recreation Amenities

Multi-Use Field

Baseball / Softball Field

Basketball Court

Tennis Court

Sand Volleyball Court

Outdoor Ice Rink

Playground Yes

Splash Pad

Outdoor Pool

Skate Park

Dog Park

Sled Hill

Notes: Chess Tables (2); Play Equipment for 0-5 yrs; Individual Play Equipment

Park Structures

Community Center

Public Restrooms

Pavilion

Other Chess Tables



Rehm Park

515 Garfield Street at **East Avenue 6.51 acres**

OVERALL

PARK GRADE

ALU/ ORE	Athleti Courts	Playgı	Paths and Walkways	Passive Spaces	Seatiı	Bathr	Drinking Fountair	TOTAL
TION CARD	etic Fields / rts	rounds	and vays	re Green S	Seating Areas	ooms	nking ntains	SCORE





Park History

Acquired in 1913, Rehm Park was named after Colonel Arthur D. Rehm, a member of the Park District's first Board of Commissioners and its second Board President. The original park was designed by Jens Jensen, although little of Jensen's design remains. An outdoor pool was constructed in 1966 and quickly became a regional destination.

Evaluation Notes

Several characteristics make for heavy use of this park, including the proximity to the pool, the unique character of the playground, the self-propelled play trains, and the sand volleyball courts. The tennis courts are scheduled for improvements in 2018, which will help improve the athletic space score, as will continued turf grass maintenance. Opportunities should be explored to better integrate the open lawn at the southwest corner of the site into the rest of the park or address other District-wide needs.

Planned Improvements

2014

2015 General improvements and repairs

2016 New pool play feature

2017

2018

Park Amenities

Transportation Amenities	
Number of VehicleParking Spaces	46
Access to Dedicated Bike Route	Planned Shared Lane
Number of Bike Racks	15
Distance to Train Station	0.1 mi (Oak Park-Blue)
Bus Stop at Site	Ridgeland/Garfield (315)
Distance to Bus Stop	0.1 mi

Bus Stop at Site	Ridgeland/Garfield (315)
Distance to Bus Stop	0.1 mi
Active Recreation Amenities	
Multi-Use Field	Yes
Baseball / Softball Field	
Basketball Court	
Tennis Court	Yes
Sand Volleyball Court	Yes
Outdoor Ice Rink	
Playground	Yes
Splash Pad	
Outdoor Pool	Yes
Skate Park	
Dog Park	
Sled Hill	
Notes: Tennis Court (3); Volleyball Court (2);	

Park Structures

Community Center

Public Restrooms

Pavilion

Chess Table; Trains (Hand-Powered)

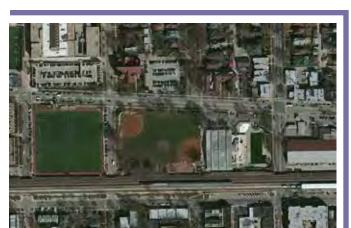


Ridgeland Common 415 Lake Street at

415 Lake Street at Ridgeland Avenue 6.06 acres OVERALL PARK GRADE



EVALUA SCORE C	Athletic Courts	P/a Playgrounds	Paths and Walkways	Passive Spaces	Seating Areas	A/N Bathro	96 Drinking Fountains	TOTAL SCORE
TION	c Fields /	spun	nd sys	Green	Areas	00ms	g ins	CORE



Park History

Ridgeland Common was named for the adjacent street and was designed by Jens Jensen, although little of Jensen's design remains. The pool, building, and outdoor ice rink were constructed in 1962. Ridgeland Common is the Park District's flagship facility.

Evaluation Notes

Ridgeland Common is centrally located in the District. Having recently reopened after significant renovations, including the installation of synthetic turf fields, the park is in excellent condition. The score is brought down due to issues with the perimeter sidewalk within the public rights-of-way on the Lake Street and Scoville Avenue sides of the park. It appears that the Village is planning repairs, though the parkways should be reviewed in the future as there may be drainage issues that will not be resolved though repair to the sidewalk.

Planned Improvements

2014			
2015			
2016			
2017			

2018

Park Amenities

Transportation Amenities	
Number of VehicleParking Spaces	27
Access to Dedicated Bike Route	Planned Bike Lane
Number of Bike Racks	36
Distance to Train Station	0.2 mi (Ridgeland-Green)
Bus Stop at Site	Flag Stop (86, 309, 313, 315)
Distance to Bus Stop	0.0 mi
Active Recreation Amenities	

Active necreation Americas	
Multi-Use Field	Yes
Baseball / Softball Field	Yes
Basketball Court	
Tennis Court	
Sand Volleyball Court	
Outdoor Ice Rink	
Playground	
Splash Pad	
Outdoor Pool	Yes
Skate Park	
Dog Park	Yes
Sled Hill	Yes
Notes: 60' Baseball Field (2)	

Park Structures

Community Center

Public Restrooms Yes

Pavilion

Other Program Registration




Taylor Park

400 West Division Street at Ridgeland Avenue 11.75 acres

OVERALL PARK GRADE

B

EVALUATION SCORE CARD	Athletic Fields / Courts	Playgrounds	Paths and Walkways	Passive Green Spaces	Seating Areas	Bathrooms	Drinking Fountains	TOTAL SCORE
S	78	86	92	88	75	72	81	82



Park History

Acquired in 1914, Taylor Park was originally called "North Park" but was subsequently named after the first President of the Park Board of Commissioners, Henry A. Taylor. Taylor Park was designed by Jens Jensen and still retains some of Jensen's original design. The park sits on the edge of a moraine from the remains of what was once glacial Lake Chicago.

Evaluation Notes

Updates to the tennis courts and playground have raised the overall quality of this park. Areas in most need of improvement, such as the seating area with outdoor grills along the park's northern edge, are identified as future phases of improvements in the park's master plan. The athletic field suffers from some drainage issues, due to the high water table in this part of the Village. Underdrainage may be the only permanent solution and should be considered in the future. The rain garden feature in the southeast corner has started to establish and will require specialized maintenance to be successful. Overflow for this feature should be revisited, as stormwater quantity appears to exceed the design expectations for some storm events. The overflow channel may need to be modified and lined with rock to accommodate storm conditions.

Planned Improvements

	-		
2014			
2015			
2016			
2017			
2018			

Park Amenities

Transportation Amenities	
Number of VehicleParking Spaces	N/A
Access to Dedicated Bike Route	Planned Bike Lane
Number of Bike Racks	4
Distance to Train Station	1.1 mi (Ridgeland-Green)
Bus Stop at Site	Flag Stop (86)
Distance to Bus Stop	0.0 mi

Bus Stop at Site	Flag Stop (86)
Distance to Bus Stop	0.0 mi
Active Recreation Amenities	
Multi-Use Field	Yes
Baseball / Softball Field	
Basketball Court	
Tennis Court	Yes
Sand Volleyball Court	
Outdoor Ice Rink	Yes
Playground	Yes
Splash Pad	
Outdoor Pool	
Skate Park	
Dog Park	
Sled Hill	Yes
Notes: Tennis Court with Manual Button-Controlled Lighted Co	ourt and Hit Boards (6);

Play Equipment for 0-5 yrs; Play Equipment for 5+ yrs; Chess Tables (4)

Park Structures	
Community Center	
Public Restrooms	Yes
Pavilion	Yes
Other	Chess Tables; Nature Area; Picnic Area



Scoville Park

800 West Lake Street at Oak Park Avenue 3.98 acres OVERALL PARK GRADE

B

VALUATION CORE CARD	Athletic Fields / Courts	Playgrounds	Paths and Walkways	Passive Green Spaces	Seating Areas	Bathrooms	Drinking Fountains	TOTAL SCORE
N N	98	99	81	74	N/A	84	92	87



Park History

Acquired in 1913, Scoville Park was named after Charles B. Scoville, the previous owner of the land and an advocate for the creation of the Park District. Scoville Park was originally designed by Jens Jensen and retains the much of Jensen's design. Grove Avenue was vacated in 2001 and a new plaza was constructed adjacent to the park. Scoville Park was added to the National Register of Historic Places in 2002.

Evaluation Notes

The recent renovations and restoration of the World War I Memorial have elevated the quality of the park. One of the few issues facing the park relates to drainage in the large open field. The creation of a new path at the bottom of the hill has impacted drainage patterns and created an area that is often wet. This could be resolved through the addition of an underdrain or other small adjustments. The addition of a permanent stage has opened some less desirable views out to Lake Street and created a steeper hill at the front of the stage where it is hard to maintain grass. Along Grove at the northwest corner of the park, the light poles and parking meters are staggered in a way that clutters the sidewalk and makes snow removal challenging. The Park District should coordinate with the Village to resolve this issue by relocating the meters.

Planned Improvements

2018

2014			
2015			
2016			
2017			

Park Amenities

Transportation Amenities	
Number of VehicleParking Spaces	N/A
Access to Dedicated Bike Route	Planned Shared Lane
Number of Bike Racks	12
Distance to Train Station	0.2 mi (Oak Park-Green)
Bus Stop at Site	Flag Stop (309, 311, 313)
Distance to Bus Stop	0.0 mi

Active Recreation Amenities

Multi-Use Field

Baseball / Softball Field

Daseball, Sollball liele

Basketball Court

Tennis Court

Sand Volleyball Court

Outdoor Ice Rink

Playground Yes

Splash Pad

Outdoor Pool

Skate Park

Dog Park

Sled Hill

Notes: Tennis Court with Manual Button-Controlled Lighed Court and Hit Boards (3); Play Equipment for 0-5 yrs

Park Structures

Community Center

Public Restrooms

Yes

Yes

Pavilion Other

Nature Area



Scoville & Taylor Park FACILITY GRADE **Comfort Stations**

EVALUATION	Functionality	Condition	Positive	Comparison -	Comparison -	AGGREGATE
SCORE CARD		Assessment	Revenue	PDOP Facilities	Other Districts	Rating
ы Ņ	18	36	14	9	18	95

800 West Lake Street & **400 West Division Street**



Summary

The Scoville Park and Taylor Park Restroom facilities are generous amenities for the public and there is a high level of expectation to make them available for use. Their character and appearance provide a positive aesthetic contribution to the community. Photos of the Scoville Park facility are included.

FUNCTIONALITY

- 1. There are dedicated toilet rooms for men and women, and a third unisex toilet room meeting ADA requirements. Each building also includes a small storage room.
- 2. Due to the low roofs, they attract climbers.

AESTHETICS

Rich in character.

CONDITION OF INTERIOR FINISHES

1. Good condition.

BUILDING ENVELOPE & STRUCTURE

1. No issues reported.

LIFE SAFETY ISSUES - BUILDING

1. None reported

UTILITIES, MECHANICAL & ELECTRICAL SYSTEMS

- 1. Systems are in reasonably good condition.
- 2. The water and electrical systems are new.

1. No issues reported.

Stevenson Park

49 West Lake Street

3.3 acres

OVERALL PARK GRADE

C

VALUATION CORE CARD	Athletic Fields / Courts	Playgrounds	Paths and Walkways	Passive Green Spaces	Seating Areas	Bathrooms	Drinking Fountains	TOTAL SCORE
S	70	66	66	75	N/A	N/A	78	71



Park History

Stevenson Park was acquired by the Village of Oak Park in 1916 and named after author Robert Louis Stevenson. The Park District entered into a 99-year lease agreement with the Village in 2006, rather\ than purchasing the property outright, because the park contains two underground water reservoirs.

Evaluation Notes

The park provides the only skateboard park for the District and one of three basketball facilities. The majority of the park is located above underground reservoirs that create a large grade change from the adjacent sidewalk. This has led to some run-off issues along the sidewalk. The athletic fields benefit from having lighting, which is a key reason why the field is slated to be converted to synthetic. Planned improvements to the fields and playground will help improve the overall quality and appearance of the park. Maintenance opportunities include addressing settling of the concrete path at the entrance to the courts, surface treatments for the skate park and courts and treating the access drive with a different material that will not suffer from wash-out. Potential enhancements include additional bike parking, improved ADA access into the park, public bathrooms and modifications to the skate park to allow for BMX bikes.

Planned Improvements

2014

2015 Synthetic turf ball field, lighting and path improvements

2016

2017

2018

Park Amenities

Transportation Amenities	
Number of VehicleParking Spaces	N/A
Access to Dedicated Bike Route	Planned Shared Lane
Number of Bike Racks	3
Distance to Train Station	0.2 mi (Austin-Green)
Bus Stop at Site	Flag Stop (309, 313)
Distance to Bus Stop	0.0 mi

Distance to Bus Stop	0.0 mi
Active Recreation Amenities	
Multi-Use Field	Yes
Baseball / Softball Field	Yes
Basketball Court	Yes
Tennis Court	
Sand Volleyball Court	
Outdoor Ice Rink	
Playground	Yes
Splash Pad	
Outdoor Pool	
Skate Park	Yes
Dog Park	
Sled Hill	
Notes: 60' Pasaball Field: 1/2 Pasketball Court (2): Play Equipment for 0. 5 yes: Pla	

Notes: 60' Baseball Field; 1/2 Basketball Court (3); Play Equipment for 0-5 yrs; Play Equipment for 5+ yrs; Individual Play Equipment

Park Structures Community Center Yes Public Restrooms

Pavilion Other



Stevenson Center

49 West Lake Street

OVERALL FACILITY GRADE



EVALUA	10	Condition	90 Positive	Comp	Comp	19 AGGREG
SCORE	10	Assessme	Revenue	PD0P	Other	
.UATION	Functionality	Condition Assessment	ve nue	Comparison - PDOP Facilities	Comparison - Other Districts	AGGREGATE Rating



FUNCTIONALITY

- 1. The Center does not comply with ADA accessibility standards. With no elevator access, the second floor is not accessible.
- 2. This Center is not used as much as other centers, mainly due to parking issues and its location near Ridgeland Common.
- 3. The lower level provides good space for the Teen Center.

AESTHETICS

1. Generally, the building's design is out dated.

CONDITION OF INTERIOR FINISHES

1. Good condition.

BUILDING ENVELOPE & STRUCTURE

- 1. It was reported that the flat roof leaks.
- 2. Windows have been replaced with thermally insulated units and are in excellent condition.
- 3. The masonry appears to be in good condition, but its appearance is dated.

Summary

The Stevenson Park Center, built in 1965, is a small neighborhood facility used for general programming, rentals and summer camps. Overall, the building appears to be in good condition, but outdated aesthetically. In addition to two general purpose rooms, there are 2 supervisor offices.

Significant improvements needed, including the additional of an elevator, addressing ADA issues and providing public restrooms accessible from the exterior of the building. However, given the age and condition of the building and its proximity to newer District facilities, these types of long-term investments do not appear to make financial sense. Future planning should consider the removal of this building.

LIFE SAFETY ISSUES - BUILDING

 The open, non-compliant stair does not provide a protected means of egress.

UTILITIES, MECHANICAL & ELECTRICAL SYSTEMS

1. Systems are generally in reasonably good condition, but maintaining consistent temperature throughout the building is difficult.

SITE

- 1. An underground water reservoir is adjacent to the building.
- 2. Its location in the District is not as desirable as other locations due to its proximity to the train tracks and Lake Street.

Wenonah Park

844 Wenonah Avenue

0.12 acres

OVERALL PARK GRADE

B

EVALUATI SCORE CA	Athletic F Courts	96 Playgrounds	Paths and Walkways	Passive G	Seating Areas	Bathrooms	Drinking Fountains	TOTAL SCORE
NO RD	Fields/	spu		Green	reas	SI		RE



Park History

This playground was acquired in 1962 and is named for the adjacent street.

Evaluation Notes

The park benefits from being close to the pedestrian bridge that crosses the Eisenhower, approximately in line with Home Avenue. The park is in generally good condition, but similar to the Randolph Park, the small enclosed area and intense use and has created some maintenance issues. The landscaped and lawn areas within the fenced portion of the site receive heavy foot traffic and are hard to maintain. The District should consider other treatments, including synthetic turf, as solutions if the issues cannot be overcome with maintenance. Additionally, the sand play area at this site creates maintenance issues as the sand tends to migrate within the park.

Planned Improvements

2014

2015

2016

2017

2018

Park Amenities

Transportation Amenities	
Number of VehicleParking Spaces	N/A
Access to Dedicated Bike Route	N/A
Number of Bike Racks	1
Distance to Train Station	0.7 mi (Harlem-Forest Park-Blue)
Bus Stop at Site	Harlem/Jackson (307)
Distance to Bus Stop	0.3 mi

Active Recreation Amenities

Multi-Use Field

Baseball / Softball Field

Basketball Court

Tennis Court

Sand Volleyball Court

Outdoor Ice Rink

Playground Yes

Splash Pad

Outdoor Pool

Skate Park

Dog Park

Sled Hill

Notes: Chess Tables (2); Play Equipment for 0-5 yrs; Individual Equipment

Park Structures

Community Center

Public Restrooms

Pavilion Other

Chess Tables



Comprehensive Master Plan

IMPLEMENTATION STRATEGY MATRIX - DRAFT FOR BOARD REVIEW ONLY

\$ less than \$100,000

\$\$ \$100,000 to \$1,000,000 \$\$\$ greater than \$1,000,000

					***	greater than \$1,000,000	
Recommendation	Page	: Timeframe	Responsible Parties and Partners (Project Lead in BOLD)	Funding Sources	Cost Level	Actions/Key Tasks	Target Completion
ALIGN PARK MASTER PLANS WITH DISTRICT LEVEL OF SERVICE			Executive Director	Capital Projects Fund		Evaluate opportunities for additions/changes during Master Plan updates	
			Buildings & Grounds Superintendent	Corporate Fund		Incorporate changes into CIP	
	138	On-Going	Recreation Superintendent	Grants	\$\$	Implement changes	On-going
			Finance Director				
			Marketing and Communication Director				
INCORPORATE BATTING CAGES INTO FUTURE IMPROVEMENTS			Executive Director	Capital Projects Fund		Identify and evaluate potential batting cage locations	
			Buildings & Grounds Superintendent	Corporate Fund		Test locations with community during associated Master Plan updates	
	139	On-Going	Recreation Superintendent	Grants	\$	Incorporate planned additional batting cages into CIP	On-going
			Finance Director			Implement additional batting cages	
			Marketing and Communication Director				
CONDUCT FEASIBILITY STUDY FOR INDOOR RECREATION FACILITY			Executive Director	Capital Projects Fund		Identify if indoor pool or other elements should be incorporated into feasibility study	
			Buildings & Grounds Superintendent			Identify budget for study and budget funds	
	140	Short-Term (1-3	Finance Director		\$ - \$\$\$	Prepare RFP for feasibility study	2016
	1.0	Years)	Recreation Superintendent			Select consultant and conduct feasibility study	2010
			Marketing and Communication Director			Identify potential program opportunities facility would allow	
			Project Manager			Communicate the decision to the public	
ASSESS OPPORTUNITIES FOR INDOOR POOL			Executive Director	Capital Projects Fund		Continue to track D200 progress and keep communication open	
		Mid-Term	Buildings & Grounds Superintendent	Revenue Facilities Fund		Identify other public & private agencies in community for potential partnerships	
	141	(4-7 Years)	Revenue Facilities Superintendent		\$ - \$\$\$	Include indoor pool in recreation feasibility study if D200 opportunities do not exist	2019
		(4716415)	Recreation Superintendent			Make decision based on results and budget in CIP if appropriate	
			Finance Director				
CONTINUE TO MANAGE PARTNERSHIP OPPORTUNITIES			Executive Director	Recreation Administration Fund		Identify additional opportunities for use of spaces/facilities	
	142	On-Going	Recreation Superintendent		\$	Update and refine agreements with existing partners as needed	On-going
						Identify funding partnerships with user groups	
CONTINUE TO MANAGE HISTORIC RESOURCES OWNED BY THE DISTRICT		On-Going	Executive Director	Capital Projects Fund		Continue to build and refine partnerships with foundations and friends groups	
			Buildings and Grounds Superintendent	Museum Fund		Continue to budget for on-going maintenance and improvements	
	142		Conservatory Manager	Corporate Fund	\$\$	Explore and pursue additional funding and grant opportunities	On-going
	142		Cheney Mansion Supervisor	Cheney Mansion Fund	٦٦	Fund and conduct training services to build partner capacity and skills	On-going
			Pleasant Home Foundation				
			Friends of the Oak Park Conservatory				
PROGRAMMING							
INCREASE PARTICIPATION LEVELS WITHIN THE DISTRICT			Executive Director	Corporate Fund		Evaluate programs lifecycles and participation levels on annual basis	
			Recreation Superintendent	Revenue Facilities Fund		Modify program offerings to increase participation levels	
	143	On-Going	Revenue Facilities Superintendent	Recreation Fund	\$	Advertise and promotes new program offerings	On-going
			Conservatory Manager			Conduct in-person and online survey on an annual basis to evaluate progress	
			Marketing and Communications Director			Use 5 years Needs Assessment update as statistically valid survey to track progress	
IMPROVE ADULT FITNESS PROGRAMMING			Executive Director	Recreation Fund		Identify potential changes to delivery of service	
			Recreation Superintendent	Communications & Marketing Fund		Test and implement changes	
			Revenue Facilities Superintendent	Recreation Administration Fund		Retire or reposition programs near the end of their lifecycle	
	144	Short-Term	Finance Director		\$	Conduct additional targeted surveys to identify program specific community needs/priorities	2015
		(1 to 3 Years)	Communication and Marketing Director			Introduce new or repositioned programs to address identified needs/priorities	
						Conduct and track program lifecycles on an annual basis	
						Marketing efforts to target user groups	
IMPROVE ENVIRONMENTAL EDUCATION PROGRAMMING			Executive Director	Corporate Fund		Identify potential environmental programs that can be paired with specific District facilities	
			Conservatory Manager	Recreation Fund	1	Conduct additional targeted surveys to identify program specific community desires	
		Short-Term	Recreation Superintendent	Grants		Introduce new programs to address identified needs/priorities	2015
	144	1	1		\$	· ·	2016
	144	(1 to 3 Years)	Friends of the Oak Park Conservatory			Conduct and track program lifecycles on an annual basis	
	144	(1 to 3 Years)	Friends of the Oak Park Conservatory			Conduct and track program lifecycles on an annual basis Use GAC to assist in ideas and marketing options to get the word out on our new programs.	

Comprehensive Master Plan

IMPLEMENTATION STRATEGY MATRIX - DRAFT FOR BOARD REVIEW ONLY

\$ less than \$100,000

\$\$ \$100,000 to \$1,000,000

\$\$\$ greater than \$1,000,000

Recommendation	Page	Timeframe	Responsible Parties and Partners (Project Lead in BOLD)	Funding Sources	Cost Level	Actions/Key Tasks	Target Completion
CREATE & SUPPORT CONTINUED CULTURAL OPPORTUNITIES			Executive Director	Corporate Fund		Participate in current Oak Park Cultural Plan development process	
	145	On-Going	Recreation Superintendent	Recreation Administration Fund	خ ا	Coordinate with other local agencies	On soins
	145	On-Going	Arts Advisory Committee		۶	Evaluate opportunities to continue/expand concerts and theater in parks	On-going
			Oak Park Area Arts Council			Integrate Art into Parks (see previous recommendation)	
MARKETING							
MPLEMENT RECOMMENDATIONS FROM BRANDING STUDY			Executive Director	Corporate Fund		Refresh Logo	
			Marketing and Communications Director	· .		Develop Brand Standards Guide	7
			Finance Director			Develop similar looks for revenue centers	7
	146	Short-Term			\$\$	Develop a photography calendar	2017
		(1 to 3 Years)				Adjust and tune the focus of marketing materials and messaging	
						Ensure messenging reflects unique attributes of PDOP: Convenience, Variety, Affordability, Quality	
						Conduct a branding study/survey in 5 to 10 years	
ORGANIZATION & PLANNING							
CONTINUE TO UPDATE CAPITAL IMPROVEMENT PLAN (CIP) ANNUALLY			Executive Director			Monitor outcomes of Master Plan updates	
TO STATE ON THE INTEREST PENT (OIL) ANTONEET	147	On-Going	Finance		\$	·	On-going
	14/	on comp	rmance			Monitor feedback from maintenance analysis, park ambassador outreach and other sources	
COMMUNICATE COLLABORATION & ACTIVE PARTNERSHIP EFFORTS			Executive Director	Cornerate Fund		Evaluate priorities, issues and opportunities and modify CIP accordingly	
COMMONICATE COLLABORATION & ACTIVE PARTNERSHIP EFFORTS				Corporate Fund		Update list of collaboration efforts on an annual basis	\dashv
	148	On-Going	Marketing and Communications Director		\$	Identify opportunities (annual report, website, program brochure) to communicate efforts	On-going
			Recreation Superintendent			Implement communications on a regular basis	_
						Use VOP's FYI to highlight	
UDPATE NEEDS ASSESSMENT IN FIVE YEARS			Executive Director	Corporate Fund		Identify additional information goals of updated assessment	_
	148	Mid-Term	Marketing and Communications Director	Capital Projects Fund	Ś	Select consultant to write and administer survey	2019
		(4-7 Years)			'	Review, evaluate and communicate results	
						Make changes/improvements as appropriate	
ADMINISTRATION, MAINTENANCE & OPERATIONS							
ADVANCE PARK AMBASSADOR PROGRAM			Executive Director	Corporate Fund		Identify opportunities to collect additional data at parks without centers	
			Revenue Facilities Superintendent			Work with park ambassadors to collect additional information	╛ .
	149	On-Going	Recreation Superintendent		\$	Develop process for regularly evaluating and sharing input	On-going
						Provide additional training on software to increase functionality	
						Incorporate a continuous improvement model	
EVALUATE NEW OPPORTUNITIES TO FURTHER SUSTAINABILITY WITHIN DISTRICT			Executive Director	Buildings & Grounds Fund		Develop policy for evaluating cost recovery on sustainable upgrades to capital projects	_
	149	On-Going	Buildings & Grounds	Facilities Fund	\$	Identify potential target projects or sustainable goals	On-going
						Integrate sustainable practices where approrpriate opportunities arise	-
CONDUCT FURTHER ANALYSIS OF LIST OF MAINTENANCE FEEDRASIC						Monitor and track impacts - communicate and market successes	
CONDUCT FURTHER ANALYSIS & USE OF MAINTENANCE FEEDBACK		.	Executive Director	Corporate Fund		Continue to track work orders	4
	150	Short-Term (1 to 3 Years)	Buildings & Grounds Superintendent	Revenue Facilities Fund	\$	Continue to evaluate open spaces on a regular basis	2015
		(1 to 5 rears)	Finance Director			Develop tool for evaluating facilities on a regular basis	4
FUNDING			Revenue Facilities Superintendent			Implement process for analysis of information collected and development of recommendations	
UNDING							
MANAGE REVENUE GROWTH			Executive Director	Recreation Administration Fund		Conduct and track program lifecycles on an annual basis	
			Finance Director	Revenue Facilities Fund		Continue to track and analyze use of facilities	
	151	Mid-Term	Buildings & Grounds Superintendent		\$	Establish cost recovery goals for programs or program areas	2020
		(4-7 Years)	Revenue Facilities Superintendent			Develop full cost accounting for each program or class	
			Recreation Superintendent			Implement changes based on lifecycle, use, and cost recovery analysis	
						Meet tax/earned revenue ratio goal of 50/50	
DENTIFY OPPORTUNITIES TO ENGAGE PARKS FOUNDATION			Executive Director	Donations		Participate in the development of the Foundation's Master Plan	4
	151	Short-Term	Parks Foundation of Oak Park		Ś	Identify key opportunities for Foundation to support District goals	2016
		(1 to 3 Years)	Finance Director			Establish key giving areas for Foundation to approve	
			Buildings & Grounds Superintendent				



COMMUNITY SURVEY FOR THE PARK DISTRICT OF OAK PARK

AUGUST 2019

aQity Research & Insights Evanston, IL





Table of Contents

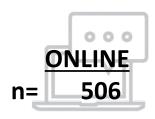
SECTION	PAGE
Methods	3
Sample Demographics	4
Executive Summary	6
Detailed Findings:	
I. Overall Opinions the Park District of Oak Park (PDOP)	19
II. PDOP Park and Facility Usage	36
III. Levels of Interest/Unmet Needs Among <u>Indoor</u> Recreational Facilities	46
IV. PDOP Program and Event Participation	54
V. Opinions Regarding Potential PDOP Recreation Center	63
VI. PDOP Communications	79
VII. Final Comments/Suggestions	85
APPENDICES:	90
Survey Topline	91





Research Methods

- \triangleright These findings are based on a random sample of n=618 households within the PDOP boundaries.
- Data collection was between April 23 through June 29, 2019. The survey was sent by USPS to a sample of households within the District boundaries; follow-up reminder postcards were also sent to the non-respondents to encourage their participation. Both mailings include options to complete the survey by mail, online, or phone.







- For those completing the online survey, the average survey length was approximately 15 minutes.
- This respondent sample was weighted to align with updated US Census data for Oak Park (by region, gender, age, and race/ethnicity). Note that after weighting by these demographics, our sample is <u>slightly</u> under-representative of:
 - Renters (31% of survey respondents, vs. 38% from Census data);
 - Households <u>without</u> children (61% of survey respondents, vs. 68% from Census data).

This may represent some overlap (e.g., renters without children). A large number of mailed survey and postcard reminders were returned as undeliverable to multifamily units (apartments and condos), so vacancies or tenant mobility likely explain the lower response rate from these residences.

➤ Assuming no sample bias, the margin of error is +/- 3.9% (at the 95% confidence level) *.



^{*} In addition to sampling error, question wording, respondent error, and practical difficulties in conducting surveys may introduce error or bias in any opinion poll.



Methods: Sample Demographics (weighted to reflect US Census data for Oak Park)

Gender*	
Male	48%
Female	51%
Prefer to self-describe	1%

Age*	
<35	20%
35-44	21%
45-54	22%
55-64	19%
65+	18%
Mean (years)	50

Children in Hous	ehold
Yes	39%
No	61%

Length of Residence in Area			
< 5 yrs.	25%		
5-14 yrs.	29%		
15-24 yrs.	18%		
25-34	12%		
35+ yrs.	16%		
Mean (years)	16.9		

Ethnicity*	
White	75%
Hispanic	6%
Asian	4%
Black/African American	18%
Other	3%

Household Income				
<\$50,000	12%			
\$50,000 - \$74,999	11%			
\$75,000 - \$99,999	16%			
\$100,000 - \$149,999	20%			
\$150,000 - \$199,999	16%			
\$200,000+	25%			
(refused)	20%			

Own/Rent Status	5
Own current residence	69%
Rent current residence	31%

Type of Residence	
Apartment	20%
Condo	11%
Townhouse	5%
Single-family house	64%





Methods: Regional Distribution of Survey Respondents (n=618)

Regions*	
Far North	22%
North-Central	20
Central	17
South-Central	16
Far South	25

Far North North-Central Central Madisor South-Central Far South

*Weighted to 2017 Census data.





Executive Summary: Key Findings





Overall Opinions: Park District of Oak Park

PDOP In Very High

- On a zero through ten rating scale, the PDOP receives a very positive average score of 8.2. It has a better than 20:1 favorable-to-unfavorable ratings ratio.
- < pq. 20 >
 - Just over half of Oak Park residents (51%) give the highest esteem ratings to the District (scores of 9+). Another 26% are very positive, and 13% are somewhat positive.
 - By comparison, only 4% are dissatisfied with the District overall, and 6% are neutral (no strong opinion either way).
 - The highest ratings tend to come from younger adults (under age 45) and the newest Oak Park residents (moved here within the past 5 years). Both white and African American residents give higher than average scores.

< pg. 21 >

- Lower than average scores (albeit still very positive, averaging 7.1 or higher on a 0-10 scale) come from older adults (ages 55+), Asian American households, and lower income residents (under \$50K).
- These ratings are consistent by region and among homeowners vs. renters.
- These PDOP ratings are significantly higher than comparable benchmarks among parks and recreation agencies statewide, and among the districts in the immediate vicinity of Oak Park.

< pg. 22 >

Among other local agencies servicing Oak Park residents, only the Public Library receives higher ratings than the PDOP. Its average rating of 9.1 (on the zero through ten scale) is one of the highest that aQity Research has ever seen.

< pg. 20 >

The Village, local school districts, and Oak Park Township all receive positive ratings as well (between 7.1 and 7.5 on average), though roughly half of the respondents are unfamiliar with the Township and local school districts.





Overall Opinions: PDOP Strengths

A Majority Cite Both PDOP Programs and Its Parks/Facilities as Strengths When asked what they like most about the PDOP and what represents its strengths, the most frequent open-ended responses are:

< pp. 23-26 >

- Its programs and events, cited by 63% of those responding. Most often, they value the variety of offerings, as well as youth programming in particular.
- Its parks and facilities (a close second at 58%), especially with the overall maintenance and upkeep of these properties.
- Among those offering responses, nearly one in five (18%) feel the Park District staff and overall administration are positives, usually seen as professional, helpful, communicating well, and offering innovative and new programming/activities.
- Dislikes concerning the PDOP are more varied. The most frequent include:

< pp. 27-32 >

- Overall staff and/or management issues (39%), usually general spending and anti-tax concerns (e.g., keep taxes low, cut waste, consolidate) and/or spending on recent improvements. Other feedback is more scattered, including more/better outreach (8%), improved program and facility staff (6%), and better organization at specific PDOP facilities or activities (6%).
- Accessibility issues rank second (29%), with most citing difficulties registering for programs (e.g., slots fill up too quickly, confusing online portal) or the need for expanded hours and scheduling at specific facilities (RCRC, GRC).
- Added/Improved programming (17%), with about equal numbers seeking more options for adult and youth activities.
- Additional facilities (20%), mostly an indoor pool (10% overall).
 - Seventeen percent volunteer that PDOP fees are the biggest negative.

Three-Fifths Offer Weaknesses or Improvements for the PDOP





Overall Opinions: Overall PDOP Value

Respondents Feel the District Represents a Very Good Value Overall

- On average, residents believe that about 8% of their property taxes go to the PDOP, higher than the District's actual share of 4.6%.
- When informed that the PDOP's share is 4.6% of property taxes, and considering the programs, parks, facilities and services that the District provides, residents rate the overall value as "very good" (8.0 average score on a 0-10 scale).
 - This is far higher than benchmark value ratings for parks agencies statewide (from 2013) and from nearby communities, most of which average in the 6.5 to 6.7 range.
- While some give lower value ratings, it is important to note that no segment feels the PDOP represents a poor value. All groups give average ratings of 6.7 or higher (with the lowest value coming from non-PDOP users/visitors).
 - Others offering lower value scores include men, North-Central residents, older adults (ages 55+), lower income households, and non-white respondents. All give average value ratings of 7.4 or higher (still considered "good").



< pg. 34 >

< pq. 35 >



Overall Opinions: PDOP Park and Facility Usage

Nine in Ten (92%)
Report Using or Visiting
a PDOP Park or Facility
in the Past Year

- A majority report that at least one household member recently visited Scoville Park (59%) or the Oak Park Conservatory (52%) in the past year.
- < pp. 37-38 >
- Both locations draw largely from all subgroups, though Scoville Park users are more likely to include condo owners, Asian American and Hispanic households.
- By comparison, the Oak Park Conservatory draws disproportionately from the Far South region, as well as among homeowners and those with children.
- > The next tier of top PDOP park and facility destinations include:
 - Rehm Park (44%) and Rehm Pool (37%), especially among Asian and Hispanic households, and Far South residents;
 - Austin Gardens (42%), with higher than average usage among white households, lower income residents, and those in the North-Central area;
 - Ridgeland Common Rec Complex (39%) and Pool (31%), especially among Far North residents, Hispanic households, and those with children.
- The remaining parks and facilities are all mentioned by fewer residents, with the top destinations being Taylor Park (33%) and Fox Park (31%).
- Of the facilities mentioned, Scoville Park appears to draw evenly from all parts of Oak Park. All other PDOP facilities tend to attract visitors from specific regions more than average.

< pg. 39 >





Overall Opinions: Satisfaction with PDOP Parks, Facilities

The Vast Majority of PDOP Park and Facility Users are Very Satisfied With These Properties

- Among recent visitors to District parks and facilities, a majority (56%+) are completely satisfied with the overall experience at these destinations along with the upkeep, safety, accessibility, and staff service.
- < pg. 41 >
- Consistently, these attributes receive average satisfaction scores of 8.3 or higher (on a 0-10 scale). Overall safety receives the highest satisfaction overall, with 62% "completely satisfied" (and only 2% "dissatisfied").
 - In a separate question, a few residents (n=7) express safety concerns and/or lack of patrols at Scoville Park. This appears to be the only PDOP location that generates perceived safety issues.
- < pp. 43 >
- ➤ Even those giving lower than average ratings still express strong satisfaction with PDOP parks and facilities on these attributes. No segment gives an average rating lower than a 7.2 overall (still very positive).
- < pp. 42 >
- Among the relatively few who express dissatisfaction with specific parks or facilities, the top concerns include:
- < pp. 43-44 >
- Ridgeland Common Rec Complex (mostly complaints about limited parking; additional comments are very scattered);
- Rehm Pool (better maintenance, improved/more bathrooms, too busy/needs a longer season);
- Austin Gardens (better maintenance, fix the fence, better/more events);
- Gymnastics and Rec Center (not enough parking);
- Barrie Park (flooding issues, more updates/cleanup).





Overall Opinions: Reasons for Non-Usage, And Opinions of PDOP Programs/Events

Non-Users of PDOP Parks and Facilities Usually Find Them Less Relevant (e.g., among "Empty Nesters") The relatively few non-users/non-visitors to local parks and facilities (n=37 overall) most often attribute their non-usage to not having children in the household (n=15) or simply having a busy lifestyle and not enough leisure time (n=13).

< pg. 45 >

➤ Another n=8 are unaware of what the PDOP has to offer, and as many (n=8) are simply not interested or not very active. Only two residents cite the PDOP fees or costs as a reason for non-usage.

PDOP Programs and Events Receive Equally Strong Satisfaction Scores as the Parks and Facilities A majority of residents report attending PDOP events in the past year (65%, most often summer concerts and Day In Our Village) and/or participate in its programs (55%, usually youth-related activities).

< pg. 55 >

On average, they give the programs an average 8.4 satisfaction rating, and an 8.5 to PDOP special events (both considered very positive). At least half are completely satisfied with both programs and events; no more than 2% are dissatisfied.

< pg. 56 >

The few offering suggestions or concerns usually cite specific events (n=17), usually movie nights, summer concerts, or Days in our Village. This feedback is very scattered (e.g., more movies, more music diversity, more parking, etc.).

< pg. 58 >

- Nearly as many (n=16) express concerns about program instructors or staff, especially for youth activities (more consistency, more professional, etc.)
- Ten residents are unhappy with program registration, mostly the portal and activities filling up too quickly. Only n=5 are unhappy with program costs/fees.
- Residents are most likely to seek additional active adult programming, especially for ages 55+ (a variety of sports/athletics/fitness programs) as well as for those ages 30-44 (a mix of sports and fitness along with specific interest programs/courses).





Overall Opinions: Indoor Facility Needs Assessment

Close to Half of Residents Express a Need or Interest in a Fitness Center, Indoor Pool, and Indoor Track

- > Overall, 46% are interested in a fitness center, and 43% express a need or interest in an indoor pool. Both appeal to younger adults and households with children.
- < pp. 47-49>
- The highest income households are especially interested in an indoor pool, as are Asian American residents and those in the Far North and Far South regions.
- One in three (33%) express similar interest in an indoor pool with lap lanes, especially older residents (ages 45 to 64) and higher income adults.
- An indoor track is of interest to 39% overall, particularly among older residents (ages 55-64) and African American households.
- About one in five (22%) are interested in or seek gym space (especially younger adults, those with children, African American households, and high income residents).
 - The other indoor amenities tested (pickleball court, warm water therapy pool) are in less demand overall.
- When determining current availability/accessibility to these amenities, the demand for a fitness center, indoor pool, and indoor track represent the biggest "gaps". These are on the cusp of being considered "high priority" unmet needs.
- < pg. 51 >
- Among those interested in these features, a relatively small number feel these needs are currently being met currently (36% or less). This means that at least 64% feel there is a gap to fill.
- When asked which <u>one</u> indoor amenity should represent a top priority for the PDOP, about equal numbers select an indoor open pool (27%) or a fitness center (26%). In this context, an indoor track is deemed less important (13%), followed closely by gym space (10%).







Overall Opinions: Potential Community Recreation Center

By a Roughly 4:1 Margin, Residents Feel A Rec Center Is Needed in Oak Park, and Support Its Construction Without a Tax Increase

- Overall, 80% feel that a rec center that includes gym space, a fitness center, and an indoor pool (including open swim, lap lanes, and warm water therapy pool) is needed in the community.
- < pg. 64 >

- Half of these residents (41%) feel this way <u>strongly</u>.
- When informed that this facility will be available not only to all Oak Park households, but will provide free open gym space for middle school and high school children in a safe after-school environment, nearly the same percentage (82%) feel this represents a need.
 - Those who <u>strongly</u> feel this way increases to 52% upon hearing this statement.
- Finally, when asked if they support or oppose the construction of a new community rec center knowing that the capital expense would be covered by grants and private donations, 85% express support (41% strongly), with only 15% opposed.

< pg. 65 >

- A majority of all subgroups express support for this proposal.
- Lower levels of support tend to come from the oldest residents (ages 55+), long-term Oak Park residents (35+ years), those without children, and lower income households.
- Overall, those who most <u>strongly</u> support this proposal tend to be women, those age 35 to 54, and the highest income residents.
- The key group will be the <u>not strong</u> supporters, who tend to include men, townhouse dwellers, and white residents.





Overall Opinions: Reasons for Community Rec Center Support/Opposition

Supporters Most Often Feel This Facility Will Address an Unmet Need in the Community Among supporters, nearly half (47%) say a new rec center will provide the community with the year-round indoor fitness and pool facilities that Oak Park currently lacks.

< pp. 67-

< pp. 71-

74 >

- One in four (24%) specifically cite the need for a facility that offers after-school programs for older children, and another 14% favor that this facility will provide options for all Oak Park residents (including lower income families, seniors, etc.).
- > Other top reasons for supporting this facility include:
 - Providing the public indoor pool that the community currently lacks (12%);
 - A more affordable option to residents than existing fitness facilities (11%);
 - Improved quality of life and making Oak Park more attractive to current and potential residents (9%).
- While ten percent support this plan because the funding does <u>not</u> require a property tax increase, another 4% express skepticism that taxes will not go up somehow.

The Few Opponents
Mostly Feel That a Rec
Center is Unnecessary,
and/or Suspect That
Property Taxes Will Still
Go Un To Pay For Lt

- Overall, 61% feel that the area already has enough fitness options available (private health clubs, school facilities, neighboring communities, etc.), and that the new facility does not represent a need.
 - Similarly, 24% feel there are bigger priorities elsewhere (e.g., maintaining existing PDOP parks and facilities, addressing other local community needs with property tax dollars, etc.).
- ➤ One in three (34%) opponents are dubious as to whether property taxes will eventually go up. Another 13% are concerned that user fees will go up (or be too high) to cover the ongoing maintenance cost of the new facility.





Overall Opinions: Rec Center Priorities and Donations

An Indoor Pool Represents the Biggest Need

- Among those interested in indoor pool facilities (57% overall), an open swim area and lap lanes represent the top priorities (65% and 63%, respectively). A warm water therapy pool is a priority among 31%.
- < pp. 77-78 >
- Households with children, Hispanic and Asian American residents, apartment dwellers, and high income households voice the strongest support for an indoor pool.
- A fitness facility ranks a close second in terms of priorities (51%), especially among lower- to middle-income residents.
- Forty-four percent include an indoor track as a top priority. These feature is especially important to older residents, townhouse dwellers, and those in the middle income ranges (\$50K-\$99.9K).
- ➤ One third (33%) feel a gym should be a priority, especially middle age adults (ages 45-54).

While Most Support the Rec Center, Only the "Strong" Supporters
Appear Willing to Donate Toward Its Construction

- Overall, 61% say they are likely to donate to help raise funds for the rec center's construction costs, but only 21% are "very likely" to do so.
- < pp. 75-76 >
- Among the "strong" supporters, nearly half (44%) are "very likely" to donate.
 - This likelihood drops off sharply among the <u>not strong</u> supporters (only 7% of whom are "very likely" to donate).
 - In fact, nearly half of the <u>not strong</u> supporters (45%) are unwilling to donate toward the construction costs.





Overall Opinions: District Communications and Final Comments

The Printed Program
Guide is By Far The Most
Widely Used and
Preferred Source of
PDOP Information

- More than two-thirds (69%) go to the District program guide when seeking Park District information (especially residents ages 35-44). It tends to be the <u>preferred</u> source of information among women, Hispanic households, and homeowners.
- < pp. 80-83 >
- The PDOP website is mentioned far less often at 37%. In fact, residents are more likely to get District information from the Village's FYI Newsletter (58%).
 - The PDOP website tends to be used more often by women and by Asian American residents.
 - The FYI Newsletter is cited most often by oldest and longest term Oak Park residents. Renters are more likely to <u>prefer</u> the FYI newsletter more often (26%) than homeowners (16%).
- Exterior banners on PDOP facility fencing are cited about as often (36%) as the District website (and mostly among the youngest and newest Oak Park residents).
- Other District information sources include:
 - E-newsletters (21%, especially among women, Hispanic and African American residents);
 - Postcards (19%, primarily newer residents and condo owners);
 - PDOP social media (16%, almost exclusively by recent PDOP visitors/users).
- Roughly two in five residents (39%) are familiar with the District's Scholarship program. Awareness is highest among PDOP users, homeowners, and the highest income residents. The vast majority of renters, lower income residents, and non-users are unfamiliar.

< pg. 84 >





Overall Opinions: Final Comments

Roughly One in Three Respondents Offered Final Comments or Suggestions for the PDOP Most often, these concern:

< pg. 86-89 >

- Complete satisfaction with the District (33%) -- e.g., "keep doing what you're doing";
- Improved and/or expanded programming (19%) for a variety of groups (working adults, seniors, teens, residents who have mobility challenges, etc.);
- More or better facilities (13%), with many echoing the need for a rec center and/or indoor pool specifically.
- The remaining suggestions were more scattered and covered feedback provided earlier in the survey (e.g., coordinate more with other groups/agencies, expanded access/hours to facilities, improved website and registration portal, etc.).





I. Overall Opinions of the Park District of Oak Park (PDOP)

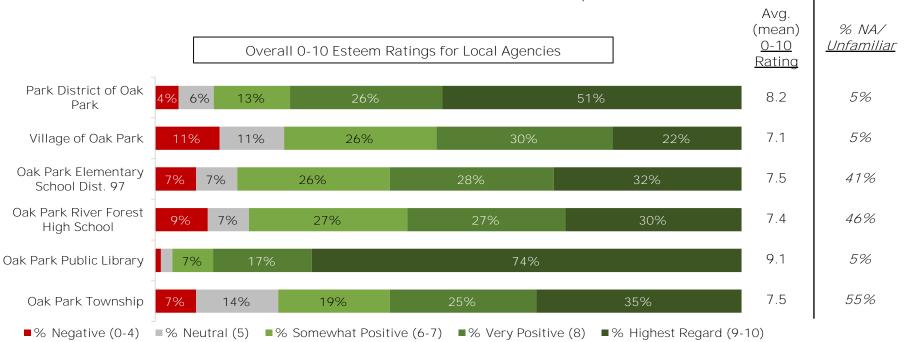




Oak Park residents hold the PDOP in very high esteem, with a majority giving the highest approval ratings (on a 0-10 scale).

- Nine in ten respondents (90%) gave positive esteem ratings overall for the PDOP, vs. only 4% who are dissatisfied (a nearly 23:1 favorable-to-unfavorable ratio). The remaining 6% gave neutral scores (no strong opinions either way).
 - The PDOP is also very well known, with only 5% unable to offer an opinion due to unfamiliarity.
- > Only the Oak Park Public Library receives higher ratings, with 74% holding it in the highest regard. The remaining local agencies tested receive lower (albeit still positive) ratings between 7.1 and 7.5, on average.

• Residents are least familiar with the local school districts, and the Township.







Ditvresearch

The PDOP receives its strongest ratings from younger and newer Oak Park residents, along with those reporting higher household incomes.

- > Older and less affluent households tend to give lower scores, though these ratings are still very positive (7.1 or higher).
- While the sample size is small, Asian households give lower esteem ratings not only to the PDOP, but also to the school districts and the Township.

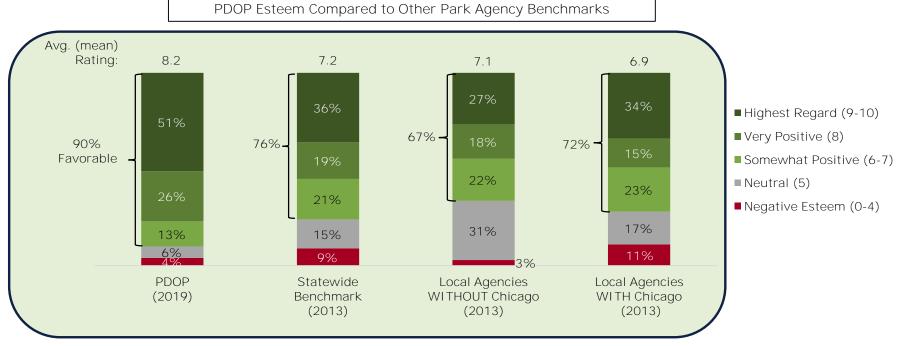
Differences by Subgroups: Overall Esteem Ratings

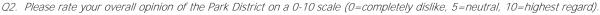
	Overall Avg. Rating (0-10)	Lower Esteem	Higher Esteem
Park District of Oak Park	8.2	- Ages 55-64 (7.9), 65+ (7.7) - Lived in OP 35+ yrs. (7.7) - Asian households (7.1) - HH income <\$50K (7.3)	 Ages 18-34 (8.9), 35-44 (8.5) Lived in OP <5 yrs. (8.7) White (8.3) and African American HHs (8.3) HH income \$150K-\$199K (8.7)
Village of Oak Park	7.1	 Ages 65+ (6.8) Lived in OP 15+ yrs. (6.8) Non-PD users (6.5) Single family homes (6.9) 	 Ages 35-44 (7.4) Lived in OP <5 yrs. (7.8) PD users (7.2) Townhouse dwellers (7.8)
Elementary School District 97	7.5	- Asian households (7.3) - HH income <\$50K (6.5) - Non-PD users (5.9)	Hispanic households (8.3)HH income \$150K-\$199K (8.3)PD users (7.7)
Oak Park River Forest High School	7.4	- Asian households (6.6)	- African American (7.7) and Hispanic households (7.6)
Oak Park Public Library	9.1	- Ages 55-64 (8.8), 65+ (8.90) - Lived in OP 35+ yrs. (8.8) - HH income <\$50K (8.6)	- Ages 45-54 (9.3) - HH income \$150K-\$199K (9.5) - Lived in OP <5 yrs. (9.4)
Oak Park Township	7.4	 Men (7.1) Ages 18-34 (7.2) Lived in OP 5-14 yrs. (7.0) HH income <\$50K (7.0), \$50K-\$74.9K (6.8) North-Central region (6.9) Asian households (6.5) 	 Women (7.9) Ages 65+ (7.8) Lived in OP 35+ yrs. (7.9) HH income \$100K-\$149.9K (8.0) Far South region (8.0) African American and Hispanic households (7.8)



The PDOP's strong esteem ratings are significantly higher across all relevant benchmarks.

- The District's average rating of 8.2 is at least a full point higher than the average scores for park agencies statewide, and in the immediate area (regardless of whether the Chicago Park District is included).
- This difference is attributed to the PDOP's very high numbers at the "top" of the 0-10 scale, with just over half (52%) giving ratings of 9 or 10 (compared to no more than 36% across the other benchmarks).





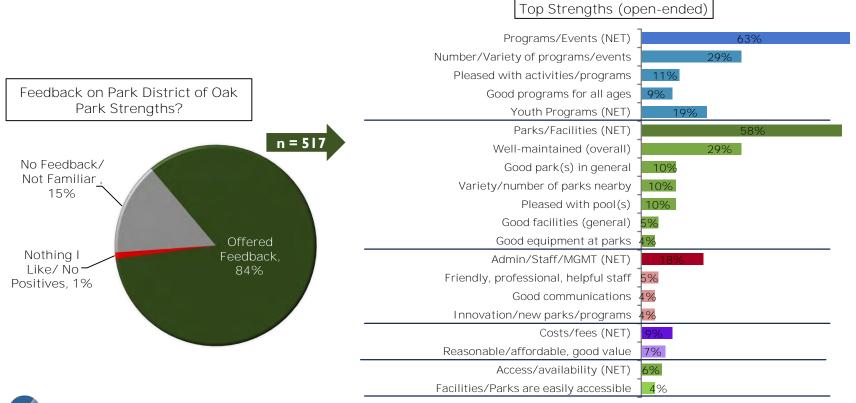


^{*} The 2013 Local Agency Benchmarks include suburban agencies in Berwyn, Cicero, Elmwood Park, Forest Park, Maywood, Melrose Park, North Riverside, River Forest, River Grove, Riverside. Separate local benchmarks are reported above with and without the Chicago Park District ratings included.



Most residents offer something they like best about the PDOP, with nearly two thirds citing District programs. Parks and facilities are a close second.

- More specifically, respondents value the variety of programs and events that District provides, especially youth programs.
- The parks and facilities are most often recognized as being kept in good shape and well maintained. One in ten respondents value the number and variety of parks, and as many cite the pools among the positives for the PDOP.
- About one in five residents value the District staff and administration (helpful, communicates well, good program ideas).





Sample Verbatims: PDOP Strengths

Programs/Events (63%):

"A variety of programs for a variety of people."

"Great programs. Very good and varied course offerings."

"Diversity of programs/ depth of programming."

"I like that it has a variety of programs that range from arts and crafts, to sports. It covers all areas of interests that families have."

"Great variety of programs for all ages."

"I like that you offer a variety of programming. You focus on individual growths/interests and family ones too."

"Lots of activities for children and families."

"Lots of programs kids and adults like. Variety of programs."

"PDOP offers a wide range of activities across demographic groups. I believe that PDOP is the premier governmental body in our community."

"Offers a great deal of activities and opportunities for all members of the community."

"PDOP provides programs for every lifestyle, age, and season. They are inclusive of all types of residents. I also like the investment they make in their infrastructure and ensure their facilities are top notch."

"A wide variety of programs for kids to choose from! Good prices and nice facilities."

"Class offerings for kids is impressive."

"I love the kids programming. Everything we have tried has been high quality, super fun and developmentally appropriate. The staff is highly trained and we haven't tried anything we don't like."

Parks (29%):

"Great parks in a variety of neighborhoods."

"Love all the parks throughout Oak Park."

"Maintaining a beautiful park system."

"Parks are nice and plentiful."

"The number of well-maintained and unique parks throughout the village."

"There are plentiful parks and they are extremely well kept and very nice."

"I like the number of parks distributed throughout the community."

"Many different nearby parks. A lot of variety."

"It maintains the parks very well, walks cleared when it snows, tends to the trees, cuts the grass. Offers a variety of sized parks and experiences for every age group such as tennis courts, play equipment, seating if you just want to sit and enjoy nature. Introduces new things, like the senior citizen exercise equipment on Randolph. No matter where you live, you can walk to a park."

"Maintains several parks throughout the Village, offering variety among them--some have sports fields, some have playgrounds, and some have just beautiful nature."





Sample Verbatims: PDOP Strengths (cont'd)

Facilities (21%):

"I like the multitude of high level of facilities that it makes available to the public. PDOP constantly keeps the facilities operating at a high level and proactively makes capital improvements."

"Nice facilities, good maintenance, good variety of facilities for all ages, friendly staff."

"Multiple parks and pools. Wide range of class offerings."

"The availability of 2 public pools."

"Ridgeland swimming pool for lap swim in the summer. Most certainly the BEST offering from the Park District for me."

"Multiple swimming pools available over the summer."

"The outdoor pools and pool programming: swim lessons for kids and multiple lap times for adults."

"Two 50-meter outdoor pools! Ridgeland and Rehm are a big part of what keeps me here paying these taxes (I know the park district isn't the tax hog!)

Also, my husband is grateful for the additional pickleball courts. I appreciate your care not to increase taxes."

"The community centers are located well in each neighborhood."

"Great facilities, including the parks and GRC."

"It maintains its green space and buildings quite well. It provides room not just for team sports, but also for all age sports. The tennis courts are particularly valuable for all age recreation. The conservatory and Cheney Mansion are beautiful. We're really excited that the Park District has taken ownership of the Dole Learning Center and will do very much needed maintenance/update of the Center. We love that PDOP will work closely with the Library."

Administrators/Staff/Management (14%):

"Employees are all very professional, responsive and friendly."

"The classes are well organized and the personnel is always nice and professional."

"The offerings are quite good and I find staff to be responsive and helpful when I have a question. I receive good service when interacting with the Village. I also consider the programs to be good value for the money."

"The park district staff are very nice and professional."

"Very friendly staff."

"I appreciate the quarterly catalogue and the variety of options available for adults without children."

"I most like the Park District's breath of programming and communication about the programming. The parks are spectacular."

"Keeps people updated on park events and locations, with friendly reminders on best practices."

"The park district communicates very well when there is a change to a program. My experience with swim lessons was so great, especially for changes due to weather."

"Notifies the community of what is going on and programming available on a quarterly basis making it super easy to get involved."





Sample Verbatims: PDOP Strengths (cont'd)

Costs/Fees (9%):

"Great affordable programming."

"I love how they work with organizations to help fund capitol improvements of parks and facilities that benefit all organizations and bring down the cost for the park district (aka my taxes)."

"Interesting programs at affordable cost; what more can I ask really."

"I'm grateful for the diversity in programs offered and their affordability."

"Provides low cost exercise and other classes for seniors."

"I consider the programs to be good value for the money."

"There is such a variety of things to get involved with and many things are free or very affordable."

"Lots of free programming."

Access/Availability (6%):

"I love how many parks there are- one in walking distance wherever you live. They are well-maintained and the layout and landscaping are very appealing."

"Accessible programming for ppl of all ages and abilities. As a working parent, it is very important to have reliable, safe, engaging programming for my children during the summer, especially. Our parks are beautiful and accessible. Proximity to parks and quality of the schools were the primary reasons for us to choose Oak Park, 17 years ago, when we decided to settle our family here."

"Providing accessibility to all residents. Large variety of programs and camps. High quality, well maintained parks."

"There are a lot of parks which is nice because one is close to pretty much everyone."

"There is at least one nice park very close by no matter where you live."

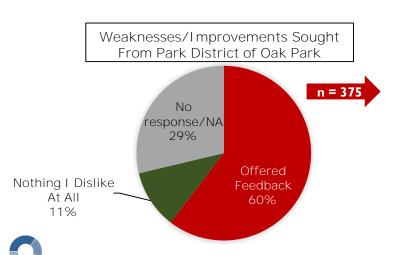


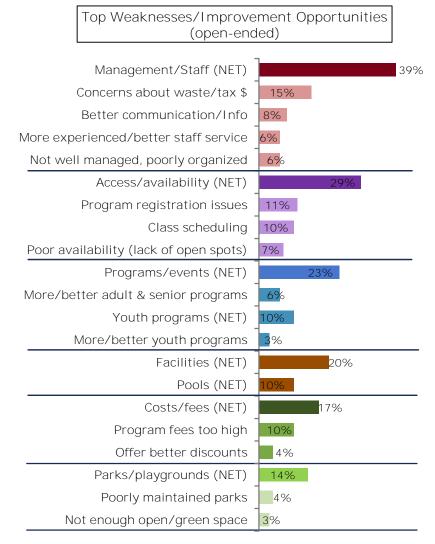


aQityresearch

Note that only 60% could offer a negative or dislike for the PDOP. Those who do offer a range of issues or concerns.

- Most often, 39% of these respondents express concerns about District spending and/or property taxes in general. The rest offer less frequent concerns (e.g., need for better communication/information, better service, etc.).
- About one in three express accessibility issues, mostly related to programming (difficulty with registration, limited or inconvenient scheduling, etc.).
- On a related note, 23% offer suggestions for improved programming, especially expanded youth programs and/or added fitness opportunities.
- Those most concerned about PDOP facilities (20%) most often cite the need for year round/indoor pool options.
- Slightly fewer express concerns about PDOP fees or costs (17%), or the parks in general (14%).







Sample Verbatims: PDOP Weaknesses

Management/Staff (39%):

"I don't like to see them spend money for the sake of spending/wasting taxpayer's money. For example, the new logo, rebranding of vehicles, new park signage is not a wise use of taxpayer's money."

"Expensive - taxes overall are far too high."

"I like the idea of consolidating agencies within Oak Park. We are being priced out of the area with real estate tax levies."

"I'd like to see more efforts to save money and reduce the tax burden."

"Seems like we are paying for a lot of buildings and expensive updates."

"Spends way too much tax payer money."

"Taxes are my #1 issue. I would like to see us focus on shaving down some of the bells and whistles - retain what's best. Bureaucracy costs money and it becomes entrenched and only grows. Find ways to cut it down so that we can get our property taxes under control and continue to attract good young people to our community."

"I think in the attempts to keep the parks fresh and current, there may be some overspending/unnecessary improvements."

"Better communication of park events and activities."

"I was not so much aware about the park district - living here now for one year. Thus may be make more advertisement about the facilities, especially when new people move into Oak Park."

"More specific outreach to underrepresented groups and minorities."

"Online system and communication relating to classes feels very antiquated."

"Counselors and their supervisors don't do enough to take care of facilities used over the summer ... classrooms always a wreck after summer sports camps." "Staffing of programs could be better. We attended summer camp (Adventure Week) and it was poorly staffed along with the pee-wee soccer. Teachers were more interested in chatting among themselves and not the kids."

"When my kids were young, there was a director for each park. These directors took pride in "their" Park, much like a principal of a school. It was nice for the kids to have someone that they knew around all of the time. Now it just seems to be staffed by part time employees who don't have any interest in the park or the kids."

"Managing/training/coaching volunteer coaches, particularly for ice hockey & basketball."

"Programs are sometimes hit or miss. We've had great programs for the kids, but also very disorganized sports or cooking camps."

"The concession stand at Rehm - ungodly long lines, very inefficient. Need a new system."

"The planning and management of "recreational" facilities like Ridgeland Common and the GRC. The GRC is wildly over-priced, unfriendly, and very elitist."
"With the abundance of offerings, some aren't executed as well as others."

"Their distribution of their magazine which end up either being recycled or landfill, I live in a multi unit condo. Dozens of these magazines lay outside for weeks until I take the initiative and gather them up for recycling."





Access/Availability (29%):

"Certain classes can be extremely difficult to sign up for."

"Continuity and consistency seem to be a struggle for the District. Signing up for classes or activities is one challenge, varying between programs that can be accessed only in person with an agent, vs. others only accessed via an on line system and vs. those that give you the choice, but with very clunky software."

"I find the enrollment system difficult to use and outdated. I'm glad my kids are old enough that I no longer have to sign up for summer camps!"

"I think online registration is still kind of a pain, it's frustrating when certain programs don't fill up enough and get cancelled and I think, for youth sports, the weather notification/makeup game/practice situation is terrible and inconsistent."

"Its website is somewhat difficult to use for registering for programs/outings."

"Online portal is difficult to navigate and use to select and pay for activities."

"Registration is too competitive."

"Registration website is terrible and difficult to use."

"The registration site is very complex (lots of visual clutter), and I would not want to navigate it on my phone."

"The registration system for camps can be very frustrating and anxiety provoking."

"Accommodate more folks on waitlists. Cancel fewer programs."

"Could offer additional quantity of classes for some of the more popular classes... particularly kids summer camps. They often fill up quickly and the waiting list doesn't pan out."

"I wish PDOP could offer more working mom friendly hours for programming."

"I wish there were more fitness options closer to where we live in SE Oak Park."

"Some buildings are in use during the day and ordinary people cannot access them."

"There are very few activities for pre-school aged children that are available on weekends or weekday evenings. This makes it nearly impossible for families with working parents to participate. The registration process also leaves a lot to be desired. When registering for gymnastics, it's almost impossible to register online and actually get a spot. I had to resort to driving to the GRC and registering in person."

"Caters mostly to the northside residents of Oak Park, Park District classes and seasonal activities are more limited/held in fewer convenient locations."

"I dislike that it is so hard to get into the gymnastics classes because it fills so quickly. The main thing I dislike though is that the GRC preschool playtime open gym times are not convenient. It should be the weekends times during the school year and the weekday times during the summer. This would make most sense for parents."

"Adult programming especially with regards to work out classes. For example I wanted to take the TRX class [at GRC] but it was only offered during the day and during the week when most people work."

"The RCRC schedule is wonky... it seems you'd repeat things twice a week so someone could find a class they like and attend more than once a week."

"The class times are not always suitable for working parents. Specifically gymnastic classes."

"More open pool time in the summer at Ridgeland. Opens late and closes early in the season."





Programs/Events (23%):

"I wish there were more adult options."

"More diverse maker type community classes for adults (most are seniors and kids)."

"Not enough program days/times that are geared towards working adults."

"Programming for new residents to meet others. Adult professionals that do not have a lot of time but would like to meet other adults."

"I don't dislike anything, but what is there for me after my children grow up? Would love more adult programs, more park events."

"It would be nice to have more adult programming that isn't necessarily for seniors."

"Set up mostly for kids and families with kids."

"There are not enough interesting programs for adults, other than sports/exercise. And the sports that the Park District offers are not as worthwhile or challenging as programs that other entities offer."

"Have more senior or adult programs."

"I don't see much for me as an adult in their programing. I don't swim, or skateboard."

"Don't really relate to the classes that much anymore. Need classes appropriate for seniors 55-70 . E.g.:, Yoga."

"I think it could do a whole lot better programing for seniors."

"The Active Adults programs seems to be limited this year, with somewhat mediocre day trips."

"Provide more extensive and broader programs for seniors. For example, compared with other park districts, its trips for seniors are rather parochial and uninteresting."

"Kids activities are usually the same day, so is difficult to pick more than one for them."

"Programs for young children are primarily during the day on weekdays. Full-time working parents want to take their young children to classes on the weekend." "Could have more variety of things to do for kids of different ages."

"More classes for early childhood and more availability of times."

"I'm not sure. What I see missing in our village is an opportunity for children to enter sports at a later age. If a child did not get started at a very early age but wants to start a sport for fun later, there doesn't seem to be an entry."





Facilities (20%):

"Could use more modern facilities in order to hold more classes."

"Maintenance and upkeep of buildings should be more timely. It is unpleasant trying to exercise at Dole Library building when the HVAC system is so out of sync with need."

"The quality and care of sports fields is abysmal. You go to any other park district in Chicagoland and you find well manicured fields and baseball diamonds that are cared for daily. The park does little to nothing to care for fields and continues to use the amount of use as a red herring instead of actually putting forth effort to care for them. The youth leagues that play on them invest far more time, without making our tax dollars disappear, taking care of fields."

"I think we need a facility that allows kids to play ball sports indoors during the winter. I wish we had more basketball courts for kids to play freely for more hours a day."

"It would be great if there were more dedicated spaces for fitness, or a facility that offered studios, track, or workout machines/free weights."

"Pool locker rooms could be cleaner, pools could be more welcoming to tweens, and it would be nice if there was a park district workout facility/gym and a welcoming community center with ping pong tables, etc."

"No indoor swimming facilities. Expanding ownership of property but not materially expanding recreational activity."

"Better pool hours. Wish the Ridgeland renovation had considered a dome so the pool could be used year round. Would be good for park district and high school to pool resources to build a year round pool for students and the community."

"Indoor pool and a fitness center would be amazing."

"Love to see some bigger ideas come to light like year round pool and/or community center."

"Dislike the amount of tax dollars, no coordination with the schools, I would like a full blown rec center with exercise equipment, a pool (that could be a partnership with the high school) personal trainers, group classes."

"While the district responds to community needs, it also lacks leadership to do what is best or convince the community to see the longer term benefits of certain projects. The failure to make the Ridgeland Common pool a year round pool to me showed a complete lack of park district leadership that caved to a vocal minority of Oak Parkers."





Costs/Fees (17%):

"The price of programming is higher than in other neighboring communities, and that is sometimes a hardship or a deterrent to involvement for us." "Cost of programming."

"Pool fees are a little on the high side compared to nearby park districts."

"Prices for classes are high, sometimes higher than private companies that have other advantages."

"The fees for many programs are cost-prohibitive. At more than \$15 per game or practice for my kids to play soccer (in addition to property taxes), I'd rather just have them play pick-up games. We've also found the cost/benefit of park district swim lessons wasn't worth it."

"Some other classes are expensive. For example, the kids summer camps are significantly higher than surrounding communities."

"The cost of classes, programming and pool passes is outrageous considering the amount of money we pay in property taxes every year."

"Make summer programs more affordable and accessible for African American children."

"Need to provide means-tested fees for low income families to encourage a broader range of participation."

"Prices are too high for seniors. Should have a senior discount."

"Too expensive! Residents should have lower prices to use the facilities since we already contribute in our taxes."

Parks/Playgrounds (14%):

"Pick up garbage in parks more frequently."

"There is too much concrete in all the parks--it's sad; why did the weeping willows get removed? Scoville Park used to be lush, with lots of shade, where is the GREEN space?"

"Terrible maintenance of flowers, trees and grass. Control weeds."

"The upkeep of some of the parks, specifically Taylor Park is dreadfully lacking. The weeds have taken over. The pickle ball court lines would be easer to see if they were in color instead of black."

"The way the park is maintained. Too many weeds Not a large variety of trees, not mowing enough. The park is unattractive feel it brings down the value of my home."

"The weeds in the lawns REALLY NEED ATTENTION. Occasionally the trash cans overflow and smell bad. The homeless are a real issue in Scoville Park." "I wish Oak Park had more open space."

"I would say fight for keeping those spaces open and calming. I'm not happy with all the high rise buildings popping up, especially around the park areas. Those are little islands to get away from that city feel but it seems like that appeal is losing. We need more green spaces, less concrete and glass."

"We'd like to see more natural, native elements in the parks."

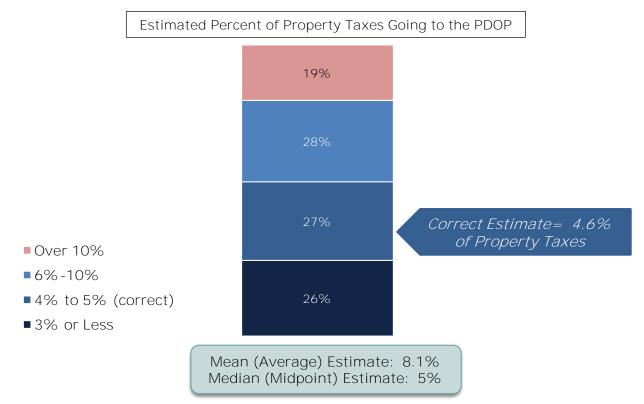
"Wish there were more green space in the village."





Oak Park residents generally have a good idea of the PDOP's share of their property taxes.

- > One in four (27%) estimated almost exactly that the Districts share of property taxes is between 4% and 5%. It's actual share is 4.6%.
- Nearly half (48%) think it is higher than 5%, and one in four believe it is lower than 4%. As a result, the average (mean) estimate is 8.1%, but the median (midpoint) estimate is very close to reality at 5%.





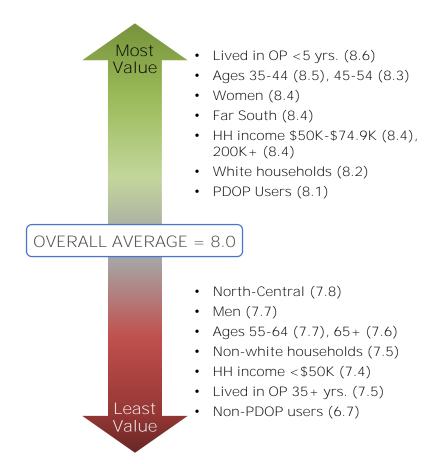


When informed that the PDOP represents 4.6% of one's property taxes, residents

feel that this represents a very good value for all that the District provides.

- On a 0-10 value scale, the PDOP receives an average rating of 8.0, which translates into a very good value overall.
- As with the overall esteem ratings, younger and newer residents, along with those reporting the highest incomes, tend to rate the PDOP's value strongest relative to it's share of property taxes.
 - Similarly, women, those in the Far South region, and recent users/visitors of PDOP parks and properties give the District higher value scores.
- Lower ratings tend to come from men, older and long-term residents, lower income households, and ethnic minorities. However, the ratings from these groups are still relatively strong (7.3 or higher on average, representing a "good" value overall).
- The only segment that feels the value is only "slightly good" are the relatively few non-users of PDOP parks and facilities (6.7 average value rating).

Significant Differences: Value of Property Taxes to PDOP



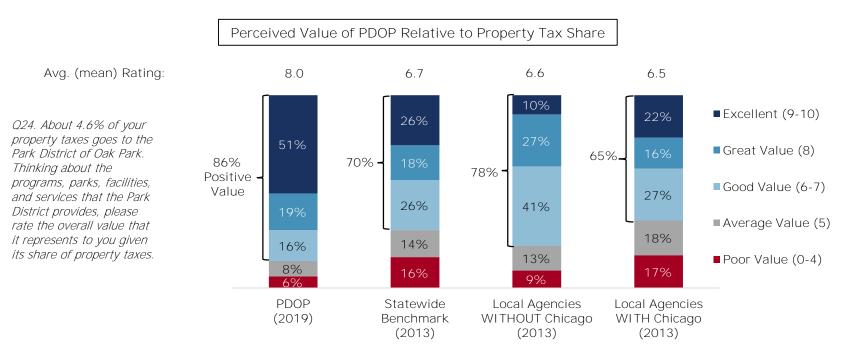




aQityresearch

The PDOP's value ratings far exceed those given for other parks agencies.

- At least twice as many Oak Park residents feel their parks agency represents an excellent value (51%) compared to any of the statewide or neighboring agency benchmarks.
- Note that only 6% of PDOP households feel the District represents a "poor" value, well below comparable sentiments for other agencies in the aggregated benchmarks.



^{*} The 2013 Local Agency Benchmarks include suburban agencies in Berwyn, Cicero, Elmwood Park, Forest Park, Maywood, Melrose Park, North Riverside, River Forest, River Grove, Riverside. Separate local benchmarks are reported above with and without the Chicago Park District ratings included. The 2013 Statewide benchmark referenced a 2% share of property taxes.



II. PDOP Park and Facility Usage

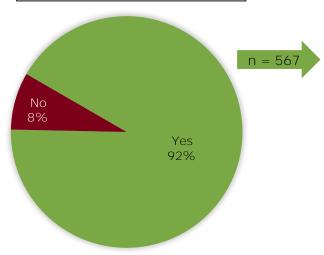




Most households report that they have used or visited at least one PDOP park or facility in the past year.

Scoville Park and the Conservatory are cited most often, by just over half of all respondents. The next "tier" of widely used parks and facilities include Rehm Park and Pool, Austin Gardens, and Ridgeland Common Rec Complex (with slightly lower visits to the Ridgeland Common Pool).

Used or Visited a PDOP Park or Facility in Past 12 Months?



Visited or Used Facility/Park in Past 12 Months	% Reporting (n=567)	% AII Respondents (n=618)
Scoville Park	62%	59%
Oak Park Conservatory	55%	52%
Rehm Park	47%	44%
Austin Gardens	46%	42%
Ridgeland Common Recreation Complex	42%	39%
Rehm Pool	40%	37%
Taylor Park	36%	33%
Fox Park	34%	31%
Ridgeland Common Pool	34%	31%
Longfellow Park	32%	29%
Maple Park	32%	29%
Barrie Park	31%	28%
Lindberg Park	29%	26%
Cheney Mansion	29%	26%
Gymnastics & Recreation Center	28%	25%
Euclid Square Park	27%	24%
Mills Park	26%	23%
Pleasant Home	24%	21%
Field Park	24%	21%

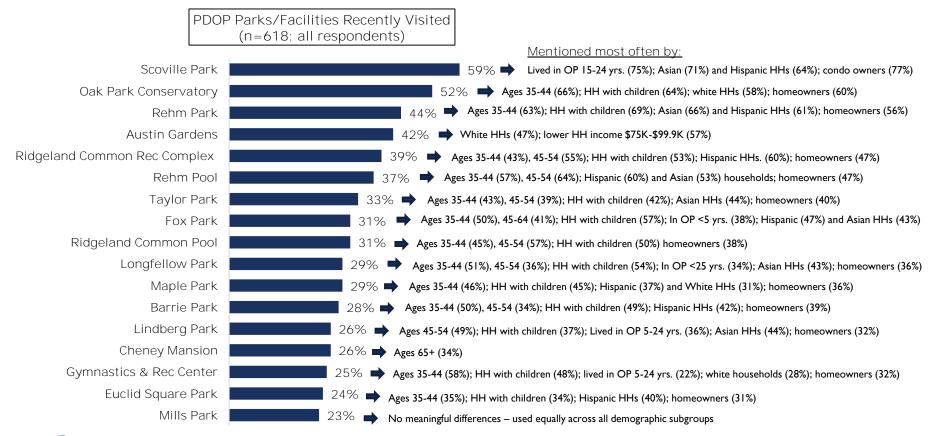
Other PDOP parks/facilities (<17% each, most often: Carroll Park; Paul Hruby Ice Arena; Andersen Park; Austin Gardens Environmental Center; Fox Center; Stevenson Park)





Residents between the ages of 35 to 54, and households with children, tend to report visiting almost all of the top PDOP parks and facilities.

Hispanic and Asian households also tend to be frequent users across multiple destinations. Older residents are more likely to go to the Cheney Mansion, and (perhaps) Scoville Park and Austin Gardens (no meaningful difference by age, meaning older residents visit about as often as younger adults).







Scoville Park, Austin Gardens, and Cheney Mansion tend to draw about evenly across all Oak Park neighborhoods. Visits to other parks and facilities are more localized.

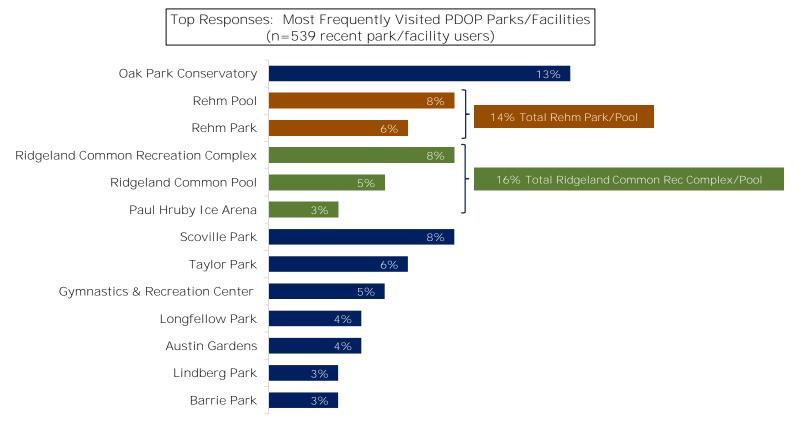
> This is especially true of Euclid Square Park and Maple Park, which draw primarily from Far South households. Similarly, about half of those going to Taylor Park or Lindberg Park live in the Far North region.

Region (overall row %):	Far North (22%)	N-Central (20%)	Central (17%)	S-Central (16%)	Far South (25%)	(=100%)
Scoville Park	21%	22	17	16	24	= 100%
Oak Park Conservatory	19%	13	12	21	35	= 100%
Rehm Park	19%	9	9	19	44	= 100%
Austin Gardens	19%	25	19	16	21	= 100%
Ridgeland Common Rec Complex	28%	15	12	18	27	= 100%
Rehm Pool	22%	10	9	21	38	= 100%
Taylor Park	50%	20	7	10	13	= 100%
Fox Park	18%	6	14	27	35	= 100%
Ridgeland Common Pool	30%	13	10	22	25	= 100%
Longfellow Park	16%	8	12	31	33	= 100%
Maple Park	12%	5	8	18	57	= 100%
Barrie Park	18%	4	5	23	50	= 100%
Lindberg Park	49%	15	9	10	17	= 100%
Cheney Mansion	21%	26	20	12	21	=100%
Gymnastics & Recreation Center	28%	12	8	20	32	=100%
Euclid Square Park	13%	4	4	15	64	=100%
Mills Park	12%	16	28	15	29	=100%



In terms of <u>frequency</u> of visits or usage, the top destinations are Ridgeland Common Rec Complex, Rehm Park/Pool, and the Conservatory.

- > All are cited with about equal frequency as the park or facility their household uses most often.
- Note that while more households said they had visited Scoville Park in the past year (see page 38), it ranks just below these top three destinations in terms of "frequency" of visits (meaning Scoville Park is simply used more sporadically).

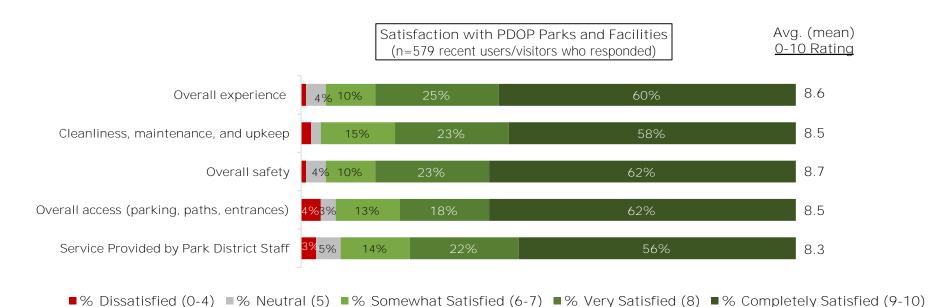






Recent users of PDOP parks and facilities are extremely satisfied across all attributes.

- A clear majority (at least 56%) are completely satisfied with the parks and facilities their household has visited in terms of the overall experience, the physical conditions, safety, accessibility and service from PDOP staff.
- > Safety receives the highest scores, and no more than 4% express dissatisfaction with any attribute.
- Note that many of these average ratings are higher than the District's overall average esteem score of 8.2. This means that its parks and facilities are even more highly regarded than the agency in general.







aQityresearch

No subgroup is unhappy with the parks and facilities.

- While lower ratings tend to come from older/long-term residents, those without children, and lower income households, no segment gives a lower rating than 7.2 for any attribute (still very positive).
 - This rating of 7.2 comes from lower income households when rating accessibility at local parks or facilities

Differences by Subgroups: Satisfaction with PDOP Parks/Facilities

	Overall Avg. Rating (0-10)	Lower Satisfaction	Higher Satisfaction	
Overall experience	8.6	- Men (8.5) - Ages 55-64 (8.2), 65+ (8.4) - Lived in OP 15-34 yrs. (8.4), 35+ yrs. (8.3) - HH income <\$50K (7.7)	 Women (8.8) Under age 35 (9.0), 35-44 (8.9) Lived in OP <5 yrs. (9.1) HH income \$50K-\$74.9K (9.1), \$150K-\$199.9K (8.9) 	
Cleanliness, maintenance and upkeep	8.5	- Ages 55-64 (8.1) - Lived in OP 15-24 yrs. (8.2), 35+ yrs. (8.2) - Single family houses (8.4)	Under age 35 (9.1), 35-44 (8.8)Lived in OP <5 yrs. (9.0)Condo residents (9.1)	
Overall safety	8.7	 No children in HH (8.6) Ages 55-64 (8.3) 35+ yrs. in OP (8.3) HH income <\$50K (8.0) 	 Children in HH (8.9) Under age 35 (9.1), 35-44 (8.9) <5 yrs. in OP (9.2) HH Income \$50K-\$74.9K (9.1), \$150K+ (8.9) 	
Overall access (parking, paths, entrances)	8.5	 Ages 55-64 (8.2), 65+ (8.1) Lived in OP 35+ yrs. (8.1) Asian households (7.7) HH income <\$50K (7.2) 	 Under age 35 (9.1) Lived in OP <5 yrs. (9.0) White households (8.6) HH income \$50K-\$74.9K (9.1) 	
Service provided by Park District staff	8.3	- Men (8.1) - Ages 45+ (8.1) - Lived in OP 15-24 yrs. (8.1), 35+ yrs. (7.8) - HH income <50K (7.6)	 Women (8.6) Under age 35 (8.9), 35-44 (8.7) Lived in OP <5 yrs. (8.9) HH income \$75K-\$99.9K (8.6), 150K-\$199.9K (8.8) 	

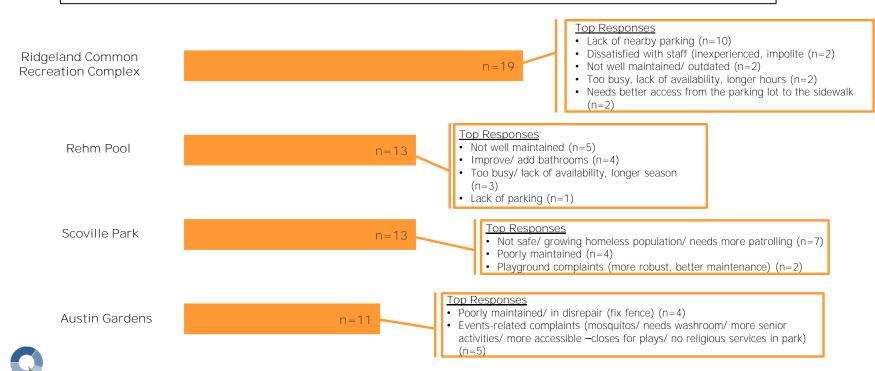


aQityresearch

A few specific parks and facilities received negative feedback from recent users or visitors.

- > The Ridgeland Common Rec Complex was cited most often, with limited parking being the biggest issue by far. All other comments were very scattered (less frequency).
- > Those expressing dissatisfaction with Rehm Pool tend to mention the level of maintenance and the bathroom facilities most often.
- > Scoville Park is the only property that registers safety concerns, followed by general maintenance issues.
- Better maintenance is the top concern among those unhappy with Austin Gardens, followed by a few issues regarding event-related concerns.

Reasons for Dissatisfaction with Parks or Facilities (top responses, unweighted n of cases)

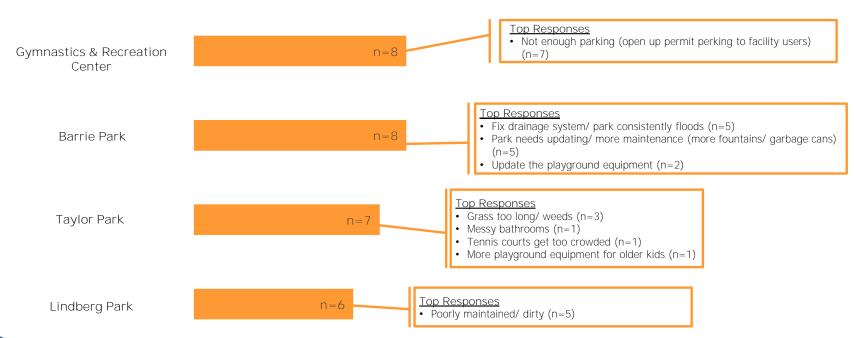




The remaining parks and facilities registering dissatisfaction are cited less often.

Flooding is a concern at Barrie Park, along with perceptions of improved maintenance in general (also cited by a few for Taylor and Lindberg Parks).

Reasons for Dissatisfaction with Parks or Facilities, cont'd (top responses, unweighted n of cases)

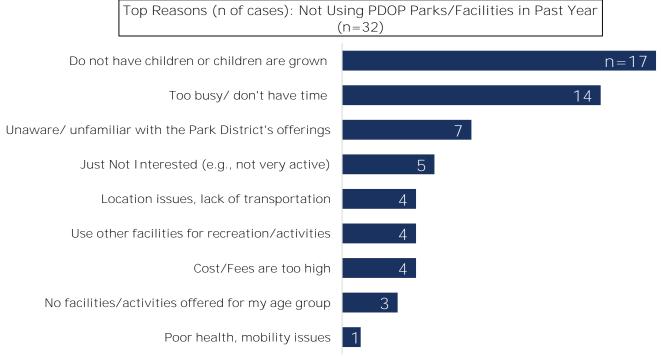






The 5% who identify as non-users/non-visitors of PDOP parks or facilities usually report not having children or free time as barriers.

- > Over half (n=17 of 32) said not having children under 18, meaning they perceive the parks as being relevant only to children or younger families. This impression represents an opportunity for the PDOP to address.
- About as many (n=143) said they're simply to busy, and similarly n=8 are not interested in parks or recreation in general.
- Note that n=7 non-users said they remain unfamiliar with what the PDOP offers.
- > Only four respondents said their non-usage is due to the costs or fees at PDOP facilities (not much of a barrier).







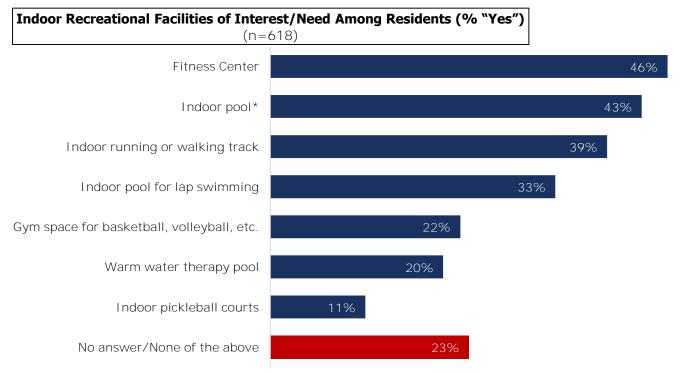
III. Levels of Interest and Unmet Needs Among Indoor Recreational Facilities





Among the indoor facilities tested, just under half of PDOP households express a need, interest, or current usage of a fitness center or indoor pool.

- > These two options represented the highest level of interest or demand. The next two amenities of interest were an indoor track (39% are interested/express a need) or indoor lap pool (33%).
- ➤ The remaining indoor facilities are of interest to about one in five respondents gym space (22%) and a warm water therapy pool (20%) or fewer (pickleball courts at 11%).
- Note that one in four respondents feel "none" of these amenities are of interest or needed.





Q12. Below, please indicate if you or any household member uses or has a need or interest in the following indoor recreational facilities.

^{*} For recreation, swimming lessons, open play, etc.



Residents with children clearly value both an indoor open pool, fitness center, and gym space more than average. Older adults are more interested in a lap pool and/or indoor track.

Note that interest tends to generally be stronger among the highest income respondents, with the exception of a fitness center (which garners stronger response from those reporting incomes between \$50,000 and \$100,000).

	Overall (n=618)	Most Likely to Express Interest/Need/Use
Fitness Center	46%	 HH with children (54%, vs. 41% of those without) Ages 35-44 (53%), 45-54 (60%) Lived in OP 5-14 yrs. (52%) HH income \$50K-\$74.9K (61%), \$75K-\$99.9K (58%)
Indoor Pool *	43%	 Women (48%, vs. 38% of men) HH with children (66%, vs. 28% of those without) Ages 35-44 (62%) Lived in OP 5-14 yrs. (51%) Far-North (52%) and Far-South (49%) residents Asian households (61%) HH income \$100K-\$149.9K (52%), \$150K-\$199.9K (56%), \$200K+ (52%) Single family houses (47%)
Indoor Running or Walking Track	39%	 Ages 55-64 (47%) Lived in OP 25-34 yrs. (51%) HH income \$150K-\$199.9K (42%), \$200k+ (43%) African American households (55%) Far-North region (47%) Single family homes (43%)
Indoor Pool for Lap Swimming	33%	 Ages 45-54 (37%), 55-64 (41%) South-Central region (45%) HH income \$150K+ (39%) Asian (43%) and Hispanic (41%) households
Gym space 22%		 HH with children (33%, vs. 15% of those without) Under age 35 (30%), 35-44 (32%) Lived in OP 5-14 yrs. (31%) HH income \$150K-\$199.9K (33%), \$200K+ (28%) African American households (35%)





Interest/Need for Indoor facilities (cont'd)

- ► Half of the lowest income households (47%) feel that <u>none</u> of these amenities are of interest or need.
- ▶ Both the youngest and oldest adults also tended to feel this way more than average.

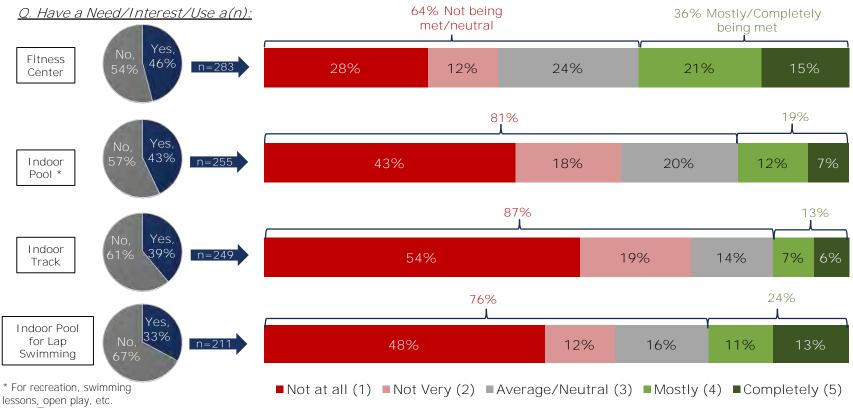
	Overall (n=618)	Most Likely to Express Interest/Need/Use
Warm Water Therapy Pool	20%	 No children in HH (24%) Ages 44-64 (30%), 65+ (26%) Lived in OP 35+ yrs. (34%)
Indoor Pickleball Courts	11%	- Women (16%, vs. 6% of men) - HH income \$50K-\$74.9K (19%)
None Are Priorities	23%	 No children in HH (30%, vs. 13% of those with children) Under age 35 (34%) and ages 65+ (33%) HH income under \$50K (47%)





Relatively few respondents feel that the indoor facilities in highest demand are currently available in the community.

- Roughly a third (36%) of those interested or needing fitness centers feel that this need is mostly/completely being met already. This means that 64% perceive a "gap" (including 40% saying their need is not met at all or very well).
- The other top amenities (indoor open pool and lap lanes, and an indoor track) are considered even bigger gaps, with roughly half saying these needs are not being met at all currently either by the park district or other providers.

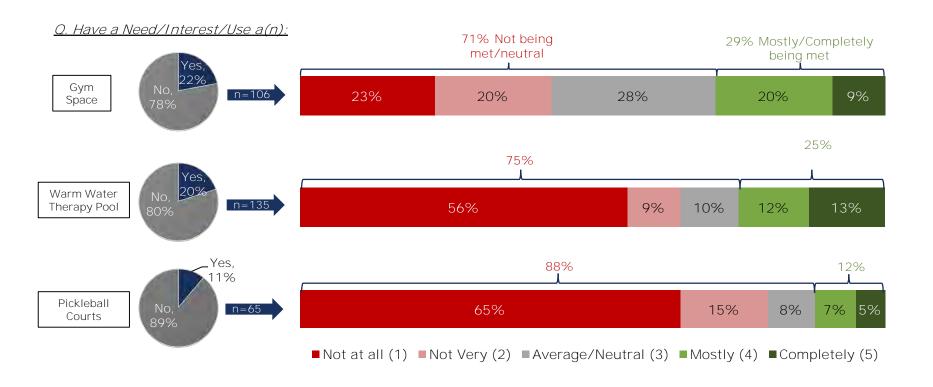






Similarly, at least 71% of those interested in gym courts, therapy pools, or indoor pickleball do not feel these facilities are at least somewhat available.

Nearly half (43%) of those who are interested in gym courts feel their needs are not being met very well if at all. This feeling is even more prevalent among those interested in using a warm water therapy pool and/or pickleball courts (which register lower levels of demand overall).

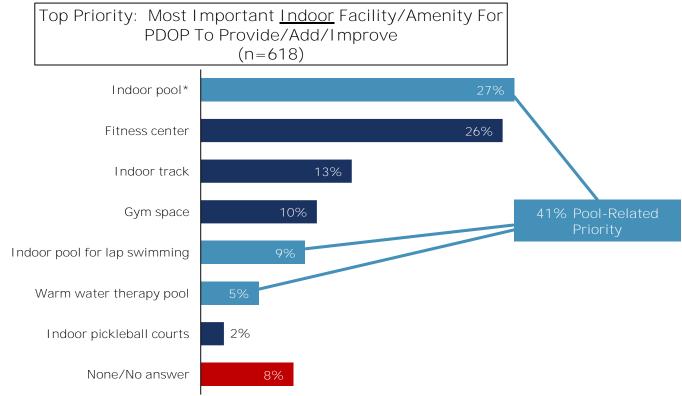






When respondents are asked to identify the one indoor facility that represents a top priority for the PDOP, they divide between an indoor open pool and a fitness center.

- ➤ However, those interested in any indoor water facility open pool, lap lanes, therapy pool the combined responses register four out of ten respondents (41%).
- After a pool and fitness center, an indoor track and gym space rank further down.
- Note that in this question, only 8% feel that none of these amenities represent a priority for the District (meaning most were able to identify at least one need).





Q13. Of those indoor recreation facilities, which one do you think should be a top priority for the Park District of Oak Park to provide?



Ditvresearch

Women and households with children are most interested in an indoor open pool as a top priority, while middle-age residents tend to favor a fitness center.

- Note that the youngest and newer Oak Park residents tend to be divided between wanting gym space, or citing none of these improvements as a top priority. Conversely, the oldest adults are more likely to seek a warm water therapy pool.
- > Others who do not identify anything as a priority tend to include those without children, renters, and residents in the Central or North-Central parts of the village. African Americans also feel this way more than average.

Differences by Subgroups: Top Indoor Priority

	Overall	Most Likely to Express Interest/Need/Use
Indoor Pool *	27%	 Women (34%, vs. 21% of men) Ages 35-44 (42%), 45-54 (36%) HH with children (41%, vs. 18% of those without) Asian households (50%) Single family houses (29%)
Fitness Center	26%	- Ages 55-64 (36%)
Indoor Running or Walking Track	13%	- White households (16%) - Current PDOP user (14%, vs. 6% of non-users)
Gym Space	10%	- Under age 35 (18%) - Lived in OP <5 yrs. (19%)
Indoor Pool for Lap Swimming	9%	- Ages 55-64 (18%)
Warm Water Therapy Pool	5%	- Ages 55+ (10%) - HH without children (8%, vs. 1% of those with)
Indoor Pickleball Courts	1%	<no cases="" differences,="" few="" meaningful="" too=""></no>
No Answer/None Are Priorities tennis	7%	 Under age 35 (18%); Lived in OP 5-14 yrs. (12%) HH without children (11%, vs. 2% of those with) Non-PDOP users (35%, vs. 5% of users) African American households (21%) Renters (16%) and apartment dwellers (20%) North-Central (17%) and Central (14%) regions



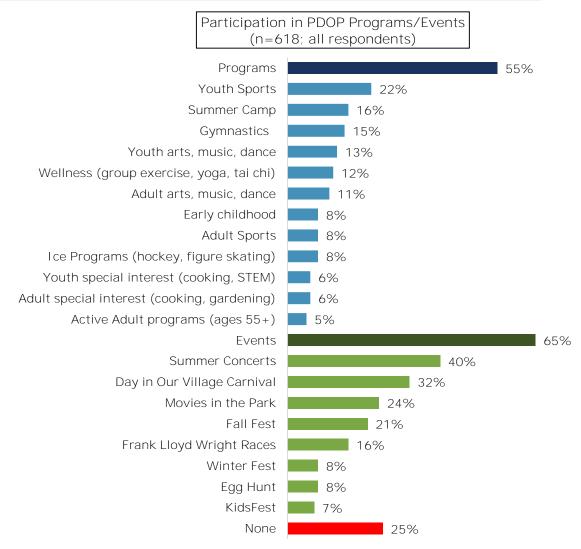
IV. PDOP Program and Event Participation





Nearly two-thirds of respondents report attending a PDOP event in the past year (usually summer concerts), and over half have participated in District programs.

- Note that the program participation is more heavily concentrated on youth activities (sports, summer camp, gymnastics, arts programs).
- The top adult programs are wellness-related at 12% overall, followed closely by adult arts programming at 11%.
- One in four respondents (25%) report no program or event participation from their household. These tend to be:
 - Households without children (33% report no participation);
 - The oldest (35% of ages 65+) and youngest adults (36% of those under 35);
 - Central region (38%);
 - Renters (37%), especially apartment dwellers (44%);
 - Lower income households (46% of those earning under \$50K, and 36% of those making \$50K-\$99K).

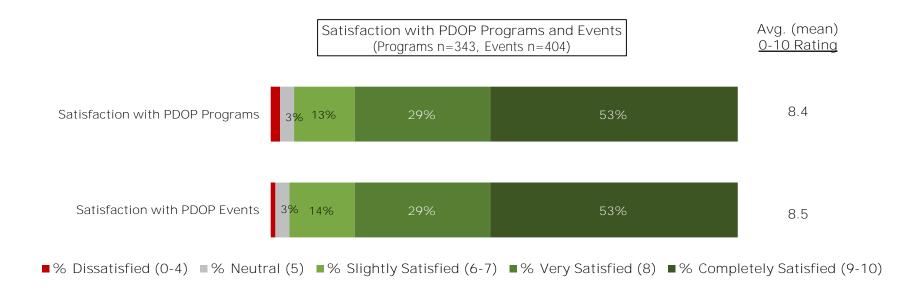






Among those familiar with PDOP programs and events, virtually all are at least somewhat satisfied with each.

As with the parks and facilities ratings, at least half are extremely satisfied, and virtually no one express dissatisfaction.







No one is unhappy with the PDOP programs and events.

- > The lowest average rating given by any subgroup is a 7.6, which is still considered very positive on a 0-10 scale.
- > Consistent with earlier esteem and satisfaction trends, younger adults and those reporting mid- to upper incomes tend to be the most satisfied. Older residents, households without children, and lower-income adults tend to give less positive scores.

Differences by Subgroups: Satisfaction with PDOP Parks/Facilities

	Overall Avg. Rating (0-10)	Lower Satisfaction	Higher Satisfaction
PDOP Programs Overall	8.4	 Ages 65+ (8.1) Non-Central residents, both north and south (8.3) HH income <\$50K (7.6) 	- Ages 35-44 (8.6) - Central residents (9.0) - HH income \$75K-\$99K (8.8)
PDOP Events Overall	8.5	 No children in HH (8.3) Ages 55-64 (8.3), 65+ (8.1) Lived in OP 35+ yrs. (8.1) Asian HHs (7.6) HH income <\$50K (7.6) 	- Ages 35-44 (8.8) - HH with children (8.6) - Lived in OP <5 yrs. (8.8) - White HHs (8.6) - HH income \$50K+ (8.6)





aQityresearch

Relatively few offer complaints regarding District programs or events.

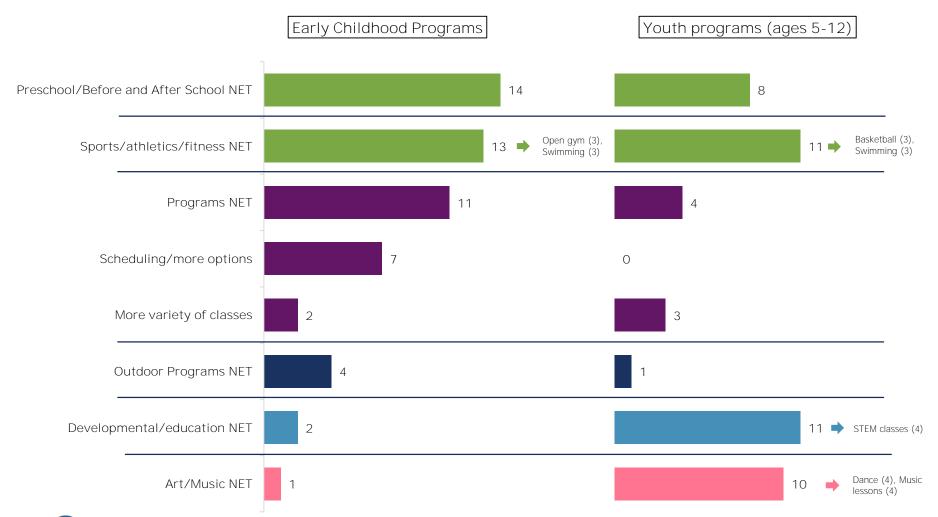
- The top concerns are for PDOP events, many of which come from respondents who want to see elements of these events expanded (e.g., more movie nights, more diverse music at summer concerts, broader food options).
- Program instructors receive a few criticisms across a variety of programs, mostly around inconsistency, level of experience, politeness, etc.
- Note that relatively few express concerns about program or event fees.

Reasons for Dissatisfaction with Programs or Events (top responses, unweighted n of cases) Top Responses Movie nights (n=4) [more often (n=2); bigger screens; start **Event complaints** n=17too latel Summer concerts (n=3) [more diverse (n=2); too loud] • Days in our Village (n=3) (lacking) • Too crowded, general (n=3) (long lines; not enough parking) More food vendors (n=2) Issues with instructors (inconsistent, n = 16inexperienced, impolite, etc.) Top Responses Youth programming (n=9) [gymnastics (n=2); hockey (n=1); ice skating (n=1); T-ball (n=1); drawing (n=1)] Adult fitness (n=5) [swim (n=2); yoga (n=1); Program complaints (inefficient registration process, class n=10Top Responses scheduling, cancellations) Incorrect program designation for age groups/ false advertising Confusing/ frustrating registration process (3) • Inconvenient class scheduling/ hours (n=2) Lack of programming Cancellations (n=1) Top Responses More senior programs (n=4) More adult programs (n=2) More tween/ teen programs Cost complaints n=5(n=2)Top Responses Summer camps (n=2)

Programs, general (n=2)

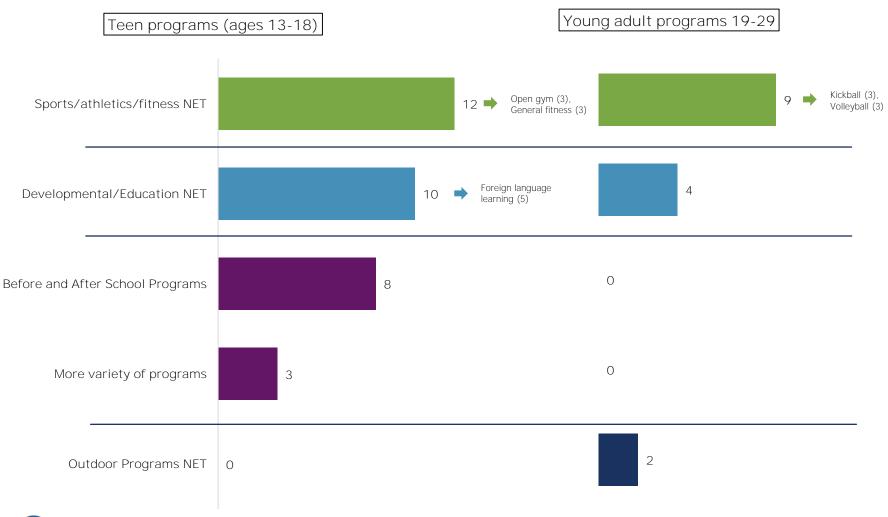


Suggested program ideas for younger youth tends to center around more athletics and preschool or before-/after-school activities. More developmental and educational programming, along with arts activities, are also cited for younger school-age children.





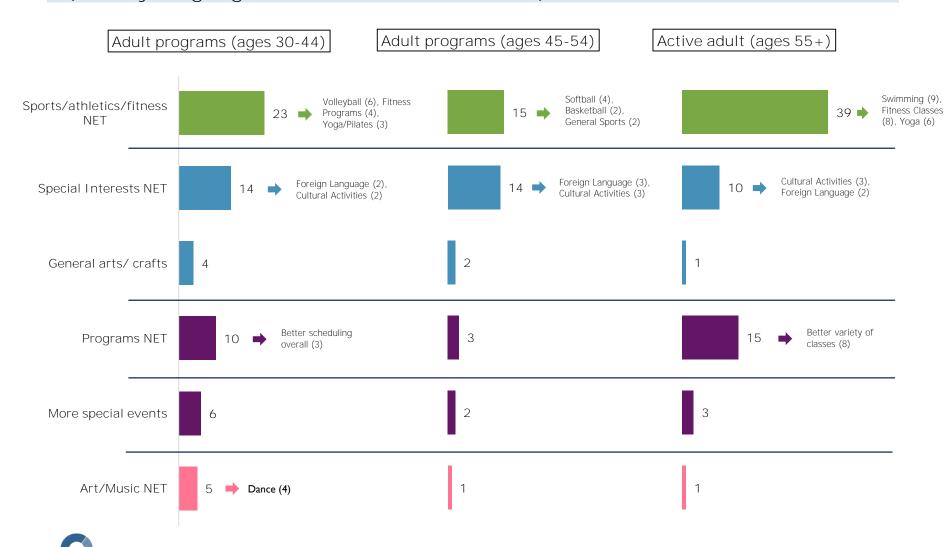
For older children, sports and athletics again dominate the suggestions for additional programming. Suggestions for added educational and before/after-school activities diminish for older children.





aQityresearch

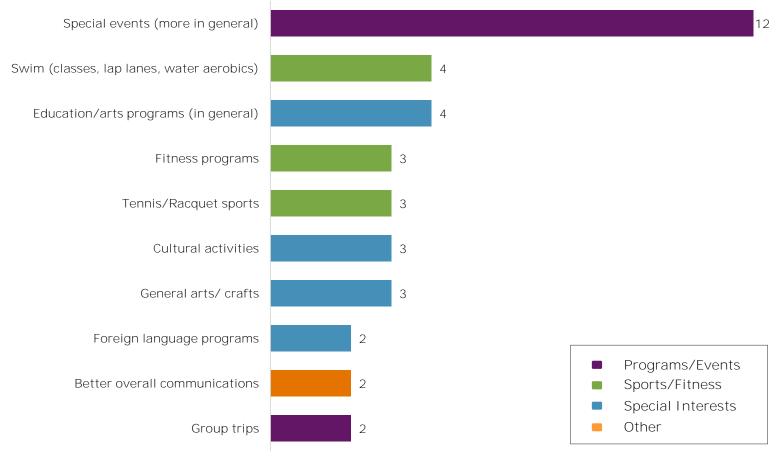
Added adult programming of interest focuses on more sports and fitness options, especially among older adults. Note that specific special interests (usually language classes, cultural activities) are often cited as well.





A few comments for added programming were offered which were not agespecific.

Other programs or special events







V. Opinions Regarding Potential PDOP Recreation <u>Center</u>



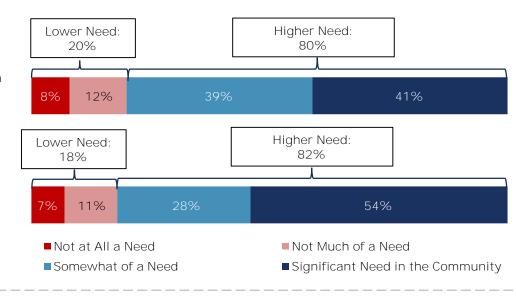


At least four in five respondents feel that a community rec center is needed in Oak Park, and support its construction via grants and donations.

- When first described, 41% feel this facility represents a "significant need" in the community. This opinion increases to 54% when informed that it would in part provide after-school gym use and activities for middle-/high-school children.
- When informed that the facility will be funded with grants and donations (and not with a tax increase), respondents are in support by more than a 5:1 margin (though much of this support is "not strong" at 44%, vs. 41% "strong").

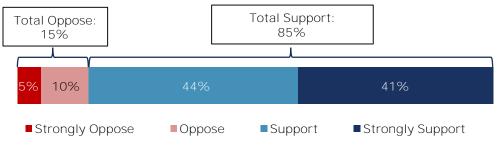
The PDOP is considering the construction of a community recreation Center featuring gymnasium space, a fitness center, an indoor walking/jogging track, and an indoor pool which includes a water play area, lanes for lap swimming, and a warm water therapy pool. In general, would you say that this type of facility represents:

While this facility would provide recreational opportunities for all Oak Park residents, it will also provide middle- and high-school students with free open gym and activities in a safe place after school. Knowing this, would you say that this facility represents:



To pay for the construction of a new community recreation center, the Park District will seek grants and private donations as part of a fundraising campaign (instead of seeking a property tax increase). How much do you support or oppose building a community recreation center as described earlier?

aQityresearch





As age increases, the perceived need for an indoor rec center decreases.

- > Similarly, the sense of need decreases along with household income (greater need among more affluent residents, less need among lower income households).
- Note that roughly one in four men, non-children households, ages 55+, and long-term Oak Park residents feel an rec center is not necessary across both arguments tested.

Statements/Descriptions Regarding Proposed Rec Center	Not Much/Not At All A Need in the Community	Somewhat of a Need	Significant Need
	20% Overall	39% Overall	41% Overall
The PDOP is considering the construction of a community recreation Center featuring gymnasium space, a fitness center, an indoor walking/jogging track, and an indoor pool which includes a water play area, lanes for lap swimming, and a warm water therapy pool. In general, would you say that this type of facility represents:	 Men (25%) No children in HH (26%) PDOP non-users (41%) Under age 35 (30%), 55 to 64 (24%), 65+ (27%) Lived in OP 35+ yrs. (27%) North-Central (31%) Condo residents (31%) Renters (26%) HH income <\$50K (55%) 	 Ages 45-54 (45%) Lived in OP <5 yrs. (48%) Central (44%) and Far South regions (43%) White households (42%) Townhouse dwellers (62%) HH income \$150K-\$199.9K (56%) 	 Women (46%) HH with children (50%) PDOP users (43%) Ages 35-44 (48%) Central (44%) and Far South regions (43%) HH income \$50K-\$749K (53%), \$75K-\$99.9K (48%), \$200K+ (52%)
While this facility would provide	18% Overall	28% Overall	54% Overall
While this facility would provide recreational opportunities for all Oak Park residents, it will also provide middle- and high-school students with free open gym and activities in a safe place after school. Knowing this, would you say that this facility represents:	 Men (24%) No children in HH (24%) Non-PDOP users (38%) Ages 55+ (27%) Lived in OP 35+ yrs. (26%) North-Central residents (25%) HH income <\$50K (40%) 	Children in HH (32%)Hispanic (35%) and white residents (31%)	 Women (60%) HH with children (69%) PDOP users (55%) Ages 35-54 (64%) Lived in OP <5 yrs. (62%) HH income \$200K+ (67%)





A plurality (44%) say they support this proposed rec center "not strongly", with nearly as many registering as "strong" supporters.

- > Consistent with early findings, younger households with children, those with the highest incomes, and women tend to be the strongest supporters.
- Men are more likely to be "not strong" supporters, along with white residents overall.
- While a majority support the concept (strongly or not strongly) based on this description (68% or more across all subgroups), the opposition tends to be stronger than average among lower income households, both the youngest and oldest residents, those without children, and African American households.

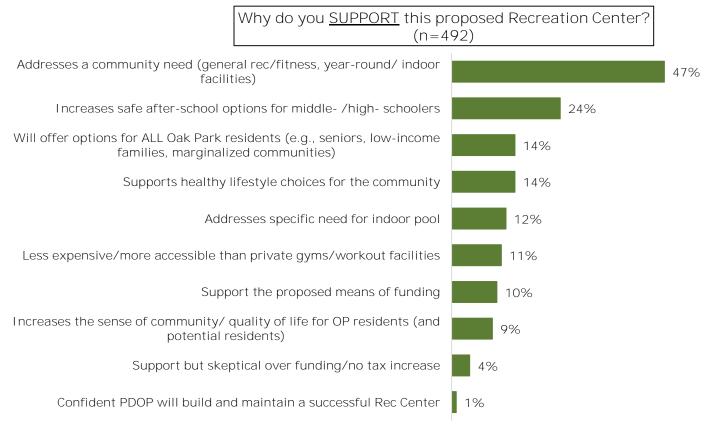
Support/Oppose Rec Center	Strongly Oppose + Oppose	Not Strongly Support	Strongly Support
	15% Overall	44% Overall	41% Overall
To pay for the construction of a new community recreation center, the Park District will seek grants and private donations as part of a fund-raising campaign (instead of seeking a property tax increase). How much do you support or oppose building a community recreation center as described earlier?	 No children in HH (18%) Non-PDOP users (25%) Under age 35 (24%), 65+ (23%) Lived in OP 35+ yrs. (19%) African American households (20%) HH income <\$50K (32%) 	- Men (48%) - White households (48%) - Townhouse dwellers (63%)	 HH with children (50%) Women (45%) Ages 35-44 (56%), 45-54 (50%) HH income \$200K+ (50%)





Supporters of a recreation center most often cite the community-wide need for this facility, with one in four especially wanting it for teen activities.

- > Other reasons for support target specific reasons or themes, such as health equity across all segments of the community (14%), and the need to promote healthy activities and behaviors (14%).
- About one in ten (11%) recognize that a PDOP facility will likely be less expensive than other fitness options nearby.







healthy and out of trouble."

Sample Verbatims: Support for Rec Center

Addresses a community need (general rec/fitness, year-round/ indoor facilities) (47%):

"All of the facilities listed are exactly what I want. I have to join 3-4 different gyms/programs to meet my needs for exercise (yoga center, park district classes, YMCA membership and park district lap swim in the summer). It's too expensive!!! I look at other towns and am jealous of the amazing faculties they have for swimming."

"The fact that this facility does not exist is really a gaping hole in my estimation. It would serve a public need that is not met at all now that the option of using the Concordia pool has been unavailable for years, it has the potential to serve residents of all ages, and is sorely needed by the student swimmers in the area." "Because Oak Park/Chicago has 9 months of the year that are NOT summer!!!! It is great to have parks and outdoor pools, but for the majority of the year, our climate does not support us using those outdoor options. Indoor facilities offer a healthy option for children and adults alike to stay active year round." "I feel this is a basic facility that a village with a park district should have. There should be a hub for the park district where one could go for classes, recreation, sign up. Rural communities with a much smaller tax base manage to have this, and I found it surprising that Oak Park didn't have a community center."
"An indoor rec center is important to provide indoor activities for kids and adults of all ages to stay active during our long, cold winters and rainy days. Stay

"I think a facility such as this is necessary for youth, seniors and residents with mobility issues who still want/need some form of recreational activity in an unintimidating environment."

"An indoor recreational center is absolutely necessary. During our long winter months walking or running is almost impossible."

"Because I feel it meets a need in the community, because I can see how my family would benefit from and use the facility, and how it would support the families of Oak Park."

"Not only would this recreation center provide residents with the activities that are lacking in Oak Park, especially in the Fall, Winter and Spring, but it would be a common space for residents to come together."

"Oak park needs a place for year round use. It will be a great, single place to play and gather."

"The community needs a place that can be used year round and that will provide fitness services for all ages. Having an indoor pool would be a big improvement for our town."

"The overall goals/purpose of the facility would fill a need and it would be nice if it didn't impact property taxes."

"Our residents of all ages need this...our families, our teens, our seniors, would all benefit from the ability to have this facility in our community. I think for the property taxes we pay we deserve to have this in the community and would make our community more attractive to renters and homeowners, it would be wonderful to have this happen."

"People of Oak Park often have to go to other communities for this purpose. Forest Park has a nice new facility, many people in Oak Park use the River Forest Community Center frequently. Both youth and adult sports programs are always short on space or looking to other communities for a place to play."





Sample Verbatims: Support for Rec Center (cont'd)

Increases safe after-school options for middle- /high- schoolers (24%):

"A center with a combination of facilities is a great idea: it is very practical. I particularly like the fact that it would be open to middle and high school students."

"I firmly believe that the neighborhood should provide activities for the kids."

"I think kids and the community could always use more free or low-cost spaces to spend their free time, especially if it's not going to come out of increased property taxes."

"We need more places for our teens to play and relax with supervision by caring adults."

"I would like a facility that I could personally enjoy utilizing, and we desperately need a place and activities for teens after school to alleviate some of the burden on the library."

"Teens need a safe space during after school hours to keep them safe and out of trouble."

"Providing teenagers with healthy activities is good for them and good for the community; good preventative health for them and positive alternatives to unhealthy or risky temptations that could harm them and the community."

"Kids always need a place to go after school. I support it if there are private funds to build it."

"A safe place for older kids to go after school would satisfy a definite need in this community."

"Having a safe place and activities for kids is important to keep them from finding other alternative activities."

"High school and middle school students need an indoor space for recreation and socialization."

"Important for mid/high schoolers to have a safe place where they can hangout after school (plus the need for an additional pool)."

"It seems like a good idea for young teens, pre-teens to have safe places for after-school fitness activities."

"It would be a great addition to the village, and a much needed safe space for young people."

"Provide a chance for the younger generation to engage in a positive activity!"

"Particularly the argument that middle and high school youth would have less expensive options, and options for individual free play not constrained by needing to only be in team sports."

"Recreational spaces for kids should be a priority, particularly outside of school hours."

"Students need a place to go after school for positive programs. Inter-generational opportunities are important, too, especially to promote equality."





Sample Verbatims: Support for Rec Center (cont'd)

Will offer options for ALL Oak Park residents (e.g., seniors, low-income families, marginalized communities) (14%):

"Although it's nice to have access to corporate fitness clubs such as FFC and other private fitness spaces, It would be nice to have a space that is for the public and community at large. I think an indoor pool space would be lovely and well serve the community including those who desire to take lessons or swim laps year round. Also, it would be nice to have a space that would welcome students and give them a space and outlet during the cold weather months."

"Despite a number of private, for-profit fitness centers in Oak Park, there isn't a general, affordable and modern facility accessible to a broad population."

"Gym and fitness center options are far too expensive. A dedicated community space that has these options would be a huge addition to the community and of great help to families and residents who can't afford other fitness center options. Very highly support this proposal."

"I support it only if it is affordable for all Oak Parkers."

"I think it would be beneficial for the community. If the fitness facilities were better I think more people would use them. Community/recreation centers provide and foster a strong sense of community which is very positive."

"If done properly, it should give residents an opportunity to maintain a healthy lifestyle, engage with other community members, and allow the entire family to enjoy the space together all at a reasonable price."

Supports healthy lifestyle choices for the community (14%):

"I would like it to be easier for Oak Park residents of all incomes to be physically active."

"Wider access to affordable fitness programs can result n a healthier populace, leading to lower health care costs and heightened productivity."

"Provide safe place for children. To fight obesity in children and adults. Health and social benefits for senior citizens."

"Physical activity is important for overall heath from youth to senior years. The earlier a person is exposed & engaged in recreational activities it'll encourage them to maintain a healthy lifestyle in their later years."

"It would give residents an opportunity to participate in physical activity, which would have health benefits."

"It will benefit the health and safety of the entire community."

"Fitness equals a healthy and happy community. Swimming and other recreational activities promote wellbeing and a sense of community. We need a facility here in Oak Park!

"Indoor facilities, especially for winter are needed and can greatly improve the health of the community."

"Health and wellness facilities are very important to the overall well being of the community."

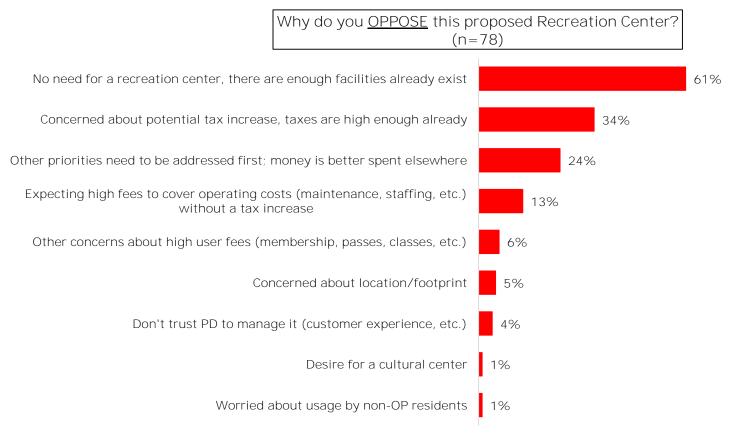
"Child obesity is a public health crisis - getting kids off their screens and engaged in healthy activity is big need."





Among the relatively few opponents, most simply feel that a rec center is not needed (61%) and/or that other priorities should be addressed (24%).

Note that 34% of opponents are skeptical about taxes with a new facility (34%), and others cite concerns about high user fees in general (6%) or to cover the ongoing maintenance of a new facility (13%).







Sample Verbatims: Opposition to Rec Center

No need for a recreation center, there are enough facilities already exist (61%):

"Duplicates other facilities around! Keep up your current facilities! Anyway Forest Park has a new Rec Center!."

"I don't believe there is a great need for this sort of facility in Oak Park. We live in a 5 square mile village, there are no shortage of gyms, yoga studios, spin studios, etc. We have a YMCA as well as the FFC and are near several other "full-service" gyms. We have ample basketball, soccer, baseball, and tennis courts/fields. There are marked crosswalks at virtually every intersection. My only hesitation is that there are certainly a portion of our residents who can't afford to frequent these places who may benefit from access through the park district. However, I would need to see some sort of proof that these are the citizens who would be served by this complex, as I very much doubt that they are."

"Don't think it is needed. Improve the parks instead."

"What's the need? We have a gym center and the Stevenson Center. Not sure what need you are trying to meet."

"I don't see myself or my family using it. There are existing options available."

"I feel there are other comparable facilities in the area already providing these services."

"Duplicates services provided by YMCA and high school. Doesn't the gymnastic center have a gymnasium for children?"

"I have a feeling we have some under-utilized facilities already. E.g., Dole doesn't seem to be used as much as it could. Maybe some adult classes moved there to free up space for youths. I DON'T think one facility where seniors, adults, teens and youths all would be invited is a very good idea. At least, explore and present the other options."

"Oak Park has enough facilities and swimming pools. The Park district does not need to get suckered into helping build another pool for the High School!"

"I just don't think it's needed. If there is a need for safe after-school activities, let the schools provide it and/or use existing Park District facilities. There's an indoor pool and gym at the YMCA. Most middle to upper class Oak Parkers already belong to a fitness club. Why duplicate what already exists? Even if you don't need to increase our taxes, you may destabilize tax-paying private providers. Why duplicate what they're already offering? If you want to provide recreational opportunities for those who can't afford private clubs, why not subsidize memberships?"

"I would be opposed because it is a duplication of services already provided in the community. The YMCA provides these services, as well as the high school & Fenwick has a pool, and we have the gymnastics center. Do not duplicate services! Continue what you are doing and do it well!"

"It sounds like a solution looking for a problem. There are many outlets for working out and other activities in the area."

"There isn't a clear need."

"This is a town with more than enough facilities."

"This is not a core government service and is excessive. In addition, this facility would directly complete with private section facilities which offer the same thing."





Sample Verbatims: Opposition to Rec Center (cont'd)

Concerned about potential tax increase, taxes are high enough already (34%):

"A community center would be an asset to the Village; however, our taxes are already too high and used for too many families from outside the Village. Children in the community already have school facilities to use for recreational purposes. And, unless you can guarantee that facilities would only be used to the benefit of Oak Park residents, we would not support building new facilities."

"Property taxes are out of control. I've spoken to folks with high incomes (\$200K + a year) who wanted to move to Oak Park and then picked other communities because of our outrageous taxes. We need to do something to bring these down to keep our community healthy in the long run."
"As a senior citizen on a limited/fixed income, the idea of an increase in property taxes to pay for this recreation is frightening. As much as I value such a project, if having to help pay for it would jeopardize my ability to afford to remain in my own home, I would have serious reservations about it."

"As my tax bill for my home is close to \$25,000 per year (5 fold increase over time) and I cannot think of another facility that the community needs. Many people in the USA grow up without a swimming pool for the students. Cover the Ridgeland Pool if there is a need for a pool for the high school."

"If it could be built without raising taxes I would support it - I just don't trust it could happen without raising already oppressive taxes."

"It is not needed. Eventually some costs will have tax implications. The PD is doing a great job with the existing facilities so don't mess up by adding an unneeded one. It will take a potentially taxable property off the tax rolls."

"Our taxes are insane and to waste residents hard earned money for frivolous ideas like this is offensive."

"Our taxes are too high now! All facilities need to be manned, maintained and periodically upgraded. There are private companies ready, willing and able to provide these kinds of facilities if they didn't have to compete against publicly subsidized facilities."

"Property taxes in Oak Park are so high that I must scrape the bottom of my fixed income bucket to pay them. It is doubtful that I will be able to stay in my Oak Park home much longer because the taxes are so high. I am generally opposed to ANYTHING that will increase property taxes."

"There's already the Y, private gyms and similar resources in the community this would be duplicative of. Long term financial stability and upkeep would fall as an additional tax burden on Homeowners who already have high taxes.

"The racial achievement gap in education needs to be the highest investment priority in the Village. Regardless of how construction is funded, ongoing maintenance and operations will undoubtedly be funded by property tax. Any tax increases will force more low income families and families of color out of Oak Park. So, PDOP funds would be better spent as the have been spent, on the ongoing and continuous improvement of programs and facilities."





Sample Verbatims: Opposition to Rec Center (cont'd)

Other priorities need to be addressed first; money is better spent elsewhere (24%):

"I think the Village has plenty of facilities for park and fitness activities. Even with private donations, a new facility is not needed and will use up valuable space and resources. Any additional funds should be used towards maintaining current facilities."

"Money would be better spent maintaining existing facilities."

"The high school should be upgraded first."

"This community has GOT to rein in expenses. No matter what the taxes have got to brought under control and we have to live within our means by separating needs and wants. I will be forces out of my home soon if the taxes continue on the same trajectory as they have been."

"PDOP is far too focused on erecting facilities. You're stockpiling reserves to build your next fantasy project instead of minimizing the fees you charge for children's sports programs and camps and/or should further minimize the collective tax burden."

"Creating such a facility reduces the extremely limited park land availability for nature appreciation. Too much stress is placed on structured activity and too little on self-directed activities, especially for over-scheduled children."

Expecting high fees to cover operating costs (maintenance, staffing, etc.) without a tax increase (13%):

"Financial burden on the community both to build and to maintain."

"The facility may (possibly) be built without local tax support, but it can not operate without local tax support. Maintaining and maximizing use of current facilities is preferable."

"Unless it was totally 100% paid for outside of taxpayer dollars (including ongoing maintenance, etc.), I don't feel the need would justify it."

"Will always have an impact on taxes; even if it could be built totally off the tax rolls, it would need to be staffed and have supervisors all of whom would be on the tax system; how many hours open? utility costs, etc. would be paid for by taxes. Oak Park has the highest tax burden in the county -- of course that's not the PD's fault, but the burden for older folk is still there."

"With what we pay in taxes the programs and pool passes should be cheaper for residents and more costly for non-residents. There has never been a big enough difference to justify all the taxes we pay. The outdoor pool(s) are almost impossible to swim laps in, but for the few times we can the cost of the pool pass makes it a bad investment. I expect the same will be true of this new center."

"How would facilities maintenance be paid? Usage fees could be very high. Likely the location where it would be built would take property off the property tax rolls."





Three in five said they are willing to donate to help cover the rec center's construction costs, though much of this intention is "soft".

- Twice as many (40%) are only "somewhat" likely to donate as those "very" likely to do so (21%).
- Willingness to donate is strongest among those who can most afford to do so, namely higher income households and homeowners. Residents in the Central part of Oak Park also tend to be willing to contribute.
- Those without children in the household are least likely to donate, along with lower income adults and apartment/condo residents.

Willingness to Donate to Raise Funds for New Rec Center (n=614)Not Very Likely, 19% Very Likely, 21% Not at All Likely, 20%

Especially:



- Under age 35 (29%) or 55+ (27%)
- Lived in OP 35+ yrs. (28%)
- No children in HH (25%)
- HH income <\$50K (45%)
- N-Central region (31%)
- Apartment (26%) and condo dwellers (27%)



- No children in HH (23%)
- HH income \$50K-\$74.9K (26%); \$100K-\$149.9K (23%), \$150K-\$199.9K (27%)
- Hispanic HHs (40%)
- S-Central (25%) and Far South regions (24%)



- Ages 35-44 (53%)
- HH with children (51%)
- HH income \$150K-\$199.9K (50%), \$200K+ (55%)
- Homeowners (45%)
- Central (43%), S-Central (44%), and Far South regions (46%)



- Ages 45-54 (32%)
- Lived in OP 5-24 yrs. (27%)
- HH income \$200K+ (28%)
- Far-N (27%) and Central regions (25%)

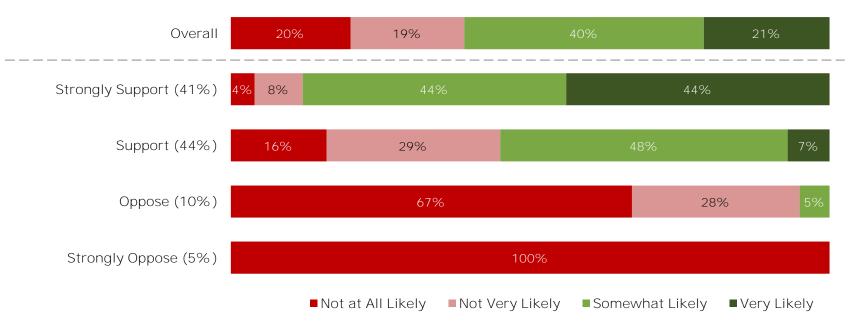




Even among the "strong" supporters of the described rec center, much of the willingness to donate is "soft".

Many of the "not strong" supporters (45%) are unlikely to contribute to help pay for the construction of this facility.

Rec Center Supporters and Opponents: Willingness to Donate to Raise Funds for Construction (n=614)



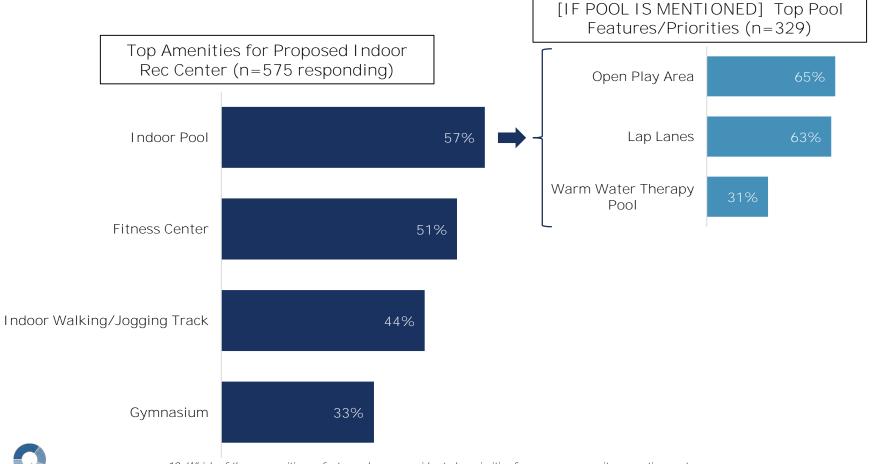




Oitvresearch

When asked which indoor amenities in the rec center description are most important, at least half again cite the indoor pool (especially an open swim area and lap lanes) along with a fitness center.

In this context, an indoor track was also identified by 44% as a priority.





There are clear priority differences by age and certain socio-economic characteristics.

- Some form of indoor water facility is a priority among those with children, apartment dwellers, and mid- to high-income households. But specific pool features have different levels of appeal to specific segments:
 - Older adults seek a lap pool and/or warm water therapy pool, whereas the open pool is a top priority among younger/newer residents, those with children, and African American households.
 - The apartment and townhouse residents are drawn more to lap lanes and a warm water therapy pool.
- Younger residents with mid-range incomes continue to place top priority on a fitness center, while an indoor track appeals most to older/long-term residents. Gym space tends to be a top choice among middle-age and higher income adults.

Differences by Subgroups: Priorities for Rec Center Amenities

Rec Center Amenities	Most Interested/Highest Priority
Indoor Pool (57% Overall)	 Children in HH (67%) Ages 35-44 (63%), 45-54 (66%) Hispanic (78%) and Asian (79%) HHs Apartment dwellers (66%) HH Income \$100K-\$149.9K (66%), \$200K+ (65%)
Fitness Center (51%)	Under age 35 (59%), 45-54 (55%)Central region (62%)HH income \$50K-\$74.9K (66%), \$75K-\$99.9K (62%)
Indoor Walking/ Jogging Track (44%)	 Ages 45-54 (50%), 65+ (54%) Lived in OP 5-14 yrs. (51%), 35+ yrs. (49%) Townhouse dwellers (63%) HH income \$75K-\$99.9K (66%)
Gymnasium (33%)	 Ages 45-54 (48%) Lived in OP 5-24 yrs. (41%) HH income \$75K-\$99.9K (37%), \$150K-\$199.9K (50%)

Pool Amenities	Most Interested/Highest Priority	
Open Play Area (65%)	 Under age 55 (74%) Women (71%, vs. 57% of men) Children in HH (75%) Lived in OP <5 yrs. (70%), 5-14 yrs. (81%) African American HHs (78%) 	
Lap Lanes (63%)	 Ages 55-64 (78%) Lived in OP 25-34 yrs. (82%) N-Central region (74%) Townhouse dwellers (89%) 	
Warm Water Therapy Pool (31%)	 Ages 55-64 (36%), 65+ (56%) No children in HH (43%) African American HHs (65%) Apartment dwellers (44%) 	





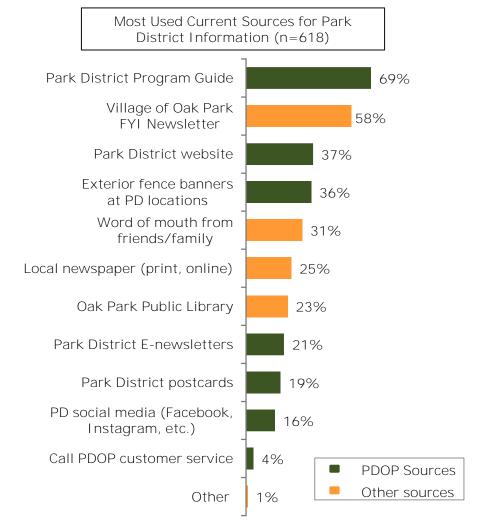
VI. PDOP Communications





When seeking information about PDOP events, programs or facilities, the printed program guide is the top source, followed closely by the Village newsletter.

- ➤ With the exception of non-PDOP visitors or users, a majority of all segments refer to the program guide to get Park District information. This is especially true among those with children and adults age 35-44.
- The Village FYI Newsletter is most often used by older adults (ages 55+) and long-term residents (lived in Oak Park 35+ years).
- The PDOP website ranks third overall and is especially used by women (43%, vs. 30% of men), residents aged 35-54, and Asian households.
- Nearly as many (36%) cite the District's fence banners as a source of information (especially the newest/youngest Oak Park residents).
- ➤ The next top PDOP channels cited are:
 - District E-newsletters (especially among women, PD users, Hispanic and African American households);
 - Postcards (mostly newest residents less than 5 years in Oak Park, condo dwellers);
 - Social Media (almost exclusively PD users).



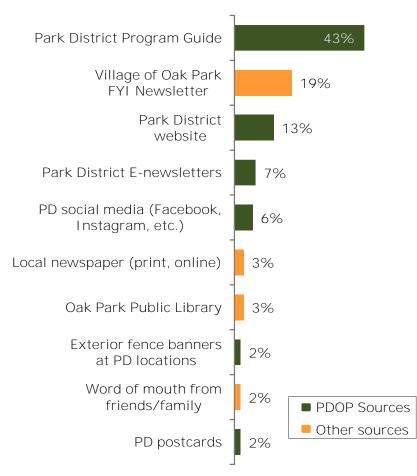




When asked for their most preferred PDOP information source, the program guide is clearly the "go-to" option.

- ➤ The Program Guide is especially the top choice among:
 - Women (49%, vs. 37% of men);
 - Hispanic households (64%);
 - Homeowners (49%).
- > Those relying most on the Village FYI newsletter tend to represent a completely different profile, namely:
 - Men (24%, vs. 15% of women)
 - Both the youngest (25% of those under 35) and oldest residents (24% of those 55-64, and 29% of those 65+);
 - Long-term residents, 35+ years in OP (31%);
 - African American households (24%);
 - Renters (26%, vs. 16% of homeowners), and apartment dwellers (31%);
 - Those without children (25%).
- > The PDOP website tends to be most preferred by:
 - Ages 35-54 (10%) and those with children (11%);
 - HHs earning \$150K-\$199.9K (12%).
- ➤ Those favoring social media tend to represent a similar profile as those favoring the website:
 - Children in the HH (18%);
 - Ages 45-54 (21%);
 - HH incomes of \$150K+ (20%).









Preferred PDOP Information Channels (cont'd)

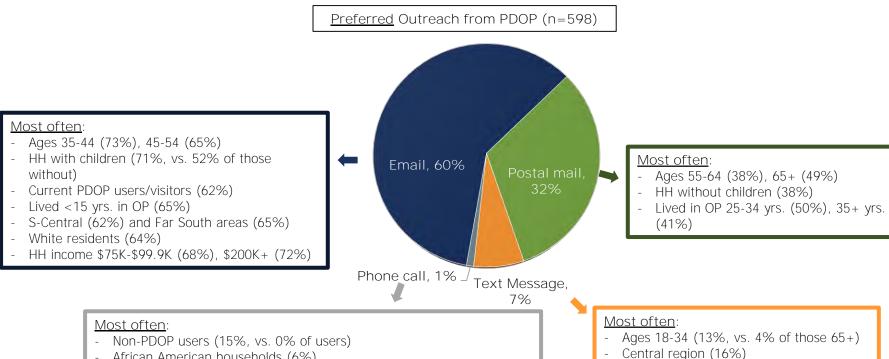
- > While the remaining communications channels are cited less often, each appeals slightly more to very specific groups in the community.
- > Older residents tend to be among those most likely to cite preferring local newspapers (11% of those age 65+, vs. 3% overall) or the Public Library (5% of those age 55+, vs. 0% of those under age 45) when seeking PDOP information.
- > Outdoor fence banners tend to be preferred most by renters (6%, vs. 1% of homeowners) and those in condos (11%, vs. 2% overall).
- Lower income residents are slightly more inclined to most prefer getting PDOP information from:
 - Word of mouth (mentioned by 10% of those earning under \$50K, vs. 2% overall);
 - PDOP postcards (5% of those earning \$50K-\$74.9K, vs. 1% overall).





The previous findings identified how respondents seek information about the PDOP. The survey also tested how they want the PDOP to reach out to them.

- Most (60%) prefer getting emails from the district. These respondents reflect the profiles of those who are the most avid PDOP users and participants (ages 35-54, with children).
- One in three adults prefer getting information via USPS, especially nearly half of the older and long-term village residents, and those without children.
- Eight percent prefer text messaging, including small percentages of younger adults and African Americans.



- African American households (6%)
- Renters (4%) and apartment dwellers (5%, vs. 0% of homeowners)
- HH income < 75K (6%)

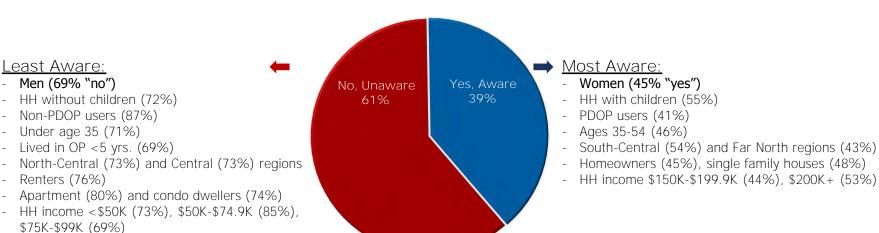
- African American households (14%)



Three in five are unaware of the District's needs-based scholarship and discount program for low-income residents.

- Those most familiar report the highest incomes and tend to be homeowners, along with more "regular" Park District users (women, ages 35-54, those with children).
- Ironically, awareness is much lower among the types of residents who would qualify for these discounts, namely lower income households. Continued education opportunities also exist more with non-PDOP users, the newest residents and renters, men, and those without children (low awareness).

Awareness of PDOP's Scholarship Program (n=615)







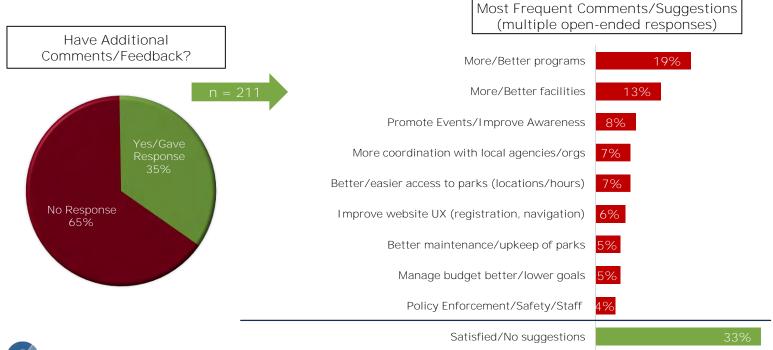
VII. Final Comments/Suggestions





About one-third offered final comments at the end of the survey, most often suggestions that the PDOP keep doing what it's doing (no changes sought).

- The most frequently cited suggestions echo previous survey comments, namely:
 - Expanded and/or improved programming for working adults, seniors, teens, and those with mobility issues (19%);
 - Improved/new facilities including support for a potential Rec Center and the need for an indoor pool (13%);
 - Stronger promotion and information about the District, its events, etc. (8%);
 - More coordination with local agencies, organization and private business, e.g. eliminating redundant offerings, partnering with schools to bring the community an indoor pool facility (7%).







Sample Verbatims: Final Comments

More/Better programs (19%):

"I don't know how to use the park district right now. I'm too young for senior activities but pay for a gym to get the flexibility we need to workout (including swimming) around our work and school schedules."

"Offer more classes for early childhood and offer more fitness classes in the early AM time for working adults."

"More imaginative programs for seniors."

"It would be great if teens had opportunities to apply for summer jobs in person and/or there are training and volunteer programs to offer teens a way to get ready to work. Would love to see "ready to work" programs. AND, hire 15 year-olds."

"Provide more programs for those with mobility issues."

More/Better facilities (13%):

"Upgrade fitness equipment, mats etc. consistently throughout the Village, provide more classes/alternate locations in the south/central part of the Village."

"I'm proud of our parks. We need to provide a facility for our rising teens and tweens to play ball inside during the winter. This is a service not only for our children, but also for children in our neighboring communities."

"Not sure if this pertains to the PDOP, but we've been frustrated with the state of disrepair in the Dole Library building. The wheelchair accessible button doesn't work, the elevator was broken for a long time, and the heat is often overwhelming during transitional seasons."

"Keep up the great work and please convince the village to build the recreational center to benefit the community and students with an indoor enclosed pool and fitness center to allow affordable access to fitness and healthy lifestyles."

"I'm super excited about the possibility for a new center with the above mentioned facilities without raising it taxes- if that were the case, I wouldn't want it. I think it will take a good program to excellent!"

Promote events/Improve awareness (8%)

"Do more marketing to get your programs better known in the community."

"I still don't know about half of the things the Park District has. I only see stuff in passing and really don't know what there is to offer. Many things I see at Ridgeland Common but I can't get there that frequently. I would like to see more things around me."

"Maybe just more detailed info on events, maybe online. Since we are new to the area, we aren't totally sure what happens at some."

"More specific and targeted information being sent, more info available at events like Farmers Markets, etc."

"The communication could be better. I didn't know about the Park District's punch card program until a friend told me. Also, I didn't get an email notifying me when Polar Bear passes were available. I'm not sure if there's a regular e-newsletter, but I'd like one."





Sample Verbatims: Final Comments (cont'd)

More coordination with local agencies/organizations/private businesses (7%)

Better/Easier access to parks (locations/hours) (7%):

"Haven't been able to utilize park district much because activities were not accessible for disabled family member."

Improve website (UX, registration, navigation) (6%)

"I find the website can be difficult in terms of finding something specific, that I 'know' is there, I just can't find it in the website or the search engine."

"I now prefer to receive the seasonal paper PDOP program ONLY because it is very difficult to search programs online. If there would be an online tool that allowed to make selections based on age, day of the week, etc. I would definitely prefer not to receive a paper brochure because of environmental concerns."

"Improve PDOP site navigation; improve calendar without sending it via email."

"Invest into the stability and mobile device-friendly features of your online services."

"Website for registering needs to be improved. It takes four of five times of negotiating the website before a registration takes. Also, registration online has to occur several days before the class, so this results in in person registration. This doesn't make a lot of sense."



[&]quot;All agencies should work together instead of separately."

[&]quot;Collaborate with OPRF to get an indoor pool. Keep up the good work. I am proud of my park district!"

[&]quot;Cooperate with tax saving strategies to consolidate with other agencies."

[&]quot;Figure out how to partner with school district to meet needs of the community me schools (indoor pool)."

[&]quot;Please work with the schools and village (and sports leagues) to be more efficient."

[&]quot;Longer season for lap swim at Ridgeland. Those of us who do not drive and live in central OP cannot access Rehm. It doesn't have the public transportation that Ridgeland has!"

[&]quot;Make the ecology center in Austin Gardens more accessible."

[&]quot;Maybe "trial" classes, or classes on Sunday."

[&]quot;I would need classes in the evenings and weekends, and I would need them to be affordable."



Sample Verbatims: Final Comments (cont'd)

Better maintenance/upkeep of parks (5%):

Manage budget more effectively/lower goals (5%):

"Be more careful with how you spend."

"Continue to do what you do well! Forget about adding a rec center and running the risk of extending yourself too far as well as raising the cost of everything either through taxes and fees."

"Hold down administrative and marketing costs."

"I'd be in favor of scaling back on the amount of events as a cost cutting measure."

"Just use the tax money wisely and make it count."

Policy Enforcement/Safety/Staff (4%):

"Please enforce your dogs on a leash policy, this actually goes for the whole of Oak Park."

"Enforce dog leash ordinance. Create a task force to pick up after dogs. Enforce all dog ordinances."

"Support safe bike paths in Oak ark and surrounding suburbs."

"Greater presence of park district employees at the parks. This is not a safety concern, but just have someone around overseeing things, showing an interest in the neighborhood kids and organizing spur of the moment activities. That's what it was like for my children. It's not like that for my grandchildren."

"Could training better to the personal and insist to be polite when somebody ask questions. If they do not know the answer look out for manager."



[&]quot;Snow plowing side walks would be wonderful. It's my understanding Forest Park has found a way."

[&]quot;Those banners on the fences are really unsightly. The parks are generally attractive spaces and the banners really detract from that."

[&]quot;Provide and maintain recycling waste bins in more locations in each park and facility."

[&]quot;Set garbage cans AWAY from park benches! They STINK!"

[&]quot;Check on the parks."

[&]quot;The budget should contain enough to maintain the parks."

[&]quot;Spend my taxes wisely. Don't find ways to spend the entire budget so your following budget stays the same."



Appendices: Topline Summary







2019 Community Survey: Topline Results

Based on n=618 responses

Dates of Data Collection: 4/23 through 6/29

Weighted to Census Data for Oak Park by Region, Age, Gender, and Race/Ethnicity.

1. How long have you lived in Oak Park?

rating, just select "Unfamiliar".

ss than 5 years	25%
5 - 14 years	29%
15 - 24 years	18%
25-34 years	12%
35+ years	16%
ean (average)	16.9 years
	15 - 24 years 25-34 years

2. Please rate your overall opinion of each agency below. If you are not familiar enough to give a

A. Village of Oak Park	
Highest regard (9-10)	22%
Very positive (8)	30%
Somewhat positive (6-7)	26%
Neutral (5)	11%
Negative (0-4)	11%
Mean (average)	7.1
Unfamiliar*	5%
ase n=592)	
B. Oak Park Elementary School D	ist. 97
Highest regard (9-10)	32%
Very positive (8)	28%
Somewhat positive (6-7)	26%
Neutral (5)	7%
Negative (0-4)	7%
Mean (average)	7.5
Unfamiliar*	41%
ase n=453)	
C. Oak Park River Forest High Sc	hool
Highest regard (9-10)	30%
Very positive (8)	27%
Somewhat positive (6-7)	27%
Neutral (5)	7%
Negative (0-4)	9%
Mean (average)	7.4
Unfamiliar*	46%

(continued) Please rate your overall opinion of each agency below. If you are not familiar enough to give a rating, just select "Unfamiliar".

D. Park District of Oak Park	
Highest regard (9-10)	51%
Very positive (8)	26%
Somewhat positive (6-7)	13%
Neutral (5)	6%
Negative (0-4)	4%
Mean (average)	8.2
Unfamiliar*	5%
Base n=589)	
E. Oak Park Public Library	
Highest regard (9-10)	74%
Very positive (8)	17%
Somewhat positive (6-7)	7%
Neutral (5)	1%
Negative (0-4)	1%
Mean (average)	9.1
Unfamiliar*	5%
Base n=596)	
F. Oak Park Township	
Highest regard (9-10)	35%
Very positive (8)	25%
Somewhat positive (6-7)	19%
Neutral (5)	14%
Negative (0-4)	7%
Mean (average)	7.4
Unfamiliar*	55%

3. What do you like most about the Park District of Oak Park, or what does it do well?

Results for open-ended questions will be included in the final report.

4. What do you dislike most about the Park District of Oak Park, or what could it do better?

Results for open-ended questions will be included in the final report.



(Base n=442)



5. What percent of your property taxes do you think goes to the Park District of Oak Park?

Median (midpoint)	5.0% of taxes
Mean (average)	8.1% of taxes
Over 10%	19%
6-10%	28%
4-5% (correct response)	27%
0-3%	26%

6. Are you aware of the Park District's scholarship program, which provides financial assistance to low income residents/families of all ages to make PDOP programs and facilities available to all?

Yes	39%
No	61%

 Below is a list of Park District of Oak Park facilities and parks. Please read through the entire list and indicate which one(s) you or others in your household have used or visited in the past 12 months. (multiple responses, base n=618)

PARKS	
Scoville Park	59%
Rehm Park	44%
Austin Gardens	42%
Taylor Park	33%
Fox Park	31%
Longfellow Park	29%
Maple Park	29%
Barrie Park	28%
Lindberg Park	26%
Euclid Square Park	24%
Mills Park	23%
Field Park	21%
Carroll Park	16%
Andersen Park	15%
Stevenson Park	12%
Randolph Park	7%
Wenonah Park	3%

FACILITIES	
Oak Park Conservatory	52%
Ridgeland Common Recreation Complex	39%
Rehm Pool	37%
Ridgeland Common Pool	31%
Cheney Mansion	26%
Gymnastics & Recreation Center	25%
Pleasant Home	21%
Paul Hruby Ice Arena	15%
Austin Gardens Environmental Center	13%
Fox Center	12%
Longfellow Center	9%
Stevenson Center	8%
Barrie Center	7%
Carroll Center	5%
Andersen Center	5%
Field Center	5%
Hedges Administrative Center	4%

8. Which park or facility do you use most often? (single response)

PARKS	
Scoville Park	8%
Rehm Park	6%
Taylor Park	6%
Longfellow Park	4%
Austin Gardens	4%
Lindberg Park	3%
Barrie Park	3%
Mills Park	2%
Maple Park	2%
Field Park	2%
Randolph Park	2%
Carroll Park	2%
Euclid Square Park	2%
Stevenson Park	1%
Andersen Park	1%
Fox Park	1%
Wenonah Park	0%

(Base	n=539)	

FACILITIES	
Oak Park Conservatory	13%
Rehm Pool	8%
Ridgeland Common Recreation Complex	8%
Ridgeland Common Pool	5%
Gymnastics & Recreation Center	5%
Paul Hruby Ice Arena	3%
Cheney Mansion	2%
Pleasant Home	1%
Austin Gardens Environmental Center	1%
Fox Center	1%
Andersen Center	1%
Barrie Center	1%
Longfellow Center	1%
Field Center	1%
Stevenson Center	0%
Hedges Administrative Center	0%
Carroll Center	-





Thinking about the parks and facilities that you visited, rate your satisfaction with each of the following:

A. Overall experience	
Extremely satisfied (9-10)	60%
Very satisfied (8)	25%
Somewhat satisfied (6-7)	10%
Neither satisfied nor dissatisfied (5)	4%
Dissatisfied (0-4)	1%
Mean (average)	8.6
Base n=579)	
B. Overall cleanliness, maintenance, o	and upkeep
Extremely satisfied (9-10)	58%
Very satisfied (8)	23%
Somewhat satisfied (6-7)	15%
Neither satisfied nor dissatisfied (5)	2%
Dissatisfied (0-4)	2%
Mean (average)	8.5
Base n=579)	
C. Overall safety	
Extremely satisfied (9-10)	62%
Very satisfied (8)	23%
Somewhat satisfied (6-7)	10%
Neither satisfied nor dissatisfied (5)	4%
Dissatisfied (0-4)	1%
Mean (average)	8.7
Base n=580)	
D. Overall access (parking, paths, e	ntrances)
Extremely satisfied (9-10)	62%
Very satisfied (8)	18%
Somewhat satisfied (6-7)	13%
Neither satisfied nor dissatisfied (5)	3%
Dissatisfied (0-4)	4%
Mean (average)	8.5
Base n=580)	
E. Overall service provided by Park D	District staff
Extremely satisfied (9-10)	56%
Very satisfied (8)	22%
Somewhat satisfied (6-7)	14%
Neither satisfied nor dissatisfied (5)	5%
Dissatisfied (0-4)	3%
Mean (average)	8.3

10. If you are dissatisfied with any Park District of Oak Park facility or park, which one(s) and why?

Results for open-ended questions will be included in the final report.

11. [IF NON-USER/NON-VISITOR TO PDOP PARKS/FACILITIES]: Which of the following reasons explain why you have not visited/used a Park District of Oak Park facility or park recently? Select all that apply.

Do not have children or children are grown	n=17
Too busy/Don't have time	14
Unaware of/Unfamiliar with the Park District and/or its parks and facilities	7
Just not interested – e.g., not very active	5
Use other facilities for recreation/activities	4
Cost/Fees are too high	4
Location issues, lack of transportation	4
No facilities or activities offered for my age group	3
Poor health, mobility issues	1
Dislike the Park District, had a bad experience	0
Inconvenient scheduling/hours of operation	0
Unable to find child care in order to participate	0
Poor quality/condition of the park facilities	0
Other reason (please specify)	4
(Base n=32)	

12A. [ALL RESPONDENTS]: Please indicate if you or any household member uses or has a need or interest in the following <u>indoor</u> recreational facilities. (% "Yes" for each)

 A. Indoor pool for general recreation, swimming lessons, open play, etc. 	43%
B. Fitness center	46%
C. Warm water therapy pool	20%
D. Indoor pool for lap swimming	33%
E. Indoor pickleball courts	11%
F. Gym space for basketball, volleyball, etc.	22%
G. Indoor running or walking track	39%
H. None of the above	23%





12B. [FOR EACH, IF "YES"]: On a scale of 1 to 5, please select how well each of those needs or interests are being met – whether they are provided by the Park District of Oak Park or <u>any other source</u>.

lessons, oper	play, etc.
Completely (5)	7%
Somewhat (4)	12%
Average (3)	20%
Not very (2)	18%
Not at all (1)	43%
Mean (average)	2.2
(Base n=255)	
B. Fitness c	enter

B. Fitness cent	
Completely (5)	15%
Somewhat (4)	21%
Average (3)	24%
Not very (2)	12%
Not at all (1)	28%
Mean (average)	2.8
(Base n=283)	

(Base n=283)	
C. Warm water then	apy pool
Completely (5)	13%
Somewhat (4)	12%
Average (3)	10%
Not very (2)	9%
Not at all (1)	56%
Mean (average)	2.2
(Base n=135)	

(Base n=135)	
D. Indeer pool for lap	swimming
Completely (5)	13%
Somewhat (4)	11%
Average (3)	16%
Not very (2)	12%
Not at all (1)	48%
Mean (average)	2.3

(Base n=211)

Completely (5)	5%
Somewhat (4)	7%
Average (3)	8%
Not very (2)	15%
Not at all (1)	65%
Mean (average)	1.7
Base n=65)	

 F. Gym space for basketball, volleybordetc. 		
Completely (5)	9%	
Somewhat (4)	20%	
Average (3)	28%	
Not very (2)	20%	
Not at all (1)	23%	
Mean (average)	2.7	
(Base n=106)		

G. Indoorrunning or we	alking track
Completely (5)	6%
Somewhat (4)	7%
Average (3)	14%
Not very (2)	19%
Not at all (1)	54%
Mean (average)	1.9

(Base n=249)

13. Of those indoor recreation facilities, which <u>one</u> do you think should be a top priority for the Park District of Oak Park to provide?

	 A. Indoor pool for general recreation, swimming lessons, open play, etc. 	27%
	B. Fitness center	26
	C. Warm water therapy pool	5
	D. Indoor pool for lap swimming	9
	E. Indoor pickleball courts	2
F.	Gym space for basketball, volleyball, etc.	10
	G. Indoor running or walking track	13
	H. None/No Answer	8
(Bo		

14. The Park District of Oak Park is considering the construction of a community recreation center featuring gymnasium space, a fitness center, an indoor walking/jogging track, and an indoor pool which includes a water play area, lanes for lap swimming, and a warm water therapy pool.

In general, would you say that this type of facility represents:

A significant need in the community	41%
Somewhat of a need	39%
Not much of a need	12%
Not at all a need	8%

15. While this facility would provide recreational opportunities for all Oak Park residents, it will also provide middle- and high-school students with free open gym and activities in a safe place after school. Knowing this, would you say that this type of facility represents:

A significant need in the community	54%
Somewhat of a need	28%
Not much of a need	11%
Not at all a need	7%
/Rase n=612)	





16. To pay for the construction of a new community recreation center, the Park District will seek grants and private donations as part of a fund-raising campaign (instead of seeking a property tax increase). How much do you support or oppose building a community recreation center as described earlier?

Strongly support	41%
Support	44%
Oppose	10%
Strongly oppose	5%

17. Why do you (oppose/support) this proposed recreation center? Please be as specific as possible.

Results for open-ended questions will be included in the final report.

18. How likely is it that you/your household would donate to this fund-raising campaign?

Very likely	21%
Somewhat likely	40%
Not very likely	19%
Not at all likely	20%

(Base n=614)

19A. Which of these amenifies or features do you consider to be priorities for a new community recreation center (<u>regardless of your support or opposition</u>)? Select all that apply.

Gymnasium	33%
Fitness Center	57%
Indoor pool	51%
Indoor walking/jogging track	44%

19B. What pool features are most important? Select all that apply.

Lap lanes	63%
Open play area	65%
Warm water therapy pool	31%

20. Please indicate if you or any household member (or visiting guest) has participated in any of the following Park District of Oak Park programs or events below in the past 12 months.

<u>PROGRAMS</u>	
Youth sports programs	22%
Summer camp	16%
Gymnastics programs	15%
Youth cultural arts, music, dance programs	13%
Vellness programs (group exercise, yoga, tai chi, etc.)	12%
Adult cultural arts and dance programs	11%
lce programs (hockey, figure skating)	8%
Adult sports programs	8%
Early childhood programs	8%
Adult special interest programs (cooking, gardening)	6%
Youth special Interest programs (cooking, STEM)	6%
Active Adult programs (ages 55+)	5%
Afterschool Clubhouse program	3%
Other programs	2%
<u>EVENTS</u>	
Summer concerts	40%
Day In Our Village Summer Carnival	32%
Movies in the Park	24%
Fall Fest	21%
Frank Lloyd Wright Races	16%
Winter Fest	8%
Egg Hunt	8%
KidsFest	7%
Fright at Night	3%
Other events	4%
Did not participate in any programs/events	25%

21. How would you rate your overall satisfaction with the PODP programs/ events you participated in?

A. Programs overall	
Extremely satisfied (9-10)	53%
Very satisfied (8)	29%
Somewhat satisfied (6-7)	13%
Neither satisfied nor dissatisfied (5)	3%
Dissatisfied (0-4)	2%
Mean (average)	8.4
(Base n=343)	
B. Events overall	
Extremely satisfied (9-10)	53%
Very satisfied (8)	29%
Somewhat satisfied (6-7)	14%
Neither satisfied nor dissatisfied (5)	3%
Dissatisfied (0-4)	1%
	8.5





22. If you are dissatisfied with any program(s) or event(s), indicate which one(s) and why.

Results for open-ended questions will be included in the final report.

23. Are there any specific program(s) or event(s) that you'd like the Park District of Oak Park to offer? If so, list them below.

Results for open-ended questions will be included in the final report.

24. About 4.6% of your property taxes goes to the Park District of Oak Park. Thinking about the programs, parks, facilities, and services that the Park District provides, please rate the overall <u>value</u> that it represents given its share of property taxes.

Excellent value (9-10)	51%
Great value (8)	19%
Good value (6-7)	16%
Average (5)	8%
Poor value (0-4)	6%
Mean (average)	8.0

(Base n=613)

25. Please select the ways in which you learn about the Park District of Oak Park and its programs, parks, facilities, or services. Select all that apply.

Park District E-newsletters	21%
Park District website	37%
Call Park District customer service	4%
Park District printed program guide	69%
Park District social media (Facebook, Instagram, etc.)	16%
Park District postcards	19%
Exterior fence banners at Park District locations	36%
Local newspaper (print or online)	25%
Village of Oak Park FYI newsletter	58%
Rely on word of mouth from family, friends, or neighbors	31%
Oak Park Public Library (visit, website, or phone call)	23%
Other source	1%

(Base n=618)

26. Which is your most preferred source when learning about the Park District of Oak Park?

Park District E-newsletters	7%
Park District website	13%
Call Park District customer service	0%
Park District printed program guide	43%
Park District social media (Facebook, Instagram, etc.)	6%
Park District postcards	1%
Exterior fence banners at Park District locations	2%
Local newspaper (print or online)	3%
Village of Oak Park FYI newsletter	19%
Rely on word of mouth from family, friends, or neighbors	2%
Oak Park Public Library (visit, website, or phone call)	3%
Other source (please specify):	0%

(Base n=600)

27. Finally, any comments or suggestions on what the Park District of Oak Park can improve or do differently to serve your household better? Please be specific.

Results for open-ended questions will be included in the final report.

28. Age (In what year were you born?)

Mean (average)	50 years old
65+	19%
55-64	19%
45-54	22%
35-44	21%
18-34	20%

(Base n=617)

29. Please indicate the gender you identify with:

Male	48%
Female	51%
Prefer to self-describe	1%





30. Including yourself, how many people...

A live in your household	?
One	19%
Two	28%
Three	20%
Four or more	33%
(Base n=601)	
B are younger than age 1	88
None	61%
One	11%
Two	22%
Three or more	6%
(Base n=618)	
C are 65 or older?	
None	80%
One	11%
Two	9%
(Base n=474)	

31. Do you own or rent your current residence?

aQityresearch

	Rent	31%
	Own	69%
(Base n=618)		

32. Is your current residence an apartment, a condominium, a townhouse, or a single-family house?

20%
11%
5%
64%

33. Which of the following identifies your ethnicity? Select all that apply.

White/Caucasian	75%
Black/African American	18%
Hispanic/Latino/Spanish	6%
Asian	4%
Other (please specify)	3%
(Base n=602)	

34. What is the preferred way for the Park District to communicate events or updates to you?

Email	60%
Postal mail	32%
Text message	7%
Phone call	1%

35. Last year, what was your total household income, before taxes?

Less than \$35,000	6%
\$35,000 to \$49,999	6%
\$50,000 to \$74,999	11%
\$75,000 to \$99,000	16%
\$100,000 to \$149,999	20%
\$150,000 to \$199,999	16%
\$200,000 or more	25%
Prefer not to answer	20%
(Base n=474)	

97

2019 PARK REPORT CARD SUMMARY

Λ	

Rank	Park	Score	+/-
1	Ridgeland Common	95	-1
2	Cheney Mansion	94	12
2	Euclid Square	94	1
2	Randolph Park	94	5
3	Field Park	93	0
3	Andersen Park	93	0
3	Lindberg Park	93	1
4	Maple Park	92	3
4	Scoville Park	92	3
5	Austin Gardens	91	1
5	Fox Park	91	-2
6	Taylor Park	90	-1
7	Mils Park	89	1
8	Barrie Park	88	-4
8	Longfellow Park	88	-3
8	Wenonah Park	88	-6
	Average Score	92	0

	1			
	1			
	-			
es rooms	ounds	Areas mai	ns Field	Pakinglots
Bath, bia	YEL SILLINE	, ing four	athletic	Parkins
		Drink	7	
	as Bathrooms Pla	es Bathrooms playerounds sitting	Bathrooms PlayBrounds Sitting Areas Drinking Fountain	Bathrooms playbounds sitting Areas Drinking Fountains Athletic Field

Not Scored	
Carroll Park	N/A
Stevenson Park	N/A
Rehm Park	N/A

Oak Park Planning Guidelines for Public Recreational Facilities

			Data Us op Stan					Curren	t Result	ts	
Population of Oak Park 2004 52524 2013 52104	Total in Oak Park	Total in Oak Park (per 1000 in Population)	Average in Benchmarked Communities (per 1000 in Population)	Priority in Oak Park Citizen Survey (out of 29)	Oak Park Citizen Priorities Compared to National Average	Board Approved Oak Park Standards per 1000 in Population	Total in Oak Park	Total Needed to Meet Oak Park Standards (Based on Current Population)	Deficit/Surplus	Change in Past 10 Years	Future Additions/Subtractions Included in CIP
Total Park & Facility Area (in acres)	92.52	1.587	7.268	-	-	2.000	95.15	104.21	-9.06	3%	\$200,000/year set aside to purchase property that may become available in the future
Parks (in acres)											
Neighborhood parks ¹	31.93	0.608	2.464	2	-2%	0.750	33.94	39.08	-5.14	6%	
Community parks	57.25	1.090	2.335	-	-	1.200	57.25	62.52	-5.27	0%	
Outdoor Active Facilities											
Swimming pools	2	0.038	0.031	3	+11%	0.038	2	1.98	0.02	0%	
Tennis courts	26		0.338	14	+3%	0.381	23	19.85	3.15	-12%	1 court to be removed from Rehm Park in 2018
Basketball courts (half courts) ²	9	0.171	0.224	20	equal	0.228	7	11.88	-4.88	-22%	
Skateboard areas	0	0.000	0.015	24	-1%	0.019	1	0.99	0.01	100%	
Ice skating and hockey (seasonal)	3	0.057	0.066	25	-2%	0.057	3	2.97	0.03	0%	
Inline hockey/floor hockey rink	0.50	0.000	0.004	29	-2%	0.010	0.50	0.49	0.01 -4.00	0% 0%	
Fitness trails (in miles) Cross country ski trails (in miles)	0.00	0.000	0.049 0.148	-	-	0.076	0.00	4.00 2.00	-2.00	0%	"Health walk" components to be added at Lindberg Park in 2015
On-Street Bikeways/Bikelanes³ (in miles)	0.00	0.000	0.148	-	-	0.038	4.50	3.60	0.90	100%	
, , ,	0.00	0.000	0.001	<u> </u>		0.007	1.00	0.00			
Outdoor Sports Fields			1								
Softball/Youth baseball diamonds 1	21	0.400	0.401	13	equal .	0.381	19	19.85	-0.85 -1.96	-10% 0%	
Baseball diamonds (90 ft.) Multi-purpose/Youth soccer fields	2	0.038	0.047	13	equal	0.076	2	3.96	-0.24	5%	
Soccer fields (regulation)	22	0.419	0.183 0.120	15 15	equal equal	0.446	23	23.24 4.95	-0.24	292%	
Soccer fields (regulation)	'	0.030	0.120	13	equai	0.093	-	4.93	0.02	20270	
Outdoor Passive Facilities											
Playgrounds ¹	25		0.465	4	-2%	0.457	25	23.81	1.19	0%	
Spray pads	2	0.038	0.015	3	+11%	0.038	4	1.98	2.02	100%	
Off-leash dog parks	0	0.000	0.011	8	+5%	0.038	5.00	1.98	0.02 -0.45	100% 7%	
Garden/natural areas (in acres) Picnic shelters/areas	5.42 5	0.103 0.095	0.001 0.237	9 19	+5% -15%	0.120	5.80	6.25 8.91	-0.43	60%	Additional shelters to be built in Lindberg Park in 2014 and Maple Park in 2016
Walking/biking paths (in miles)	1.23	0.093	0.237	19	-10%	0.171	6.09	13.96	-7.87	395%	Additional paths will be added in Lindberg and Carroll Parks in 2014, Stevenson
											Park in 2015, and Maple Park in 2016
Indoor Active Facilities									4.40	70/	
Multipurpose rooms ² Gymnasiums ²	15		0.037	16	-4%	0.286	16	14.90	1.10 -0.80	7% -7%	An additional room will be added at Ridgeland Common in 2014
Exercise and fitness rooms	3.40	0.076	0.029	18 6	-2% equal	0.076	3.16	3.96 2.97	-1.97	-7 %	
Ice skating and hockey	1	0.000	0.022	11	+5%	0.037	<u></u>	1.98	-0.98	0%	Ice rink size will be expanded at Ridgeland Common in 2014
Swimming pools/waterparks ²	0		0.004	10	-1%	0.038	0.10	1.98	-1.88	100%	100 milk size will be expanded at Megeland common in 2014
Soccer fields (seasonal)	1	0.000	0.004	26	-3%	0.019	1	0.99	0.08	7%	
Gymnastics center (in sq ft)	7600	144.7	0.015	27	-	289.4	18670		3591.6	146%	
Indoor Passive Facilities											
Historic homes	2	0.038	0.015	12	+2%	0.038	2	1.98	0.02	0%	
Nature/Environmental centers	1	0.019	0.004	7	-	0.019	1	0.99	0.01	0%	Environmental Center to be built in Austin Gardens in 2015
Fine arts facilities	1	0.000	0.004	17	-2%	0.019	1	0.99	0.01	0%	
Facilities for seniors	0	0.000	0.005	21	-4%	0.038	0	1.98	-1.98 -0.98	0% 100%	
Facilities for teens	0	0.000	0.004	22	-1%	0.038	1	1.98	-0.98	100%	
NOTES:											

NOTES:

¹ Because they are generally open to the public and available for use by the Park District and its affiliates, District 97 fields and playgrounds are included in this count.

² Because access to non-Park District owned facilities is sometimes limited, they are only included in counts when specifically available to the Park District/public unless otherwise noted. Each of these count is based on average annual availability (with any numbers less than "1" meaning partial availability to the Park District).

³ Managed by the Village of Oak Park

Park District of Oak Park Facilities & Equipment Replacement Schedule

	Date	Life	Expected	2020	2021	2022	2023	2024	2025
Fleet									
Bobcat 2300 Utility Vehicle (#707)	2008	12	2022		\$25,000				
Dodge Caravan Minivan (#217)	2011	10	2021			\$35,000			
Dodge Dakota PU (#213)	2008	8	2022				\$35,000		
Dodge Sprinter Van (#121)	2005	15	2024					\$45,000	
Ford E350S (#272)	2009	10	2025						\$30,000
Ford F450 1T Dump (#218)	2011	12	2025						
Ford F550 Lift Truck (#216)	2011	15	2026						
Ford Ranger PU (#205)	2007	8	2022			\$30,000			
Isuzu Packer Truck (#199)	2014	15	2029						
John Deere 2155 Tractor (#421)	1992	25	Not to be Replaced						
John Deere 5210 Tractor (#711)	2011	25	2036						
John Deere 540 Tractor/Loader (#706)	1997	25	2022			\$65,000			
Smithco Ballfield Groomer (#966)	2007	8	2023				\$12,000		
Texas Bragg Water Cart	2005	20	2025						\$15,000
Zamboni Ice Surfacer - 500 (#131)	2014	20	2034						
Zamboni Ice Surfacer - 540 (#237)	2005	25	2030						
Ford F250 (#211)	2016	15	2031						
Ford E350 (#203)	2012	15	2027						
Ford F150 (#200)	2017	15	2032						
Ford Ranger (#209) PU	2011	12	2023				\$30,000		
Ford Ranger (#210) PU	2011	12	2023					\$30,000	
Ford F250 PU (#214) PU	2008	12	2021		\$30,000				
Nissan Frontier (212)	2015	15	2030						
Ford F350 1T Dump (#504)	1998	12	Not to be Replaced						
Bobcat S130 Skidsteer	2011	10	2027						
Vermeer 1250 Chipper	1991	25	2030						
Ford F250 (#335) PU	2013	8	2025						\$30,000
John Deere Z925M Z-Turn Lawn Mower	2018	5	2023				\$15,000		
Toro 7200 Mower	2020	5	2025						\$20,000
Conservatory Pickup	2016	15	2031						
Isuzu Packer Truck (#199)	2014	15	2029						
Toro 4300-D Groundsmaster Mower	2010	12	2022						
Gator Conservatory	2019	12	2031						
Golf Cart	2014	15	2029						
Kubota	2015	12	2027						
Tool Cat									
422					1				
		Totals		\$0	\$55,000	\$130,000	\$92,000	\$75,000	\$95,000



MEMO

To: Kassie Porreca, Chair, Administration and Finance Committee

Board of Park Commissioners

From: Jan Arnold, Executive Director

Date: July 2, 2020

Re: Interventionist Contract Agreement 2020-2022



Statement

The Park District has an established strong working relationship with the Township and has participated in an Intergovernmental Agreement between Oak Park Township Youth Services (OPTYS) and other participating local governments in Oak Park and River Forest for numerous consecutive years. The Park District of Oak Park (PDOP) has contributed to this joint endeavor annually by providing needed funds to support the employment of Youth Interventionists and related programs. OPTYS engages in a variety of activities and services directly impacting youth and their families, all of which are in line with the Park District's mission.

Discussion

OPTYS supports programs and services that work for the prevention of juvenile delinquency and which address youth who are at risk of becoming involved or are already engaged in inappropriate and/or illegal activities. OPTYS also advocates for programs and services which enhance the social and emotional development of youth and their families.

Attached is a copy of the updated Intergovernmental Agreement for your review. The Youth Interventionist Agreement has provided benefits to the Park District in numerous ways. Some examples include, support of staff training on working with youth; consultation with trouble shooting park use concerns or handling critical incidents; presentations to staff, elected officials and the public on youth-at-risk issues; and routine visits and communications with Park District staff in and out of the field.

In the past, the Park District has supported this Agreement by contributing 5% of the total Agreement budget, which shall not exceed \$12,500 for 2018/2019 and \$12,750 for 2019/2020. This agreement does not include the Villages of Oak Park and River Forest as they opted to not participant. The PDOP is being asked to contribute \$13,000 in 2020/2021 and \$13,260 in 2021/2022. These funds will allow for the continued support described above along with the collaborative effort to reduce youth involvement with drugs and violence in the community.

Recommendation

Staff recommends that the Park Board approve the Intergovernmental Agreement with Oak Park Township Youth Services for Youth Interventionists/Coordinators for two years commencing on July 1, 2020, and extending through June 30, 2022.

Attachment: Youth Interventionist Agreement 2020-2022

AN INTERGOVERNMENTAL AGREEMENT FOR THE YOUTH INTERVENTIONIST PROGRAM, 2020 - 2022

This agreement is between OAK PARK TOWNSHIP and the enumerated participating local governments: River Forest Township, School District 90, School District 97, School District 200, Park District of Oak Park, River Forest Park District, Oak Park Public Library, and River Forest Public Library, hereinafter referred to collectively as PARTICIPATING GOVERNMENT UNITS.

OAK PARK TOWNSHIP agrees as follows:

- To work with any youth who are residents of Oak Park and River Forest or attend the community schools. The interventionists will work with youth who need help with depression/anxiety, crisis and trauma, gang involvement, school refusal/attendance issues, and behavioral/aggression problems.
- To closely monitor youth, through a case management model which focuses on the individual strengths and needs of clients and their families and helps in linking them to services, managing those services, and tracking outcomes.
- To respect and maintain the confidentiality of registered Youth Interventionist clients and their families and share information about clients with partner agency staff as appropriate and only when a Release of Information has been signed by the appropriate party.
- To report program outcomes, such as reasons for discharge, demographics, referral reasons, and assessment information, in the aggregate only.
- To continue to provide intense intervention by employing support staff and two Youth Interventionists for the positions as described in Appendix I and one Youth Interventionist Supervisor.
- To act as the administrative agent of the Youth Interventionist Program, hiring, training, supervising, insuring and providing office space to the Youth Interventionist Program staff.
- To provide the necessary support, services, materials and equipment, such as, duplication, printing, postage, telephone and computers.
- To distribute monthly reports via email on the activities of Youth Interventionist staff to all board members and the chief administrators of each participating government unit.
- To work with participating government units to establish additional meaningful outcome measures based on shared client data.
- To report on program activities and outcomes at least annually, or more often as needed or requested, at the Council of Governments meetings in Oak Park and in River Forest.
- To offer services listed in Appendix II: Menu of Services to partner agencies and to work responsively with partner agencies to develop other specific services based on emerging needs.

AN INTERGOVERNMENTAL AGREEMENT FOR THE YOUTH INTERVENTIONIST PROGRAM, 2020 - 2022

- To maintain an appropriate level of liability insurance and provide certificates of insurance to partner agencies as requested.
- To bill each participating government unit on a quarterly basis at the quarter amount listed in this IGA.
- To establish agreements with partner agencies to share confidential information that will allow the Township to report on program outcomes for the Youth Intervention caseload in the aggregate.

The other participating government units agree as follows:

- To support the Youth Interventionist Program through referrals, offering space to meet with youth and families (including virtual access during e-learning school days), sharing information about youth behaviors and situations, participating in training events and planning meetings, and by providing outcome data.
- To bring policy and operational concerns and recommendations to the Youth Services Director
 or Oak Park Township Manager or Supervisor and then, as needed, to the community's Council
 of Governments for discussion and response.
- To work collaboratively and cooperatively in the common interest of helping youth develop, learn problem solving skills and to become engaged positively in the community.
- To enter into data sharing agreements, where appropriate, so that the Township may collect and analyze data in the aggregate for youth that are participating in the Youth Interventionist program.
- To support the cost of this joint endeavor in an amount listed to be billed Quarterly in four equal amounts. The total budget for the Youth Interventionist Program for the first year of this agreement is \$244,974.

AGENCY	2020-21 Amount	Qrt. Payment	2021-22 Amount
OP Elementary D97	\$30,000	\$7,500	\$30,600
Park District OP	\$13,000	\$3,250	\$13,260
OP Public Library	\$13,000	\$3,250	\$13,260
OPRF High School D200	\$34,000	\$8,500	\$34,680
River Forest Township	\$18,500	\$4,625	\$18,870
RF Elementary D90	\$8,500	\$2,125	\$8,670
RF Park District	\$4,500	\$1,125	\$4,590
RF Public Library	\$4,500	\$1,125	\$4,590
Helen Brach Grant	\$5,000	_	-
SUBTOTAL:	\$131,000	_	\$128,466
Oak Park Township:	\$113,974	-	\$121,307
TOTAL:	\$244,974	-	\$249,773

AN INTERGOVERNMENTAL AGREEMENT FOR THE YOUTH INTERVENTIONIST PROGRAM, 2020 - 2022

• To promptly reimburse Oak Park Township upon receipt of a quarterly bill in the amount shown in the table above.

It is understood by all signatories of this agreement that the supervision of all Township employees, including any addition to the Township staff as a result of this agreement, is the responsibility of Oak Park Township. To the extent permitted by law, each party shall indemnify, defend, and hold harmless the other parties, their elected officials, employees, officers, directors and agents from and against any third-party claims, demands, losses, damages, or expenses (including reasonable attorneys' fees) arising from or relating to any claim for harm, injury, or death to any person, or damage to tangible personal property arising out of or in connection with the performance of the services under this Agreement to the extent of the negligence, fault, or willful act or omission of the indemnifying party, its personnel or agents during the course of performance of the services hereunder or otherwise in connection with the performance of this Agreement.

This Intergovernmental Agreement will be in force for two years from July 1, 2020.

AN INTERGOVERNMENTAL AGREEMENT FOR THE YOUTH INTERVENTIONIST PROGRAM, 2020 - 2022

OAK PARK TOWNSHIP

Signature	Title	Date
RIVER FOREST TOW	NSHIP	
Signature	Title	Date
RIVER FOREST ELEM	MENTARY SCHOOL DISTRICT	Γ 90
Signature	Title	Date
OAK PARK ELEMEN	ΓARY SCHOOL DISTRICT 97	
Signature	Title	Date
OAK PARK-RIVER FO	DREST HIGH SCHOOL DISTR	ICT 200
Signature	Title	Date
PARK DISTRICT OF O	OAK PARK	
Signature	Title	Date
RIVER FOREST PARE	K DISTRICT	
Signature	Title	 Date

AN INTERGOVERNMENTAL AGREEMENT FOR THE YOUTH INTERVENTIONIST PROGRAM, 2020 - 2022

OAK PARK PUBLIC	LIBRARY	
Signature	Title	Date
RIVER FOREST PUB	LIC LIBRARY	
Signature	 Title	 Date

APPENDIX I Interventionist Job Description

CLASS. TITLE: Youth Interventionist FLSA: Non-Exempt DEPARTMENT: Youth Services DATE: 09/2019

DIVISION: Town

REPORTS TO: Youth Interventionist Supervisor

Job Summary: The Youth Interventionist builds collaborations between systems and agencies to prevent, intervene, and combat negative youth behavior in Oak Park and River Forest Communities. The interventionist assists youth and families, and implement programming geared toward youth in the Oak Park and River Forest Communities. This is an ideal position for recent grads!

Job Functions:

- Ability to show knowledge or ability to gain knowledge in the following areas: Gangs, school attendance/refusal issues, anxiety and depression, substance abuse, trauma, aggression, and behavioral problems.
- Carries a caseload of 20 individuals for counseling and interventions. Performs crisis intervention, making social diagnostic assessments, and assists in developing a comprehensive treatment plan for clients.
- Run groups during school year that focus on current events, trends, and needs.
- Collaborates closely with families, school personnel, mental health professionals, and other agencies
 associated with client. See clients in the office, their homes, school, and other areas outside of the
 office. Transport youth, if necessary.
- Help provide wraparound services by encourage and referring youth, families, parents/ guardians to other community services and activities.
- Knowledge of the DSM 5 and ability to diagnosis is a plus.
- Able to maintain and complete documentation related to job duties in a timely manner. Must have good time management skills.
- Initiate and maintain in contact (via phone, email, or in person) with youth, parents/ guardians, families, mentors, therapist, police, and other community agencies involved in youth's case.
- Maintain relationships and partnerships with current agencies and organizations that serve youth in the Oak Park and River Forest Communities
- In the summer, carry a small park caseload (around 7) to visit weekly looking for gang graffiti, drug paraphernalia, litter, and other suspicious acts to help keep parks safe.
- Assists agencies in developing long term community based strategic plans to help with village wide prevention efforts regarding youth; including implementing goals/strategies.
- Keeps Supervisor informed regarding community issues and sensitive topics.
- Participate in weekly supervision with Interventionist Supervisor and participate in weekly Youth Services Team Meetings.
- Performs other duties as assigned.
- Supervision for LPCs and MSWs available.

Job Type: Full Time

Minimal Qualifications:

- Master's in counseling, psychology, social worker.
- Working with youth and families (preferred).

Education:

APPENDIX I Interventionist Job Description

Master's (Required)

Knowledge, Skills, and Abilities

Knowledge of:

- Social Work, counseling, psychology
- Criminal Justice and approaches used by law enforcement in local, state, and federal environments; juvenile law and court systems
- Ethical standards and codes of conduct in dealing with clients and public
- Crisis Intervention Techniques
- Conflict Resolution

Skill In:

- Time management and prioritizing work
- Verbal and written communication and organization
- Facilitation and group leadership
- Mediation and collaboration building

Ability To:

- Maintain relationships with community organizations and administrators
- Facilitate presentations and trainings for youth, parents, community associations, and other public groups.
- Remain calm in stressful and crisis situations

Physical Abilities:

- Sit, keyboard, read, write, add, hear and speak for extended periods
- Drive automobile to meet with clients in their homes or other locations, and meetings with other agencies, committees and councils, etc.
- Lift up to 10 pounds on occasion.

APPENDIX II Menu of Services

Youth Interventionist Program – Services November 2019

The Township's Interventionist Program staff are Masters Level Social Workers and Counselors, all with backgrounds in working with youth on a variety of issues. The Youth Interventionist Program is constantly conducting needs assessments to address youth issues within the communities. Through the Youth Interventionist Program, they provide the following services to individuals, families, agencies, and community organizations in Oak Park and River Forest.

TRAINING-in person or virtual

- ♦ Anti-bullying training
- Prevention, identification, and response to issues of gangs, drugs, and violence
- ♦ Other training programs tailored to different entities' needs: examples include, but are not limited to, Restorative Justice and Practices, community issues (Street Safe Workshop)

CONSULTING

- ♦ Consult with private therapists, agencies (public and private, profit and non-profit), parents, schools, law enforcement, courts, probation officers, the States Attorney's office and city, state and federal agencies on issues of youth, including gangs, crisis and trauma, school refusal/attendance, behavior and aggression, anxiety, depression and other mental health topics.
- ♦ Community and neighborhood problem solving, education, and training, including virtual training.
- Work with partner agencies to help address staffing patterns, incident response, facility security, and safety procedures and protocols

INFORMATION/INTELLIGENCE

- Work with various bodies to "connect-the-dots" to identify patterns of behaviors and incidents regarding youth
- ♦ Assist in locating runaways
- Assist in identifying and locating individuals representing a threat to youth

DIRECT INTERVENTION-in person or via tele-health models

- ♦ Individual/family crisis intervention
 - o hospitalization assessment
 - o suicide assessment
 - o trauma and grief counseling
- Incident-related crisis intervention (for example; school violence, suicide, etc.)
- On-site intervention or "tele-health" services at partner facilities in conjunction with partner staff
- Group work with grade, middle and high school students after needs are identified with community partners
- Interventionist work specifically with youth who have gang or trauma/crisis
- ♦ Individual counseling with youth regarding issues with gang involvement, trauma/crisis, behavior/aggression, school refusal/attendance, and anxiety and depression
- Casework-including referrals, family assessments, and connecting youth and families with partner agencies and organizations based on needs.



Memo

To: Board of Park Commissioners

From: Greg Stopka, Manager of Strategy & Innovation

Cc: Jan Arnold, Executive Director

Date: July 9, 2020

Re: 2020 Summer Performance Measure Report



Statement

A well-defined system of performance measures can be a powerful means for setting organizational priorities and can assist with tracking progress towards improving them. Beyond monitoring completion of goals, these measures can also allow an organization to see the impact of any special initiatives and their return on investment for the organization and the community.

Discussion

For the 6th year, the Park District has been measuring a set of organizational performance measures. Results are reviewed frequently by staff, including at quarterly performance measurement meetings. Discussion will include overall registrations, summer registrations, passes sold, and individual residents served. Data will include year-to-date data compared over previous years at that time.

Recommendation

Greg Stopka, Manager of Strategy & Innovation, will attend the July 16, Board Meeting to present an update regarding the status of 2020 performance measures.

RESOLUTION # 2020-07-01

Designation of July 17 as Park and Recreation Professionals Day

WHEREAS, the Park District of Oak Park Board of Park Commissioners recognizes that the parks and recreation field is a diverse and comprehensive system that improves personal, social, environmental and economic health; and

WHEREAS, the Board of Park Commissioners recognizes the importance and benefits of park and recreation services that enrich the lives of its citizens, and help make this community a desirable place to live, work and visit; and

WHEREAS, the Board of Park Commissioners supports the skilled work of park and recreation professionals to strengthen community cohesion and resiliency, connect people with nature and each other, and provide and promote opportunities for healthful living, social equity and environmental sustainability; and

WHEREAS, the Board of Park Commissioners values the essential services that park and recreation professionals and volunteers perform to provide recreational and developmental enrichment for our children, youth, adults and older adults; and to ensure our parks and recreational spaces are clean, safe, inclusive, welcoming and ready to use.

NOW, THEREFORE, BE IT RESOLVED the Board of Park Commissioners does hereby proclaim July 17, 2020, as "Park and Recreation Professionals Day" in Oak Park, IL.

ADOPTED this 16th day of July 2020	
Passed and Approved this day of,	2020, pursuant to a roll call vote as follows:
VOTES AYES: NAYS: ABSENT:	
	Approved:
	President
ATTEST:	
Secretary	-